2021 D-41

District of Columbia (DC) Fiduciary Income Tax Forms and Instructions

The following forms are provided in this booklet:

- D-41 Fiduciary income tax return
- D-41P Payment voucher
- FR-127F Extension of time to file a fiduciary tax return
- D-41ES Estimated payment voucher for fiduciary tax return
- D-8609 District of Columbia Low-Income Housing Tax Credit Allocation and Certification
- D-8609A District of Columbia Low-Income Housing Tax Credit Allotment
- D-8609DS District of Columbia Low-Income Housing Tax Credit Distribution Schedule



You may use <u>MyTax.DC.gov</u> to file and pay online for Forms D-41ES (Estimated tax) and FR-127F (Extension of Time to File).

What's New:

- **Filing Deadline** For Tax Year 2021 the filing deadline will be April 18, 2022. The filing dead line for fiscal year filers is the 15th day of the 4th month following the close of your fiscal year.
- **District of Columbia Low-Income Housing Tax Credits** are now available to entities/taxpayers investing in DC Qualified Low-Income Housing Developments. See instructions, page 5.
- Exclusion of Certain Grants From District Gross Income The District has enacted legislation amending D.C. Code § 47-1803.02 to exclude certain grants made by the District from District gross income. See instructions page 4, "Special Filing Circumstances" for guidance on how to report and exclude the amount of these grants from District gross income on your District fiduciary tax return for tax year 2021.

Reminder:

• **District of Columbia Opportunity Zone Tax Benefits** are now available to entities/taxpayers investing in a DC Qualified Opportunity Fund. See instructions, page 5.



Contents

Need assistance?

Who must file the Form D-41? 1 Which other DC tax forms may fiduciaries need to file? 1 What income must grantors and beneficiaries report on their DC tax returns? 1 What period should the Form D-41 cover? 2 Filing your return 2 Refund Options 2 Penalties and interest 4 Federal Employer Identification Number 6 Explanation of terms 8 Specific line instructions 8 Calculation C Chart 9 D-41 Fiduciary Income Tax Return D-41P Payment Voucher for Fiduciary Income Tax 23 FR-127F Extension of Time to File a Fiduciary Income Tax Return 25 D-41ES Estimated Payment for Fiduciary Income Tax 27 D-8609 - District of Columbia Low-Income Housing Tax Credit Allocation and Certification 31

Note: At the time this tax package was printed, line references to federal tax forms were correct.

D-8609DS - District of Columbia Low-Income Housing Tax Credit Distribution Schedule 37

D-8609A - District of Columbia Low-Income Housing Tax Credit Allotment 35

Back cover

Instructions for D-41

Who must file the Form D-41?

You must file a 2021 DC Fiduciary Income tax return if you are the fiduciary of a DC estate or trust and:

- The gross income for the estate is \$1 or more for the taxable year.
- The gross income for the trust is \$100 or more for the taxable year.

Do not file a D-41 if you were appointed by a judge to receive a trust or estate and represent only a part of the property of an individual.

Which other DC tax forms may fiduciaries need to file?

D-40 (Individual Income Tax Return) for a living person

In addition to the Form D-41, a fiduciary who is responsible for the income of a DC resident, such as a minor or someone else unable to administer his or her own assets, must file an individual income tax return for that person if that person meets the income limits.

D-40 for a deceased person

A fiduciary must file a D-40 for the tax year in which the person died unless a spouse/registered domestic partner has filed a joint return for the tax year.

D-41ES Estimated Payments for Fiduciary Income Tax

If you wish to make estimated fiduciary income tax payments, use the D-41ES forms included in this booklet. Send the D-41ES to:

Office of Tax and Revenue PO Box 96150 Washington, DC 20090-6150

D-41P Payment Voucher

If you are sending a payment to the Office of Tax and Revenue (OTR), please staple the payment to the D-41P. Use the D-41P forms in this booklet. Send the D-41P to:

Office of Tax and Revenue PO Box 96153 Washington, DC 20090-6153

FR-127F Extension of Time to File Fiduciary Income Tax Return

An extension of time to file of six months may be granted if a valid extension of time to file is requested. In order to be valid, an FR-127F Extension of Time to File Fiduciary form is due by April 18, 2022 for a calendar year filer.

Penalty and interest charges are imposed on any tax found owing and not paid on time with the extension request. An extension of time to file does not extend the due date for paying any tax you may owe. Before you file for an extension, estimate the tax owed and pay it in full with the FR-127F by the due date of the D-41 return. FR-127F forms are in this booklet. Send FR-127F to:

Office of Tax and Revenue PO Box 96161 Washington, DC 20090-6161

D-30 Unincorporated Business Franchise Tax Return

A D-30 must be filed by a trust located outside of DC which has gross income in excess of \$12,000 from DC rental property and/or from a taxable DC trade or business.

D-76 (D-76EZ) DC Estate Tax Return

WHEN IT MUST BE FILED: A District of Columbia (DC) Estate Tax Return (Form D-76 or Form D-76EZ) must be filed for a decedent's gross estate as follows even if a federal Estate Tax Return (IRS Form 706) is not required to be filed.

Date of Death Gross Estate Amount

January 1, 2002 - December 31, 2016 \$1,000,000 or more January 1, 2017 - December 31, 2017 \$2,000,000 or more January 1, 2018 - December 31, 2018 \$5,600,000 or more January 1, 2019 - December 31, 2019 \$5,681,000 or more January 1, 2020 - December 31, 2020 \$5,762,400 or more January 1, 2021 - December 31, 2021 \$4,000,000 or more January 1, 2022 - December 31, 2022 \$4,254,800 or more

Federal Forms 1099 for payees with DC addresses

Fiduciaries representing estates or trusts must file copies of Forms 1099 for payees with DC addresses, if such payments are not covered by DC withholding tax statements. This includes estates or trusts that:

- Are engaged in business and making payments to another person for rent, salaries, wages, premiums, annuities, compensation, or other profits; and
- Have earned income of \$600 or more in the taxable year.

The DC web portal allows bulk or data entry once registered to access the web portal.

Federal Forms 8996, 8997, 8949, 4797, Federal Schedules K-1, and Federal Schedule D if the trust or estate has deferred capital gains invested in a DC Opportunity Fund

Fiduciaries representing estates or trusts that have deferred capital gains as a result of investing in a DC Qualified Opportunity Fund must also submit a DC QOF approval letter issued by the Office of the Deputy Mayor for Planning and Economic Development (DMPED) with their tax return. See section on District of Columbia Opportunity Zone Tax Benefits in this booklet, page 4.

What income must grantors and beneficiaries report on their DC tax returns?

Grantors of a trust must report:

- Income distributed to the grantor;
- Income held or accumulated for future distributions;
- Income applied to the payment of premiums on insurance policies on the grantor; and
- Income received from a revocable trust when:
 - The title to any part of the trust is vested in the grantor; or
 - The power to revest in the grantor is vested. (The

grantor takes back from his/her designated beneficiaries ownership of trust funds or property for himself/ herself).

Beneficiaries who are DC residents must report income paid or payable from a resident or non-resident trust.

What period should the Form D-41 cover?

Your filing period may be a calendar year or a fiscal year. If you file a federal Form 1041, the income you report on the D-41 must be based on the same calendar or fiscal year as your Form 1041. A fiduciary may not change from reporting on a calendar year basis to a fiscal year basis or vice versa without written permission from the OTR. To request a period change, write to:

Office of Tax and Revenue, Audit Division PO Box 556 Washington, DC 20024-0556

When are your taxes due?

April 18, 2022, is the due date for filing your return and paying any taxes due if you are a calendar filer. Fiscal year filers must file by the 15th day of the fourth month after the end of the fiscal year. If the due date falls on a Saturday, Sunday, or legal holiday, the return is due the next business day.

Filing your return

This booklet has all the forms and instructions you will need. You are responsible for filing and paying taxes on time whether or not you receive the printed forms.

By Modernized e-File (MeF)

e-File offers most DC fiduciary income taxpayers a full federal/state electronic filing program. There are three ways in which taxpayers can file their federal and District returns together electronically:

- 1. Through an authorized software provider listed on the Internal Revenue Service (IRS) or DC website;
- 2. Through a tax practitioner who is an authorized e-File provider; or
- 3. Through a commercial online filing service. This allows taxpayers to transmit their DC and federal returns from their PC for a fee.

Substitute forms

You may file your DC tax return using a computer-prepared or computer-generated substitute form, provided the form is approved in advance by the Office of Tax and Revenue (OTR). The fact that a software package is available for retail purchase does not mean that the substitute form has been approved for use. Call or check with the software developer to determine if its form is approved by DC OTR.

By mail

If mailing a return, send it to:

Office of Tax and Revenue PO Box 96153 Washington, DC 20090-6153 Do not include more than one return per envelope.

Assembling your D-41

- Do not staple or otherwise damage the Bar Code located in the upper right hand corner of the form or schedule being attached;
- Do not cross out the tax year on the 2021 return. If you are not filing a 2021 fiduciary income tax return, do not use this booklet. Request a booklet for the specific year you are filing by calling our Forms Center at (202) 727-4829, or visit our Customer Service Administration at 1101 4th Street, SW, Washington, DC 20024. You may also visit our website at MyTax.DC.gov for prior year(s) fiduciary income tax booklets/returns;
- **Do not** staple check, money order or D-41P to the D-41:
- Do staple check or money order to the D-41P, Payment Voucher;
- Do staple Forms W-2 and applicable 1099 to the front of your D-41 return;
- Do staple any of the other required documents listed on this page above behind the return;
- Do send in an original, signed DC return with attachments, if applicable, not a copy. Please fold your return only once.

Refund Options

There will be two refund options offered for fiduciary income tax returns. All fiduciary income tax returns require that one of two refund options be selected.

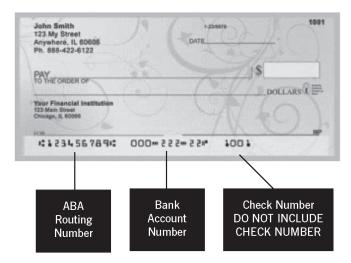
1. Direct deposit of refund

Direct Deposit Facts:

- It's simple. You don't have to go to the bank to cash your check.
- 2. It's safe. No more lost, stolen or misplaced checks.
- 3. It's fast. Your money will be available the morning of the payment.

If you want your refund deposited directly in your bank account, complete the Direct Deposit Information above the signature line on the D-41. If the routing or account number begins with zeros, include the zeros.

Fill in the bank routing and account number information. You can obtain this information from the lower left portion of your check (see example below).



NOTE: Refer to your own check or financial institution for your numbers. The routing and account numbers may be in different places on your check.

Your routing number is the left-most number located on your check, identified as the American Banking Association (ABA) routing number. The ABA number identifies your bank uniquely within the direct deposit system. It must be:

- Nine (9) digits in length, including zeros;
- A current valid bank routing number.

Your account number:

- Is usually just to the right of your ABA routing number including zeros;
- Can be up to 18 digits long; and
- · Can be both letters and numbers.

You may want to verify your account and routing numbers with your financial institution before filling in the information.

Fill in the oval to show the type of bank account. If you want the refund to go to a savings account instead of your checking account, you may need to contact your financial institution for the account and routing number information.

Check the ABA routing number and account number carefully. If your bank account information is incorrect or missing digits, the money can be deposited in someone else's account. Please double check your routing and account number. OTR is not liable for any ABA routing and account numbers reported on the return in error.

If you do not select the checking or savings oval, we will assume the refund will be deposited in your checking account. If the funds are returned to OTR, a paper check will be issued.

Refund direct deposit to a foreign account – International ACH Transaction (IAT)

If you request your refund to be direct deposited to an account outside of the United States, you will receive a paper check.

2. Paper Check

A paper check will be issued if the taxpayer selects this option, or direct deposit is not selected.

Payment Options

Check or money order

Include a check or money order (US dollars), payable to "DC Treasurer", with your completed return. Write the Federal Employer Identification Number (FEIN), daytime telephone number, "2021" and the type of form filed ("D-41") on your payment. Attach your payment to the Form D-41P voucher provided in this booklet. Do not attach either to your D-41 return.

Form D-41P, Payment Voucher

Use this form when sending a check or money order (US dollars). Do not staple the voucher to the D-41. Include the D-41P with your D-41.

Electronic Payment Options

By accessing MyTax.DC.gov

Refer to the Electronic Funds Transfer (EFT) Payment Guide available on the DC website at <u>MyTax.DC.gov</u> for instructions for electronic payments by ACH Credit.

Payment options are as follows:

- ACH Debit. ACH debit is used for taxpayers who have signed up for MyTax.DC.gov. There is no fee. Bank account information is stored within their online account. MyTax.DC.gov can store multiple bank accounts across multiple tax types. Taxpayers give the right to debit the money from their bank account. Ensure you allow 1-3 business days if entering change of banking information.
- ACH Credit. ACH credit is for business taxpayers only.
 There is no fee charged by the OTR, but the taxpayer's bank may charge a fee. The taxpayer directly credits OTR's bank account. A taxpayer does not need to be registered to use this payment type, and does not need access to the website. Note: When making ACH credit payments through your bank, please use the correct tax type code (00150) and tax period ending date (YYMMDD).

Note: International ACH Transaction (IAT). Your payment cannot be drawn on a foreign account. You must pay by money order (US dollars) or credit card instead. You will also have the option of direct debit if you choose to file using MeF.

Dishonored Payments

Make sure your check or electronic payment will clear. You will be charged a \$65 fee if your check or electronic payment is not honored by your financial institution and returned to OTR.

Penalties and Interest

OTR will charge:

- A penalty of 5% per month if you fail to file a return or pay any tax due on time. It is computed on the unpaid tax for each month, or fraction of a month, that the return is not filed or the tax is not paid. It may not exceed an additional amount equal to 25% of the tax due;
- A 20% penalty on the portion of an underpayment of taxes if attributable to negligence. Negligence is a failure to make a reasonable attempt to comply with the law or to exercise ordinary and reasonable care in preparing tax returns without the intent to defraud. One indication of negligence is failure to keep adequate books and records:
- Interest of 10% per year, compounded daily, on a late payment;
- A one-time fee to cover internal collection efforts on any unpaid balance. The collection fee assessed is 10% of the tax balance due after 90 days. Payments received by the OTR on accounts subject to the fee are first applied to the fee, then to the penalty, interest and tax owed;
- A civil fraud penalty of 75% of the underpayment which is attributable to fraud (see DC Code §47-4212).

Criminal Penalties

You will be penalized under the criminal provisions of the DC Code, Title 47, if you are required to file a return or report, or to perform any act, and you:

- Fail to file the return or report timely. If convicted, you
 will be fined not more than \$1,000 or imprisoned for
 not more than 180 days, or both, for each failure or
 neglect;
- Willfully fail to file the return or report timely. If convicted, you will be fined not more than \$1,000 or imprisoned for not more than 180 days, or both;
- Willfully attempt to evade or defeat a tax; willfully fail to collect, account for, or pay a tax; willfully make fraudulent or false statements; or fail to provide information. See DC Official Code §47-4101 through 4107.

These penalties are in addition to penalties under DC Code §22-2405 for false statements (and any other applicable penalties). Corporate officers may be held personally liable for the payment of taxes.

Enforcement Actions

The OTR may use lien, levy, seizure, collection agencies, and liability offset if the taxpayer fails to pay the District within 20 days after receiving a Notice of Tax Due and a demand for payment. Visit MyTax.DC.gov.

Special filing circumstances

Amended return

File an amended DC return if your DC tax liability for a prior open tax year (usually 3 years) has changed on the D-41 for the year you are amending. To file an amended return for the current year, complete another 2021 DC fiduciary individual income return and fill in the "amended return" oval on the form. Attach a list with explanations of the changes covered by your amended return.

If you are filing an amended return for a prior year, attach a copy of the return filed for that year. You can download forms from MyTax.DC.gov or call 202-727-4829 to request forms by mail.

If the Internal Revenue Service (IRS) adjusts your fiduciary federal tax return, you must file an amended DC return within 90 days of receiving notice of the federal adjustment. Attach a copy of the adjusted federal return.

Final return

If you are not required to continue filing a return for an entity, fill in the "final return" oval on the return. We will then cancel your filing requirement.

Exclusion of Certain Grants From District Gross Income

The District of Columbia enacted legislation amending DC Code § 47-1803.02 to exclude the following grants made by the District gross income:

- Small business loans awarded and subsequently forgiven under § 7A of the Small Business Act (15 U.S.C. § 636m);
- For tax years beginning after December 31, 2020, public health emergency response grants issued pursuant to § 5b of the District of Columbia Public Emergency Act of 1980 (D.C. Official Code § 7-2304.02);
- Public health emergency small business grants awarded pursuant to section 2316 of the Small and Certified Business Enterprise Development and Assistance Act of 2005;
- Public health emergency grants authorized pursuant to section 16(m)(1) of the Advisory Neighborhood Commissions Act of 1975, effective March 26, 1976 (D.C. Law 1-58; D.C. Official Code § 1-309.13(m)(1).

- Grants awarded by the Mayor under the COVID-19 Hotel Recovery Grant Program of 2021;
- The following grants awarded by the Office of the Deputy Mayor for Planning and Economic Development (DMPED);
 (i) Grants awarded to Check It Enterprises under
 - (ii) Small business grants awarded under § 1-328.04(1);

§ 1-328.4(h)(1)(A);

- (iii) Grants to DC Center for LQBT Community awarded under § 1-328.04(m);
- (iv) Large company grants awarded under § 1-328.04(n);
- (v) Local food access grants awarded under § 1-328.04(o);
- (vi) Guaranteed income pilot program grants awarded under § 1-328.04(p);
- (vii) Grants awarded to Community Development Financial Institutions or Minority Depository Institutions awarded under § 1-328.04(q);
- (viii) Equity growth impact grants awarded under § 1-328.04(r);
- (ix) Great Streets program grants awarded under § 1-328.04(s):
- (x)Bridge Fund recovery and special event support grants awarded under § 1-328.04(t);
- (xi) Small and medium business recovery and growth program grants awarded under § 1-328.04(q);
- (xii) Equity impact enterprise commercial property acquisition grants awarded under § 1-328.04(v).

The amount received by businesses and individuals pursuant to these grants may be subject to federal income tax and included in federal gross income. For Form D-41 Fiduciary Income Tax Return: Complete Calculation B on page 6 of the D-41 Instruction Book. Add the amount of the grant to the amount obtained for Calculation B and enter the total on Line 4(b) of Form D-41. This means the amount of Line D of Calculation B will be different from the amount entered on Line 4(b) for Form D-41. Submit the 1099G showing the amount of the grant.

District of Columbia Opportunity Zone Tax Benefits

The Tax Cuts and Jobs Act of 2017 included a provision called 'Opportunity Zones' which established certain tax benefits for federal taxpayers with capital gains who invest those gains into a Qualified Opportunity Fund (QOF). A QOF is an investment vehicle that files either a partnership or corporation federal income tax return and is organized for the purpose of investing in Qualified Opportunity Zone property. Pursuant to the "Aligning Opportunity Zone Tax Benefits with DC Community Priorities Emergency Act of 2020", the District of Columbia has also acted to establish certain tax benefits for DC taxpayers with capital gains who invest those gains into an approved DC QOF. The District of Columbia Opportunity Zone Tax Benefits available to a DC taxpayer, if the taxpayer meets certain criteria, are: (1) a deferral of a capital gains tax payment for investing in a QOF; (2) a reduction of capital gains tax liability through a 10% step-up in basis, if invested in a QOF for 5 years prior to December 31, 2026, and an additional 5% step-up in basis, if invested in a QOF for 7 years prior to December 31, 2026; and (3) an abatement of capital gains tax on an investment of capital gains in a QOF for at least 10 years before December 31, 2047.

DC taxpayers seeking the capital gains tax deferral, reduction or abatement at the District level must invest in a QOF that: (1) is a QOF approved by the District of Columbia Government; and (2) has invested at least the value of the taxpayer's investment in the QOF in eligible Qualified Opportunity Zones Businesses (QOZB's) or Qualified Opportunity Zones Business Property (QOZBP) in the District of Columbia.

The District taxpayer investor will need to submit a DC QOF Approval letter issued by the Office of the Deputy Mayor for Planning and Economic Development (DMPED) with their tax returns, along with IRS Forms 8996 and 8997 for the tax year for which the taxpayer is seeking the benefits. The taxpayer must also submit other relating federal forms, if applicable, such as federal forms 8949, 4797, and federal Schedules K-1 and Schedule D, including any other information that OTR may require to administer the benefits.

See DC Code §§ 47-1801.04 (39A), (39B), (39C), (39D); and 47-1803.03(a)(20). For more information about the Qualified Opportunity Funds approval process and eligible investments, contact DMPED at DCQOF@dc.gov or (202) 727-6365. To apply for DC approved Opportunity Zone Tax Benefits, visit OZMarketplace.dc.gov.

District of Columbia Low-Income Housing Tax Credit

The federal Low-Income Housing Tax Credit (LIHTC) was established by the Tax Reform Act of 1986 and is a dollar-for-dollar tax credit for federal taxpayers who invest in the construction and rehabilitation of housing for low and moderate-income individuals and families in the United States.

Pursuant to the District of Columbia Low-Income Housing Tax Credit Clarification Amendment Act of 2020 (D.C. Law 23-149, § 7201), the District of Columbia has also acted to establish a low-income housing tax credit for qualified projects located in the District of Columbia. Effective October 1, 2021, a "qualified project" means a rental housing development in the District that receives an allocation of federal low-income housing tax credits under IRC §42(h)(1) or IRC §42(h)(4) after October 1, 2021, and receives an executed extended low-income housing commitment pursuant to IRC §42(h)(6)(B) from the District of Columbia Department of Housing and Community Development (DHCD) dated on or after October 1, 2021.

The District of Columbia low-income housing tax credit (DCLI-HTC) can be taken against income tax, franchise tax, and insurance premium tax. The credit can be claimed equally for 10 years and subtracted from the amount of District tax otherwise due for each taxable period. The credit cannot be taken against any tax that is dedicated in whole or in part to the Healthy DC and Health Care Expansion Fund established by DC Code §31-3514.02.

The credit is not refundable, but any amount of the credit that exceeds the tax due for a taxable year can be carried forward to any of the 10 remaining subsequent taxable years. The owner of a qualified project eligible for the District low-income housing tax credit must submit a copy of the eligibility statement issued by the Department of Housing and Community Development

with respect to the qualified project at the time of filing the project owner's DC tax return. If the eligibility statement is not attached, no credit will be allowed with respect to such qualified project for that year until the copy is provided to the Office of Tax and Revenue (OTR).

All or any portion of District low-income tax credits may be transferred, sold, assigned, or allocated to parties who are eligible pursuant to Chapter 48 of Title 47 of the District of Columbia Official Code. There is no limit on the total number of allocations of all or part of the total credit authorized. Collectively, all transfers, sales, assignments, and allocations are subject to the maximum credit allowable to a particular project. A tax credit earned or purchased by or transferred or assigned to, a partnership, limited liability company, S corporation, or other pass-through entity may be allocated to the partners, members, or shareholders in accordance with the provisions of any agreement among the partners, members, or shareholders and without regard to the ownership interest of the partners, members, or shareholders in the qualified project. A partner, member or shareholder to whom a credit is allocated may further allocate all or part of the allocated credit or may transfer, sell or assign the allocated credit. Collectively all transfers, sales, assignments, and allocations are subject to the maximum credit allowable to a particular qualified project.

An owner, transferee, purchaser, assignee, or taxpayer to whom a credit is allocated desiring to make a transfer, sale assignment or allocation must submit to the Chief Financial Officer (CFO) and the Commissioner of the Department of Insurance, Securities, and Banking (Commissioner) a statement that describes the amount of District low-income housing tax credit for which such transfer, sale, assignment, or allocation of District credit is eligible. The owner, transferor, seller, assignor, or taxpayer must provide to the CFO and the Commissioner appropriate information so that the low-income housing tax credit can be properly allocated.

The District low-income housing tax credit can be recaptured if the owner fails to submit a copy of the eligibility statement issued by the Department with respect to the qualified project, including other forms/schedules required by OTR at the time of filling the return, or, if under IRC § 42, a portion of any federal low-income tax credits taken on a low-income qualified project is required to be recaptured. If a recapture is required, any statement submitted to the CFO as required by Code § 47-4806(b) must include the proportion of the credit required to be captured, the identity of each transferee subject to recapture, and the amount of credit previously transferred, sold, assigned, or allocated to such transferee, purchaser, assigned, or taxpayer to whom a credit is allocated.

Except for unused credits carried forward and for credits claimed under regulations promulgated by the Department consistent with the special rule set forth in IRC § 42, a qualified District of Columbia project is not eligible for any District tax credits for more than 11 taxable years.

Claiming the Credit

To claim the DC Low-Income Housing Tax Credit on a District tax return, the owner of the project must file with the return:

- a copy of the eligibility statement from DHCD;
- properly executed form DC-LIHTC, LIHTC-A and LIHTC-S;
- DC equivalent K-1s where applicable.

Failure to attach these documents will result in disallowance of the credit. Do <u>NOT</u> submit a claim for any property for which a Federal Form 8609 has not been issued.

See DC Code § 47-4801 through § 4812. For more information about the DC low-income housing tax credit approval process and eligible investments, contact DHCD at dhcd.dc.gov or (202)442-7200.

Getting Started

To complete the paper Form D-41, in general you will need:

- A copy of your completed 2021 federal return, as applicable (Form 1041 and any additional forms or worksheets related to the return). You can copy many entries directly from federal Form 1041. Please be careful since the line numbers may differ from the District Form D-41;
- Your applicable 1099 form(s) with DC withholding tax or taxable income;
- · A pen with black ink;
- A calculator.

Not all items will apply. Fill in only those that do. If an amount is zero, make no entry, leave the line blank.

Do not enter cents. Round to the nearest dollar.

Examples:

\$10,500.50 rounds to \$10,501 \$10,500.49 rounds to \$10,500

Federal Employer Identification Number (FEIN)

Every estate or trust that is required to file a D-41 must have a Federal Employer Identification Number (FEIN).

An FEIN is a valid number issued by the Internal Revenue Service (IRS). To apply for an FEIN, get Form SS-4, Application for Employer Identification Number online at www.irs.gov. You may also get this form by calling 1-800-TAX-FORM (1-800-829-3676).

You must wait until you receive the FEIN before you file a DC return. Your return may be rejected if your FEIN is missing, incorrect or invalid. You could be subject to a balance due or disallowance of credits or exemptions, if your FEIN is missing, incorrect or invalid.

Filling out the form

To aid us in processing your return please follow these rules. Do not print outside the boxes.			
Stay inside the boxes. Use black ink and print in CAPITAL letters.	ROBERTS		
Leave a space between words and between words and numbers.	8 ELM		
Write 3s with a rounded top, not a flat top. Write 7s without a middle bar.	3737		
Fill in ovals completely.			
Do not ✓ or "x" ovals.			
Do not enter cents. Round cents to nearest dollar.	\$ 57 204 00		
Note: Your taxpayer identification is	number is used for tax purposes only.		

Personal information

Complete the personal information as instructed using CAPITAL letters and black ink. Use one block per letter, including a space between address fields. Please write clearly, as lack of clarity can delay processing of your return.

Entity type

Fill in the oval that describes the entity for which you are filing.

Trust type

Fill in the oval that describes the trust type as applicable.

Signature

The fiduciary or the person authorized to represent the organization controlling the income of the estate or trust must sign the return. If the return was prepared by a paid preparer, he or she must sign the return and provide their identification number.

Email address

Enter the email address of the person authorized to discuss your 2021 tax return with OTR. This can be the taxpayer, third party designee, or the paid preparer if you have filled in the oval authorizing the paid preparer to discuss this return with OTR.

Attachments

Attach a copy of the will or trust agreement to this return. Also, if you have not already done so, attach a statement listing the amounts of income of the estate or trust taxable to:

- The estate or trust;
- · Its beneficiaries; and
- The grantor of the trust.

If you filed these documents before, do not file them again unless they have been amended. If the documents are amended after being filed, a copy of the amendment must be filed with the return for the taxable year in which the amendment is made. A statement must also be filed explaining the effect of the change(s).

Calculation A Additions to federal total income	
a Franchise tax deduction used to calculate business income or loss The amount included on federal Form 1040 Schedule C, E or F, or Form 1040-SR Schedule C, E or F.	а
b Franchise tax deduction used to calculate income from rental real estate, royalties, partnerships, trusts etc. <i>The amount included on federal Form 1065, or on federal Form 1041.</i>	b
c Deductions for an S corporation from federal Form 1120S Includes amounts entered on Lines 8–11 and 14 of Form 1120S. NOTE: IRC Sec. 179 expenses are, for DC purposes, deductible up to \$25,000.	С
d Income distributions eligible for income averaging on your federal tax return from federal Form 4972, Lines 6 and 8 Add Lines 6 and 8, enter here.	d
e Any bonus depreciation claimed on the federal return See "NOTE" below Line C.	е
f Total additions Add Lines a—e, enter here and on D-41, Line 2b.	f
Calculation B Subtractions from federal total income	
a Taxable interest from U.S. Treasury bonds and other U.S. obligations The amount included in your federal Forms 1040 or 1040-SR. Also see your federal Form 1099INT.	a
b Taxable amount of social security and tier 1 railroad retirement income from federal Forms 1040 or 1040-SR.	b
c Income reported and taxed on a DC franchise return If the income reported on your federal Forms 1040 or 1040-SR included any income reported and taxed on a Form D-20 or D-30 (DC Franchise Tax Returns), enter it here.	С
d Total subtractions Add Lines a-c; enter here and on D-41, Line 4b.	d

Send in your original return and attachments, if applicable; please keep a copy of the filed return for your records.

Do not understate your taxes

There may be a penalty if an understatement of the tax required to be shown on the D-41 return you file exceeds the greater of:

- 10% of the tax required to be shown on the return; or
- \$2,000.

The penalty is 20% of the excess of the amount required to be shown on the return over the tax shown on the return.

Preparer Tax Identification Number (PTIN)

If you are a paid tax preparer, you are required to have an IRS PTIN issued by the IRS. If you use a paid preparer, they are required to have an IRS PTIN issued by the IRS. Although you may use a paid preparer, you the taxpayer(s) are responsible for the filing and payment of your tax return. A PTIN is a number issued and authorized by the IRS to someone who can prepare or submit a return on your behalf. Please review the tax return before you allow a paid preparer to issue a return on your behalf.

Paid preparers must pay a penalty for understating taxes where:

- The refund or amount due is based on unrealistic information; or
- The preparer should have been aware of a relevant law or regulation; or
- Relevant facts about the return are not adequately disclosed.

Penalties range from \$250 to \$10,000.

Explanation of terms

Beneficiary: Any person who is to receive profits or distributions from an estate or trust. A beneficiary includes an heir, a legatee, or a devisee.

Estate: All the property and assets of one who has died. An estate comes into existence at the time of an individual's death and continues until the final distribution of its assets to the beneficiaries.

Fiduciary: A person or business with the power to act for another and the responsibility for managing the assets and income of an estate or trust. A fiduciary may be a trustee, an administrator of an estate, a business adviser, attorney, guardian, real estate agent, banker, stockbroker, or title company.

Grantor: The person who creates a trust and transfers the title of the property and assets to another. That person may also be called "trustor," "settlor," or "donor."

Resident Estate: If the deceased was a DC resident at the time of death, then his or her estate is a DC resident estate.

Testamentary (created by will): Created by a will and comes into existence at the time of the creator's death.

Inter Vivos (living): Comes into existence during the lifetime of the person who created it. Often the trust is for a minor or someone else who is unable to administer his or her own assets.

Trust: An entity created to hold assets for the benefit of certain people or entities.

Simple Trust: One which requires that all income be distributed each year rather than being accumulated.

Complex Trust: One that does not qualify as a simple trust.

Resident Trust: A trust is a resident trust if:

- The person who created the testamentary trust was a DC resident at the time of death; or
- The creator of an inter vivos trust was a DC resident at the time the trust was created; or
- The trust consists of property of a DC resident; or
- The trust results from the dissolution of a corporation organized under DC laws.

The residence of the fiduciary does not determine whether the trust is a resident or non-resident of DC.

Specific Line Instructions

Income

Line 1 Federal total income. Enter the amount from your federal Form 1041.

Line 2a and 2b Additions to federal total income. This is income, if any, that is taxed by DC but not by the federal government. It also includes deductions taken on the federal return but not allowed by DC. If you have capital gain deferred on your federal return due to an investment in a federal Qualified Opportunity Fund, add the amount back on line 2a. Complete

Calculation A on page 7 and enter the result on line 2b.

Note: Unlike the federal government, DC does not allow the additional bonus depreciation under Internal Revenue Code (IRC) Section 168(K), nor the additional IRC Section 179 expenses. Therefore, any such amounts claimed on the federal return cannot be claimed on the DC return. Also, the Net Operating Loss Carry back allowed for federal tax purposes is not allowed for DC tax purposes.

Line 4a and 4b Subtractions from federal total income. This is income, if any, that DC does not tax. Subtract it from your federal total income to determine your DC fiduciary income. If you have capital gain deferred due to an investment in a DC approved Qualified Opportunity Fund, enter the amount on Line 4a. Attach IRS Forms, 8996, 8997, 8949, 4794, and federal Schedule K-1 and federal Schedule D, as applicable. Complete Calculation B on page 7 and enter the result of Line 4b.

Deductions

Line 10 Other deductions. Add amounts on Lines 12, 13, 14, 15a, 15b and 19 of your federal Form 1041. These include deductions for fiduciary fees; charitable contributions; attorney, accountant, and tax preparer fees; estate tax deductions and other miscellaneous deductions.

- Line 11 Trust deduction. Enter \$100 for trusts.
- Line 12 Total deductions. Add Lines 7-11.
- **Line 13 Taxable fiduciary income.** Subtract Line 12 from Line 6.

Line 14 Tax on fiduciary income. Use Calculation C/Tax Rate Schedule (on page 9) to determine your tax.

Line 15 Credit for taxes paid to other states. Add all tax amounts paid to other states that would be deductible for DC tax purposes. To be deductible, taxes paid to other states must be fiduciary income tax paid to another state while a DC resident. In addition, the tax paid must be on income that is of a kind taxable by DC.

Line 16 DC Low-Income Housing Tax Credit. Enter the amount of DC LIHTC used this return.

Line 17 Net tax on Fiduciary Income. Line 14 minus Lines 15 and 16. Income tax withheld from the W-2 or 1099 forms.

Line 18a Income tax withheld. Income tax withheld from the W-2 or 1099 forms.

Line 18b 2021 estimated fiduciary income tax payments.

Line 19 Payments made with extension of time to file from FR-127F calculation, Line 3.

Line 20 If this D-41 is an amended 2021 return, enter payments made with original 2021 D-41.

Line 21 If this D-41 is an amended 2021 return, enter refunds requested with original 2021 D-41.

Line 22 Total payments. Add Lines 18a-20. <u>Do not include Line 21.</u>

Line 23 Amount of overpayment. If Line 22 is more than Line 17, subtract Line 17 from Line 22.

Line 24 Amount, if any, to be applied to 2022 estimated tax.

Line 25 Refund. Subtract Line 24 from Line 23.

Line 26 Total Amount Due. If Line 22 is less than Line 17, subtract Line 22 from Line 17.

Calculation C/Tax Rate Schedule

Tax calculation if Line 13 is zero or a loss, go directly to Line 18a, enter zero on Lines 14-17.

If your taxable fiduciary income from D-41, Line 13 is:

Not over \$10,000 4% of the taxable income

 Over \$10,000 but not over \$40,000
 \$400, plus 6% of the excess over \$10,000

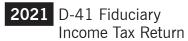
 Over \$40,000 but not over \$60,000
 \$2,200, plus 6.5% of the excess over \$40,000

 Over \$60,000 but not over \$350,000
 \$3,500, plus 8.5% of the excess over \$60,000

 Over \$350,000 but not over 1,000,000
 \$28,150, plus 8.75% of the excess above \$350,000

 Over \$1,000,000
 \$85,025 plus 8.95% of the excess above \$1,000,000







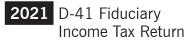
Print in CAPITAL letters using black ink.

OFFICIAL USE ONLY Vendor ID#0000

Information Fill in: if amended return See instructions Fill in: if this is y	our final return	
Tax period ending (MMDDYYYY) Fill in type of entity: Estate Simple trust Complex trust		
	will) Inter vivos (living)	
Estate or trust's federal employer ID number Dayt	ime telephone number	
Estate or trust name		
Fiduciary's name and title		
Fiduciary's address (number, street and suite/apartment number if applicable)		
City State	Zip Code +4	
Complete if entity (MMDDYYYY) Complete if entity is a trust is an estate	(MMDDYYYY)	
Date created Date of deceas	ed's death	
If trust ended in 2021, (MMDDYYYY)	(MMDDYYYY)	
enter date If estate ended	in 2021,	
Name of grantor Has a DC D-76 or D	-76EZ estate tax return been filed? Yes No	
Address of grantor (number, street and suite/apartment number if applicable)		
If no, will one be file	d? Yes No	
City State Zip Code		
Income	Round cents to nearest dollar. If amount is zero, leave line blank; if minus, enter amount and fill oval.	
1 Federal total income from federal Form 1041. Fill in if loss	1 \$.00	
2 Additions to federal total income		
(a) Capital gains deferred on federal return due to investment in a federal Qualified Opportunity Fund.	2a\$.00	
(b) Other additions to federal total income from Calculation A, Line f, page 7	2b\$.00	
3 Add Lines 1, 2a and 2b. Fill in if loss	3 \$.00	
4 Subtractions from federal total income		
(a) Capital gains deferred due to DC approved investment in a DC Qualified	4a \$.00	
Opportunity Fund.		
(b) Other subtractions to federal total income from Calculation B, Line d, page 7	4b \$.00	
5 Add Lines 4a and 4b.	5 \$.00	
6 Total DC fiduciary income Subtract Line 5 from Line 3. If zero or a loss, stop here; do not fill in rest of form. Fill in if loss	6 \$.00	
Deductions	7 0	
7 Interest from federal Form 1041.	7 \$.00	
8 Taxes Subtract the state, local and DC franchise tax entered on federal Form 1041	8 \$	

D-41 PAGE 2				
Name				
FEIN	2 1 0 4 1 0 1 2 0 0 0 0			
10 Other deductions Enter total of Lines 12,13,14, 15a, 15b and 19 from federal Form 1041.	10 \$	00		
11 Trust deduction Enter \$100 for trusts. See page 9 for instructions.	11 \$	00		
12 Total deductions Add Lines 7-11	12 \$	00		
13 Taxable fiduciary income Subtract Line 12 from Line 6. Fill in if loss	13 \$	00		
Tax and payments				
14 Tax on fiduciary income. Use Calculation C/Tax Schedule to determine tax	14 \$	00		
15 Credit for taxes paid to other states Credit may not exceed amount on Line 14. See instructions, page 9. Attach copy of state return.	15 \$	00		
16 DC Low-Income Housing Tax Credit (see instructions).	16 \$	00		
17 Net tax on fiduciary income Line 14 minus Lines 15 and 16.	17 &	00		
18a Income tax withheld	18a \$	00		
18b 2021 estimated fiduciary income tax payments	18b \$	00		
19 Payments made with extension of time to file from FR-127F calculation, Line 3	19 \$	00		
20 If this is an amended 2021 return, payments made with original 2021 D-41 return.	20 \$	00		
21 If this is an amended 2021 return, enter refunds requested with original 2021 D-41 return.	21 \$.00		
22 Total payments Add Lines 18a - 20, do not include Line 21.	22	00		
If Line 22 is more than Line 17 subtract Line 17 from Line 22. 23 Amount of overpayment 24 Amount, if any, to be applied to 2022 estimated tax 25 Refund Subtract Line 23 26 Total Amount Due 27 Due 28 Payment Attach check or money order (US dollars) to the D-41P voucher only; make it payable to: DC Treasurer. Write the estate or trust's FEIN and "2021 D-41" on your payment.				
Will this refund you requested go to an account outside the U.S.? Yes No See instructions				
Refund Options: Mark one refund choice: Direct deposit or Paper check				
Direct Deposit. To have your refund deposited to yourchecking or savings account, fill in ov.	al and enter bank routing and account numbers. See instruc	ctions.		
Routing Number Account Number				
	the name and phone number of that person. See instructions Phone number	S.		
Signature Under penalties of law, I declare that I have examined this return and, to the best				
Declaration of paid preparer is based on the information available to the preparer. Signature of [duciary or of[cer representing the [duciary]] Date				
Signature of paid preparer Preparer's Tax Ide	entification Number (PTIN)			
Preparer's address (number and street) City	State Zip Code			
Email Address				
Send your signed and completed original Office of Tax and Revenue PO Box 96153 Washington DC 20090-6153	return to:			







Print in CAPITAL letters using black ink.

OFFICIAL USE ONLY Vendor ID#0000

Information Fill in: if amended return See instructions Fill in: if this is y	our final return	
Tax period ending (MMDDYYYY) Fill in type of entity: Estate Simple trust Complex trust		
	will) Inter vivos (living)	
Estate or trust's federal employer ID number Dayt	ime telephone number	
Estate or trust name		
Fiduciary's name and title		
Fiduciary's address (number, street and suite/apartment number if applicable)		
City State	Zip Code +4	
Complete if entity (MMDDYYYY) Complete if entity is a trust is an estate	(MMDDYYYY)	
Date created Date of deceas	ed's death	
If trust ended in 2021, (MMDDYYYY)	(MMDDYYYY)	
enter date If estate ended enter date	in 2021,	
Name of grantor	-76EZ estate tax return been filed? Yes No	
Address of grantor (number, street and suite/anartment number if applicable)		
If no, will one be file	d? Yes No	
City State Zip Code		
Income	Round cents to nearest dollar. If amount is zero, leave line blank; if minus, enter amount and fill oval.	
1 Federal total income from federal Form 1041. Fill in if loss	1 \$	
2 Additions to federal total income		
(a) Capital gains deferred on federal return due to investment in a federal Qualified Opportunity Fund.	2a\$.00	
(b) Other additions to federal total income from Calculation A, Line f, page 7	26\$.00	
3 Add Lines 1, 2a and 2b. Fill in if loss	3 \$.00	
4 Subtractions from federal total income		
(a) Capital gains deferred due to DC approved investment in a DC Qualified Opportunity Fund.	4a \$.00	
(b) Other subtractions to federal total income from Calculation B, Line d, page 7	4b \$.00	
5 Add Lines 4a and 4b.	5 \$.00	
6 Total DC fiduciary income Subtract Line 5 from Line 3. If zero or a loss, stop here; do not fill in rest of form. Fill in if loss	6 \$.00	
Deductions		
7 Interest from federal Form 1041.	7 \$.00	
8 Taxes Subtract the state, local and DC franchise tax entered on federal Form 1041	8 \$.00	

D-41 PAGE 2		
Name		
FEIN	2 1 0 4 1 0 1 2 0 0 0 0	
10 Other deductions Enter total of Lines 12,13,14, 15a, 15b and 19 from federal Form 1041.	10 \$	00
11 Trust deduction Enter \$100 for trusts. See page 9 for instructions.	11 \$	00
12 Total deductions Add Lines 7-11	12 \$	00
13 Taxable fiduciary income Subtract Line 12 from Line 6. Fill in if loss	13 \$	00
Tax and payments		
14 Tax on fiduciary income. Use Calculation C/Tax Schedule to determine tax	14 \$	00
15 Credit for taxes paid to other states Credit may not exceed amount on Line 14. See instructions, page 9. Attach copy of state return.	15 \$	00
16 DC Low-Income Housing Tax Credit (see instructions).	16 \$	00
17 Net tax on fiduciary income Line 14 minus Lines 15 and 16.	17 5	00
18a Income tax withheld	18a, \$	00
18b 2021 estimated fiduciary income tax payments	18b \$	00
19 Payments made with extension of time to file from FR-127F calculation, Line 3	19 \$	00
20 If this is an amended 2021 return, payments made with original 2021 D-41 return.	20 \$	00
21 If this is an amended 2021 return, enter refunds requested with original 2021 D-41 return.	21 \$	00
22 Total payments Add Lines 18a - 20, do not include Line 21.	22 \$	00
If Line 22 is more than Line 17 subtract Line 17 from Line 22. 23 Amount of overpayment 24 Amount, if any, to be applied to 2022 estimated tax 25 Refund Subtract Line 23 Will this refund you requested go to an account outside the U.S.? If Line 22 is less than Line 17 subtract Line 22 from Line 17. 26 Total Amount Due Payment Attach check or money order (US dollars) to the D-41P voucher only; make it payable to: DC Treasurer. Write the estate or trust's FEIN and "2021 D-41" on your payment.		
Refund Options: Mark one refund choice: Direct deposit or Paper check		
	ral and enter bank routing and account numbers. See instruc	ctions.
Routing Number Account Number		
	the name and phone number of that person. See instructions Phone number) <u>.</u>
Signature Under penalties of law, I declare that I have examined this return and, to the best Declaration of paid preparer is based on the information available to the preparer.		
Signature of [duciary or of[cer representing the [duciary Date		
Signature of paid preparer Preparer's Tax Id	entification Number (PTIN)	
Preparer's address (number and street) City	State Zip Code	
Email Address		
Send your signed and completed original Office of Tax and Revenue PO Box 96153	return to:	
Washington DC 20090-6153		


Revised 08/2021

D-41P Payment Voucher

See instructions on back.

Detach at perforation and mail the voucher, with check or money order (US dollars) payable to DC Treasurer:

Office of Tax and Revenue, PO Box 96153, Washington, DC 20090-6153.



Fiduciary Income Tax Important: Print in CAPITAL letters using black ink. Amount of payment \$ 00 STAPLE CHECK OR MONEY ORDER HERE ▶ OFFICIAL USE ONLY (dollars only) Vendor ID#0000 Estate or trust's federal employer ID number Tax period ending (MMDDYYYY) To avoid penalties and interest, your payment must be postmarked no later than the due date of your return. Estate or trust name Fiduciary's name and title Fiduciary's address (number, street and suite/apartment number if applicable) City State Zip Code +4

D-41P Payment Voucher for

Government of the

District of Columbia

Instructions for D-41P - please print clearly

Use the D-41 Payment Voucher to make any payment due on your D-41 return.

- Do not use this voucher to make estimated tax payments;
- Enter your payment amount;
- Enter your estate or trust FEIN;
- Enter name(s) and address(es) exactly as they are on your D-41 return;
- Make your check or money order (US dollars) payable to: DC Treasurer;
- Write the estate or trust FEIN, tax period ending and D-41 on your payment;
- Staple the payment to the D-41P Payment Voucher do not attach your payment to your return;
- Mail the D-41P with payment attached and D-41 return to the Office of Tax and Revenue, PO Box 96153, Washington, DC 20090-6153.

FR-127F – Extension of Time to File a Fiduciary Income Tax Return

Important: Leave lines blank that do not apply. Fill this out to determine the amount due.

Revised 08/2021

		If amount is zero, leave	line blank.
Total estimated income tax liability for 2021		1 \$.(
2021 estimated tax payments.		2 \$.(
Amount due with this request. If Line 1 is more than Line 2, subtractions the Enter the amount here and on the		3 \$.(
must send payment in full with this voucher or your request water and attach it to the FR-127F voucher. Write the credit card. Mail the bottom portion of this form with any 11 return.	Estate FEIN and "202	1 FR-127F" on your p	ayment. You may not pay
Detach at perforation, mail voucher and any payment due to	the Office of Tax and Re	evenue, PO Box 96161	. Washington DC 20090-6
Government of the District of Columbia 2021 FR-127F Extension of T Fiduciary Incom Important: Print in CAPITAL letters using black ink.			3 1 0 0 0 0
Amount of payment (dollars only)	0	00	OFFICIAL USE ONLY
Estate or trust's federal employer ID number Tax period ending (MM		listra an Trascalia a Ostalda tha	Vendor ID#0000
	То		est, your payment must be
Estate or trust name	pos	stmarked no later than the	e due date of your return.
Fiduciary's name and title			
Estate or trust's federal employer ID number Tax period ending (MM Estate or trust name Fiduciary's name and title Fiduciary's address (number, street and suite/apartment number if applicated)			
Fiduciary's address (number, street and suite/apartment number if applicated appropriate appropriate applicated appropriate applicated appropriate applicated appropriate applicated appropriate applicated appropriate applicated appropriated applicated appropriated applicated applicated appropriated applicated applic	ole)		
City		State Zip Code + 4	
Revised 08/2021			
Government of the 2021 ED 127E Extension of T	·		
District of Columbia 2021 TR-1277 Extension of T			
Important: Print in CAPITAL letters using black ink. Amount of payment (dollars only)	.C	00	OFFICIAL USE ONLY
Estate or trust's federal employer ID number Tax period ending (MM			Vendor ID#0000
		Living or Traveling Outside the avoid penalties and interes	est, your payment must be
Estate or trust name		stmarked no later than the	
Fiduciary's pame and title			
Fiduciary's name and title			
Fiduciary's address (number, street and suite/apartment number if applicat	ble)		
and sandyupurunent number if applicat			
City		State Zip Code + 4	

Instructions for Form FR-127F

Why file the FR-127F?

You should file this form if you cannot file the fiduciary income tax return by the due date. By filing this form, you can receive a 6-month extension of time to file. A filing extension is not an extension of the due date for paying any tax you may owe. Before filing for an extension, you should estimate the taxes you owe and pay that amount with the FR-127F by the due date of the D-41 return.

Additional extension for DC residents living or traveling outside the United States.

In addition to the 6-month extension, you may receive an additional 6-month extension if you are living or traveling outside the U.S. You must file the first 6-month extension by the due date before applying for the additional extension of time to file. You must use Form FR-127F to request an extension of time to file a DC fiduciary return.

When is the Form FR-127F due?

- Calendar year filers: you must submit your request along with payment in full of any tax due by April 18, 2022.
- Fiscal year filers: you must submit your request along with payment in full of any tax due by the 15th day of the fourth month after the end of your fiscal year.

If you have an extension, when is your fiduciary income tax return due?

You may file your tax return any time before the extension expires.

Extension of time to file the D-41

- · October 15, 2022 for calendar year filers; or
- Six (6) months after the due date for fiscal year filers.


D-41ES Estimated Payment for Fiduciary Income Tax

Instructions:

- Use the D-41ES Estimated Payment Return to make any estimated tax payments for your D-41 return.
- Enter your payment amount.
- Enter your estate or trust FEIN.
- Enter name(s) and address exactly as they are on your return.
- Make your check or money order (US dollars) payable to the DC Treasurer.
- Write the estate or trust FEIN, tax period ending and D-41 on your payment (check or money order).
- Mail the D-41ES with payment to the Office of Tax and Revenue, PO Box 96150, Washington, DC 20090-6150.

Government of the District of Columbia 2022 D-41ES Important: Print in CAPITAL letters using black ink.	Estimated Payment for Fiduciary Income Tax	
Quarterly payment (dollars only)	00	
Estate or trust's federal employer ID number	Tax period ending (MMDDYYYY)	OFFICIAL USE ONLY Vendor ID#0000
Estate or trust name		
		MILL
Fiduciary's name and title		
Fiduciary's address (number, street and suite/apartment n	number if applicable)	
City	State	Zip Code + 4
Rev. 08/2021		Voucher number: 1 Due date:

Government of the District of Columbia 2022 D-41ES Important: Print in CAPITAL letters using black ink.	S Estimated Payment for Fiduciary Income Tax		
Quarterly payment (dollars only) Estate or trust's federal employer ID number	Tax period ending (MMDDYYYY)	OFFICIAL USE ONLY Vendor ID#0000	
Estate or trust name			
Fiduciary's name and title			
Fiduciary's address (number, street and suite/apartment	t number if applicable)		
City	State	Zip Code + 4	
Rev. 08/2021		Voucher number: 2 Due date:	




D-41ES Estimated Payment for Fiduciary Income Tax

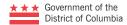
Instructions:

- Use the D-41ES Estimated Payment Return to make any estimated tax payments for your D-41 return.
- Enter your payment amount.
- Enter your estate or trust FEIN.
- Enter name(s) and address exactly as they are on your return.
- Make your check or money order (US dollars) payable to the DC Treasurer.
- Write the estate or trust FEIN, tax period ending and D-41 on your payment (check or money order).
- Mail the D-41ES with payment to the Office of Tax and Revenue, PO Box 96150, Washington, DC 20090-6150.

Government of the District of Columbia 2022 D-41ES Important: Print in CAPITAL letters using black ink.	Estimated Payment for Fiduciary Income Tax	
Quarterly payment (dollars only)	.00	OFFICIAL USE ONLY
Estate or trust's federal employer ID number	Tax period ending (MMDDYYYY)	Vendor ID#0000
Estate or trust name		
Fiduciary's name and title		
Fiduciary's address (number, street and suite/apartment r	number if applicable)	
City	State	Zip Code + 4
		Voucher number: 3 Due date:
Rev. 08/2021		

Government of the District of Columbia 2022 D-41ES Estimated Payment for Fiduciary Income Tax	
Quarterly payment (dollars only)	OFFICIAL USE ONLY
Estate or trust's federal employer ID number Tax period ending (MMDDYYYY)	Vendor ID#0000
Estate or trust name	
Fiduciary's name and title	
Fiduciary's address (number, street and suite/apartment number if applicable)	
City	State Zip Code + 4
Rev. 08/2021	Voucher number: 4 Due date:
1104. 00/2021	





2021 D-8609 District of Columbia



Low-Income Housing Credit Allocation and Certification

OFFICIAL USE ONLY

Important: Print in CAPITAL letters using black ink.			Vendor ID#0000
DHCD Certificate Number			This Section to be completed by DHCD
Part IA. Credit 1. Building Address			
2. Building Owner and Address			>
3. Building Owner and TIN			
4. Federal Building Identification Number			
5. Maximum Allowable DC LIHTC Amoun6. Date of Allocation7. Date Building Placed in Service	[*		
Signature of Authorized DHCD Official	 Date		
Part IB. Owner Certification			Ownership Entity
Under penalties of perjury, I declare that: (1) the a housing development and meets the requirements (2) the qualified basis of the building (check one) and to the best of my knowledge and belief, it is true.	of Internal Revenue Code Section 42(g) an hashas not decreased for this tax y	d DC Cod	de §47-4801 and
Signature	Taxpayer ID Number	Da	te
Name (please type or print)			
*The amount for each year of the 10-year credit period			

DHCD Certificate No.



Claiming the Credit

	Partners or Members of Ownership Entity
Part II. Owner Information 1. Taxpayer Entity	
2. Taxpayer's Entity TIN	
3. Taxpayer's Address	
4. Partner is aGeneral PartnerLimited	PartnerLimited Liability Company Member
5. Partner type is anIndividualCorpor	ationPartnership
6. Taxpayer's percentage of Federal Low-Income	e Housing Tax Credit%
7. Taxpayer's percentage of DC Low-Income Ho	using Tax Credit%
Each partnership or other entity involved in mattach an assignment letter.	arketing DC Low-Income Housing Tax Credits must
	Taynayer or Shareholder

Part III. Instructions:

In the schedule below, each shareholder, partner or member who receives a proportionate share of the DC Low-Income Housing Tax Credit should list the amount claimed/earned each year. Then complete the following lines to arrive at the credit to be claimed on their tax return. This form will be used to show your credits earned and used and will be filed with shareholders' income tax return or insurance premium tax return.

The letters TIN appear at certain points on this form and mean taxpayer identification number. The DC Low-Income Housing Tax Credit can only be claimed for buildings placed in service after October 1, 2021. For the purposes of the DC Low-Income Housing Tax Credit, transfers of ownership of the credit do not trigger recapture. However, in case of a transfer, the Chief Financial Officer and/or the Commissioner of Insurance must be notified. Both the transferor, on the return following the transfer, and the transferee, on tax returns claiming the credit should check the box indicating transfer below. There is a ten year carry forward of unused tax credits.

Rev 08/2021 2

2021 CERTIFICATION OF DC LOW-INCOME HOUSING TAX CREDIT PAGE 3

DHCD Certificate No.

OTD Cortificate No	OIN Certificate NO.	
Name of Taxpayer	IN# of Taxpayer/Shareholder	

FYE	FYE	FYE	FYE	PYE	FYE
20	20	20	20	20	20

To add additional tax years use chart on page 4.

Check if Transfer has occurred (this does not apply to insurance companies)

Attach the following documentation when filing the DC Income Tax Return or Insurance Premium Tax Return where the credit is claimed:

- A properly executed Form D-8609, Page 3 and Page 4, reflecting the total amount of credit claimed;
 - A federal Schedule K-1 equivalent indicating the amount of State credit allocated; and
- A schedule that includes for each property for which a credit is claimed with a building-by-building allocation.


***Failure to attach these documents will result in disallowance of the credit. ***

NOTE: Do NOT submit a claim for credit for any property for which a Federal Form 8609 has not been issued. Estimates will not be accepted.

 \mathfrak{C}

PAGE 4	
CREDIT	
TAX	
HOUSING	
ICOME P	
C LOW-IN	
I OF DC	
CERTIFICATION OF DC LOW-INCOME HOUSING TAX CI	
2021 (

DHCD Certificate NO.



OTR Certificate No		
110 ———————————————————————————————————		
Name of Taxpayer	TIN# of Taxpayer/Shareholder	

;	FYE	FYE	FYE	FYE	FYE	FYE
Tax Year	20	20	20	20	20	20
Credit Amount						
Unused Carryforward						
Total Available Credit						
DC Tax Liability						
Current Year Credit Allowed						
Unused DC Low-Income Housing Tax Credit						
Recaptured Credit						

Check if Transfer has occurred (this does not apply to insurance companies).

For Insurance Companies Only:

contained herein with the District of Columbia Office of Tax and Revenue, Department of Housing and Community Development, or "I give (my) permission to the Commissioner of the Department of Insurance, Securities, and Banking to share the information other government agencies as necessary to verify and process the requested tax credit."

contained herein with the District of Columbia Office of Tax and Revenue other government agencies as necessary to verify and process the request Signature

Date


Attach the following documentation when filing the DC Income Tax Return or Insurance Premium Tax Return where the credit is claimed:

- A properly executed Form D-8609, Page 3 and Page 4, reflecting the total amount of credit claimed;
 - A federal Schedule K-1 equivalent indicating the amount of State credit allocated; and
- A schedule that includes each property for which a credit is claimed with a building-by-building allocation.

Failure to attach these documents will result in disallowance of the credit.

NOTE: Do NOT submit a claim for credit for any property for which a Federal Form 8609 has not been issued. Estimates will not be accepted.

Rev 08/2021



2021

D-8609A

Low-Income Housing Tax Credit Allotment



OFFICIAL USE ONLY Vendor ID#0000

Important: Print in CAPITAL letters using black ink.		Vendor ID#0000
For calendar year 2021 or taxable year beginning	a	nd ending
Name of recipient	Federal Identification number	Social Security number
Street address		
City	State Zip Code + 4	Phone number
Name of project	Building Identification number	DHCD Certificate number
Street address		
City	State Zip Code + 4	Phone number
Name of project owner	Federal Identification number	
Street address		
City	State Zip Code + 4	Phone number
Name of transferor (if different than project owner)	Federal Identification number	OTR Certificate number
Street address		
City	State Zip Code + 4	Phone number
Taxpayer's credit share		
This statement is issued by the owner/transferor of a (LIHTC) to each recipient to whom the owner/transfe governing the owner/transferor. The recipient should appropriate tax return and file a copy with the return	error has allocated a portion of the LIHTC in accounter the amount of the credit being received from	ordance with the organizational documents
Allotment information		
		1.
Owner/Transferor	Taxpayer ID Number	Date

Instructions for D-8609A Low-Income Housing Tax Credit Allotment

Use this form to report a transfer, sale, assignment, or allocation of Low-Income Housing Tax Credits.

All or any portion of credits issued in accordance with the provisions of the District of Columbia Low-Income Housing Tax Credit Program may be transferred, sold, or assigned to another taxpayer. There is no limit on the total number of transactions for the transfer, sale or assignment of all or part of the total credit authorized by the Program. Collectively, all transfers, sales, assignments, and allocations, are subject to the maximum credit allowable to a particular qualified project.

A tax credit earned or purchased by, transferred or assigned to, a partnership, limited liability company, S corporation or other pass-through entity may be allocated to the partners, members, or shareholders of that entity in accordance with the provisions of any agreement among the partners, members, or shareholders and without regard to the ownership interest of the partners, members, or shareholders in the qualified project. A partner, member or shareholder to whom a tax credit is allocated may further allocate all or part of the allocated credit or may transfer, sell, or assign the allocated credit. There is no limit on the total number of allocations of all or part of the total credit, however, collectively, all transfers, sales, assignments, and allocations made, are subject to the maximum credit allowable to a particular project.

An owner, transferee, purchaser, assignee, or taxpayer to whom a tax credit is allocated, desiring to make a transfer, sale, assignment, or allocation to another transferee, purchaser, assignee or taxpayer, must submit to the Office of Tax and Revenue, and the Commissioner of the Department of Insurance, Securities, and Banking, Form D-8609A along with other prescribed forms and statements, so that the low-income housing tax credit can be properly allocated.

Enter the name, TIN, address and telephone number of the taxpayer recipient of the credit allocated.

Enter the name of the project, address, BIN number and DHCD Certificate Number for the project.

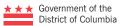
Enter the name, address, telephone number and TIN of the project owner.

If the transferor of an allocated credit is not the original project owner, enter the name, address, telephone number and TIN of the transferor. Enter the OTR Certificate Number, if any.

Under "Allotment information" report the amount of the credit transfered, sold, assigned or allocated to the recipient.

In addition to Form D-8609A, all taxpayers claiming the credit, whether original project owner, transferee, or transferor, must submit copies of Form D-8609A received by them from a transferor of the credit, and copies of Form D-8609A given by the claimant to a taxpayer/recipient. All taxpayers claiming the credit must file a properly executed Form D-8609, Part III, Pages 3 and 4; and a federal Schedule K-1 equivalent indicating the amount of State credit allocated.

NOTE: The original project owner must submit a D-8609 that includes properly executed Part 1A, Part1B and Part II in addition to Part III. Copies should be provided to all transferees of the credit.



2021

D-8609DS Low-Income Housing Tax Credit Distribution Schedule



official use only Vendor ID#0000

Important: Print in CAPITAL letters using black ink.

For calendar year 2021 or taxable year beginning		а	and ending
Name of project owner/transferor	Federal Identifi	cation number	Social Security number
Street address			
City	State Z	Zip Code + 4	Phone number
Name of project	Building Identification	on number	DHCD Certificate number
Street address			OTR Certificate number
City	State Z	Zip Code + 4	Phone number
Distribution information			
1. Maximum Allowable DC LIHTC Amount for this	s Project:		
2. Total Amount of Credit Available to Owner/Tran	sferor for Distribution:		<u></u>
Name of reginient	Taxpayer Identific	ation Number	Amount of avadit bains alletted
Name of recipient	raxpayer identific	ation Number	Amount of credit being allotted
			~
<u> </u>			
-			
3. Total amount of credit transferred, sold or assigned	ed		
4. Amount of credit retained by owner/transferor			
Owner/Transferor	Taxpayer ID Nu	ımber	Date

Instructions for D-8609DS Low-Income Housing Tax Credit Distribution Schedule

Use this form to report the identity of each transferee, purchaser, assignee, or party to whom a credit is allocated, and the amount of credit allocated to such transferee, purchaser, assignee, or party to whom the credit is allocated.

Pursuant to DC Code § 47-4806(b), the owner, transferor, seller, assignor, or taxpayer who is allocating the DC low-income housing tax credit must provide to the Chief Financial Officer and the Commissioner of the Department of Insurance, Securities, and Banking appropriate information so that the low-income housing tax credit can be properly allocated. There is no limit on the total number of transactions for the transfer, sale, or assignment of all or part of the total credit that is authorized, however, collectively, all transfers, sales, assignments, and allocations, are subject to the maximum credit allowable to a particular qualified project.

If under § 42 of the 1986 Internal Revenue Code, as amended and in effect for the taxable year, a portion of any federal low-income housing tax credits taken on a low-income qualified project is required to be recaptured, the District of Columbia low-income housing tax credit authorized with respect to such qualified District of Columbia project shall also be recaptured by the Office of Chief Financial Officer or Commissioner of Insurance Securities and Banking. The District of Columbia recapture amount shall be equal to the amount of the District of Columbia low-income housing tax credits previously claimed times a fraction, the numerator of which shall be the amount of recaptured federal low-income housing tax credits and the denominator of which shall be the amount of federal low-income housing tax credits previously claimed.

If the recapture of District of Columbia low-income housing tax credit is required, any statement submitted to the Chief Financial Officer and the Commissioner must include: (1) the proportion of the District of Columbia credit required to be recaptured; (2) the identity of each transferee, purchaser, assignee, or party to whom a credit is allocated subject to the recapture; and (3) the amount of credit previously allocated to such transferee, purchaser, assignee, or party to whom the credit is allocated.

Enter the name, TIN, address and telephone number of the project owner/transferor.

Enter the name of the project, address, BIN Number and DHCD Certificate Number for the project.

Line 1, enter the yearly maximum allowable DC LIHTC amount for the project.

Line 2, enter the total amount of credit available to the owner/transferor for distribution.

Enter the name and TIN of each recipient and the amount of credit allotted.

Line 3, enter the total amount of credit transferred, sold or assigned to all recipients.

Line 4, enter the amount of credit retained by the owner/transferor, if any.

Key Website Resources

DC Official Code

www.lexisnexis.com/hottopics/dccode/

DC Regulations

www.dcregs.dc.gov/

US Department of State Tax Exemption Cards

www.state.gov/ofm/tax/

DC Tax Forms/Publications

MyTax.DC.gov

Mailing Address for Returns

MyTax.DC.gov

Need assistance?

FILE OR PAY ONLINE: MyTax.DC.gov.

GET TAX FORMS Download forms at MyTax.DC.gov. Request forms by mail: 202-727-4829

Pick up forms:

Office of Tax and Revenue

1101 4тн Sт SW 2ND Floor 8:15 am-5:30 pm

Ask tax questions

Visit our Walk-In Center, 1101 4th St SW 2nd Floor; or Contact our Customer Service Administration: 202-727-4TAX(4829)

Regular hours

8:15 am–5:30 pm Monday–Friday

Do you need help with this form?

Visit our Walk-In Center, at 1101 4th St SW 2nd Floor.

Are you unable to hear or speak?

Call the DC Relay Service, 202-727-3363.

[Spanish] Si necesita ayuda en Español, por favor llame al <u>(202) 727-4829</u> para proporcionarle un intérprete **de manera gratuita**.

[Vietnamese] Nếu quý vị cần giúp đỡ về tiếng Việt, xin gọi (202) 727-4829 để chúng tôi thu xếp có thông dịch viên đến giúp quý vị **miễn phí**.

[French] Si vous avez besoin d'aide en Français appelez-le <u>(202) 727-4829</u> et l'assistance d'un interprète vous sera <u>fournie gratuitement</u>.

[Amharic] በአጣርኛ አርዳታ ከሌለጉ በ <u>(202) 727-4829</u> ይደውሉ። የ<u>ነፃ</u> አስተርንሚ ይመደብልዎታል።

[Korean] 한국어로 언어 지원이 필요하신 경우 (202) 727-4829 로 연락을 주시면 **무료로** 통역이 제공됩니다.

[Chinese] 如果您需要用(中文)接受幫助,請電治 <u>(202) 727-4829</u> 將**預費** 向您提供口譯員服務。

Electronic Funds Transfer (EFT) Guide

MyTax.DC.gov

NACHA Guidelines

www.nacha.org/

Social Security Administration

www.ssa.gov/

Internal Revenue Service

www.irs.gov