# california **540NR**

## Forms & Instructions

## **2021** Nonresident or Part-Year Resident Booklet

Members of the Franchise Tax Board

Betty T. Yee, Chair Antonio Vazquez, Member Keely Bosler, Member





STATE OF CALIFORNIA Franchise Tax Board

COVER GRAPHICS OMITTED FOR DOWNLOADING SPEED

## **Table of Contents**

Important Dates         2           Do I Have to File?         3
What's New and Other Important Information for 2021
How Nonresidents and Part-Year Residents are Taxed
Instructions for Form 540NR
Nonrefundable Renter's Credit Qualification Record
Voluntary Contribution Fund Descriptions
Credit Chart
Frequently Asked Questions24
Additional Information25
Instructions for Filing a 2021 Amended Return
Form 540NR, California Nonresident or Part-Year
Resident Income Tax Return
Schedule CA (540NR), California Adjustments – Nonresidents
or Part-Year Residents

Instructions for Schedule CA (540NR).41Schedule D (540NR), California Capital Gain or Loss Adjustment.57Instructions for Schedule D (540NR).59FTB 3519, Payment for Automatic Extension for Individuals.63FTB 3514, California Earned Income Tax Credit.65Instructions for Form FTB 3514.69FTB 3532, Head of Household Filing Status Schedule.83Instructions for Form FTB 3532.85
2021 California Tax Table

## Important Dates

When the due date falls on a weekend or holiday, the deadline to file and pay without penalty is extended to the next business day. Due to the federal Emancipation Day holiday observed on April 15, 2022, tax returns filed and payments mailed or submitted on April 18, 2022, will be considered timely.

April 18, 2022*	Last day to file and pay the 2021 amount you owe to avoid penalties and interest.* See form FTB 3519 for more information.
• •	*If you are living or traveling outside the United States on April 18, 2022, the dates for filing your tax return and paying your tax are different. See form FTB 3519 for more information.
October 17, 2022	Last day to file or e-file your 2021 tax return to avoid a late filing penalty and interest computed from the original due date of April 18, 2022.
April 18, 2022 June 15, 2022 September 15, 2022 January 17, 2023	The dates for 2022 estimated tax payments. Generally, you do not have to make estimated tax payments if the total of your California withholdings is 90% of your required annual payment. Also, you do not have to make estimated tax payments if you will pay enough through withholding to keep the amount you owe with your tax return under \$500 (\$250 if married/registered domestic partner (RDP) filing separately). However, if you do not pay enough tax either through withholding or by making estimated tax payments, you may have an underpayment of estimated tax penalty. For more information, call 800.338.0505, select personal income tax, then select frequently asked questions, and enter code <b>208</b> .

#### \$\$\$ for You

#### **Earned Income Tax Credit**

- Federal Earned Income Credit (EIC) Go to the Internal Revenue Service (IRS) website at irs.gov/taxtopics and choose topic 601, get the federal income tax booklet; or go to irs.gov and search for eitc assistant.
- California Earned Income Tax Credit (EITC) EITC reduces your California tax obligation, or allows a refund if no Califórnia tax is due. You may qualify if you have wage income earned in California and/or net earnings from self-employment of less than \$30,001. You do not need a child to qualify. For more information, go to ftb.ca.gov and search for eitc or get form FTB 3514, California Earned Income Tax Credit.

#### Young Child Tax Credit

Young Child Tax Credit (YCTC) – YCTC reduces your California tax obligation, or allows a refund if no California tax is due. You may qualify for the credit if you qualified for the CA EITC and you have at least one qualifying child who is younger than six years old as of the last day of the taxable year. For more information, see the instructions for line 86, Form 540NR, California Nonresident or Part-Year Resident Income Tax Return, and get form FTB 3514.

Refund of Excess State Disability Insurance (SDI) - If you worked for at least two employers during 2021 who together paid you more than \$128,298 in wages, you may qualify for a refund of excess SDI. See the instructions on page 15.

#### **Common Errors and How to Prevent Them**

Help us process your tax return quickly and accurately. When we find an error, it requires us to stop to verify the information on the tax return, which slows processing. The most common errors consist of:

- Claiming the wrong amount of estimated tax payments.
- Claiming the wrong amount of standard deduction or itemized deductions.
- Claiming a dependent already claimed on another return.
- The amount of refund or payments made on an original return does not match our records when amending your tax return. Claiming the wrong amount of withholding by incorrectly totaling or transferring
- the amounts from your federal Form W-2, Wage and Tax Statement.
- Claiming the wrong amount of real estate withholding.
- Claiming the wrong amount of SDI.
- Claiming the wrong amount of exemption credits.

To avoid errors and to help process your tax return faster, use these helpful hints when preparing your tax return.

#### Claiming estimated tax payments:

- Verify the amount of estimated tax payments claimed on your tax return matches what you sent to the Franchise Tax Board (FTB) for that year. Go to ftb.ca.gov and login or register for MyFTB to view your total estimated tax payments before you file your tax return.
- Verify the overpayment amount from your 2020 tax return you requested to be applied to your 2021 estimated tax.

#### Claiming state disability insurance:

Verify the amount of SDI used to figure the amount of excess SDI claimed on Form 540NR, line 84, matches amounts from your W-2's.

#### Claiming standard deduction or itemized deductions:

See Form 540NR, line 18 instructions and worksheets for the amount of standard deduction or itemized deductions you can claim.

#### Claiming withholding amounts:

- Go to ftb.ca.gov and login or register for MyFTB to verify withheld amount or see instructions for line 81 of Form 540NR. Confirm only California income tax withheld is claimed.
- Verify real estate or other withholding amount from Form 592-B, Resident and Nonresident Withholding Tax Statement, and Form 593, Real Estate Withholding Statement. See instructions for line 83 for Form 540NR.

#### Claiming refund or payments made on an original return when amending your tax return:

- Go to ftb.ca.gov and login or register for MyFTB to check tax return records for refund or payments made.
- Verify the amount from your original return Form 540NR, line 125, and include any adjustment by FTB.

#### Use e-file:

• By using e-file, you can eliminate many common errors. Go to ftb.ca.gov and search for efile options.

## **Do I Have to File?**

#### Steps to Determine Filing Requirement

If you are a nonresident of California and received income in 2021 with sources in California, go to Step 1. For more details see page 8.

Step 1: Is your gross income (gross income is computed under California law and consists of all income received from all sources in the form of money, goods, property, and services, that are not exempt from tax) more than the amount shown in the California Gross Income chart below for your filing status, age, and number of dependents? If yes, you have a filing requirement. If no, go to Step 2.

Step 2: Is your adjusted gross income (adjusted gross income is computed under California law and consists of your federal adjusted gross income from all sources, reduced or increased by all California income adjustments) more than the amount shown in the California Adjusted Gross Income chart below for your filing status, age, and number of dependents? If yes, you have a filing requirement. If no, go to Step 3.

Step 3: If your income is less than the amounts on the chart you may still have a filing requirement. See "Requirements for Children with Investment Income" and "Other Situations When You Must File." Do those instructions apply to you? If yes, you have a filing requirement. If no, go to step 4.

Step 4: Are you married/RDP filing separately with separate property income? If tax, you have a filing requirement. If yes, prepare a tax return. If you owe tax, you have a filing requirement.

Active duty military personnel, get FTB Pub. 1032, Tax Information for Military Personnel

On 12/31/21,	and on 12/31/21,	California Gross Income Dependents			California Adjusted Gross Income Dependents		
my filing status was:	my age was: (If your 65th birthday is on January 1, 2022, you are considered to be age 65 on December 31, 2021)						
		0	1	2 or more	0	1	2 or more
Single or Head of household	Under 65 65 or older	19,310 25,760	32,643 35,760	42,643 43,760	15,448 21,898	28,781 31,898	38,781 39,898
Married/RDP filing jointly Married/RDP filing separately (The income of both spouses/RDPs must be combined; both spouses/RDPs may be required to file a tax return even if only one spouse/RDP had income over the amounts listed.)	Under 65 (both spouses/RDPs) 65 or older (one spouse/RDP) 65 or older (both spouses/RDPs)	38,624 45,074 51,524	51,957 55,074 61,524	61,957 63,074 69,524	30,901 37,351 43,801	44,234 47,351 53,801	54,234 55,351 61,801
Qualifying widow(er)	Under 65 65 or older		32,643 35,760	42,643 43,760		28,781 31,898	38,781 39,898
Dependent of another person – Any filing status	Any age	More than your standard deduction (Use the California Standard Deduction Worksheet for Dependents on page 11 to figure your standard deduction.)					

#### Requirements for Children with Investment Income

California law conforms to federal law which allows parents' election to report a child's interest and dividend income from children under age 19 or a student under age 24 on the parent's tax return. For each child under age 19 and student under age 24 who received more than \$2,200 of investment income in 2021, complete Form 540NR and form FTB 3800, Tax Computation for Certain Children with Unearned Income, to figure the tax on a separate Form 540NR for your child.

If you qualify, you may elect to report your child's income of \$11,000 or less (but not less than \$1,100) on your return by completing form FTB 3803, Parents' Election to Report Child's Interest and Dividends. To make this election, your child's income must be **only** from interest and/or dividends. See "Order Forms and Publications" or go to **ftb.ca.gov/forms**.

#### Other Situations When You Must File

If you have a tax liability for 2021 or owe any of the following taxes for 2021, you must file Form 540NR.

- Tax on a lump-sum distribution.
- Tax on a qualified retirement plan including an Individual Retirement Arrangement (IRA) or an Archer Medical Savings Account (MSA).
- Tax for children under age 19 or a student under age 24 who have investment income greater than \$2,200 (see paragraph above).
- Alternative minimum tax.
- Recapture taxes.
- Deferred tax on certain installment obligations.
- Tax on an accumulation distribution from a trust.

#### Filing Status

Use the same filing status for California that you used for your federal income tax return, unless you are an RDP. If you are an RDP and file single for federal, you must file married/RDP filing jointly or married/RDP filing separately for California. If you are an RDP and file head of household for federal purposes, you may file head of household for California purposes only if you meet the requirements to be considered unmarried or considered not in a domestic partnership

Exception: If you file a joint tax return for federal, you may file separately for California if either spouse was either of the following:

- An active member of the United States armed forces or any auxiliary military branch during 2021.
- A nonresident for the entire year and had no income from California sources during 2021

Community Property States: If the spouse earning the California source income is domiciled in a community property state, community income will be split equally between the spouses. Both spouses will have California source income and they will not qualify for the nonresident spouse exception.

If you had no federal filing requirement, use the same filing status for California you would have used to file a federal income tax return.

#### Single

You are single if **any** of the following is true on December 31, 2021:

- You were never married or an RDP.
- You were divorced under a final decree of divorce, legally separated under a final decree of legal separation, or terminated your registered domestic partnership.
- You were widowed before January 1, 2021, and did not remarry or enter into another registered domestic partnership in 2021.

#### Married/RDP Filing Jointly

You may file married/RDP filing jointly if any of the following is true:

- You were married or an RDP as of December 31, 2021, even if you did not live with your spouse/RDP at the end of 2021. Your spouse/RDP died in 2021 and you did not remarry or enter into another
- registered domestic partnership in 2021. Your spouse/RDP died in 2022 before you filed a 2021 tax return.

#### Married/RDP Filing Separately

- Community property rules apply to the division of income if you use the married/RDP filing separately status. For more information, get FTB Pub. 1031, Guidelines for Determining Resident Status, FTB Pub. 737, Tax Information for Registered Domestic Partners, or FTB Pub. 1032. See "Order Forms and Publications" or go to **ftb.ca.gov/forms**. You cannot claim a personal exemption credit for your spouse/RDP even if
- your spouse/RDP had no income, is not filing a tax return, and is not claimed as a dependent on another person's tax return.
- You may be able to file as head of household if your child lived with you and you lived apart from your spouse/RDP during the entire last six months of 2021.

#### Head of Household

For the specific requirements that must be met to qualify for head of household (HOH) filing status, get FTB Pub. 1540, Tax Information for Head of Household Filing Status. In general, HOH filing status is for unmarried individuals and certain married individuals or RDPs living apart who provide a home for a specified relative. You may be entitled to use HOH filing status if **all** of the following apply:

- You were unmarried and not in a registered domestic partnership, or you met the requirements to be considered unmarried or considered not in a registered domestic partnership on December 31, 2021
- You paid more than one-half the cost of keeping up your home for the year in 2021.
- For more than half the year, your home was the main home for you and one of the specified relatives who by law can qualify you for HOH filing status. You were not a nonresident alien at any time during the year.

For a child to qualify as your foster child for HOH purposes, the child must either be placed with you by an authorized placement agency or by order of a court.

California requires taxpayers who use HOH filing status to file form FTB 3532, Head of Household Filing Status Schedule, to report how the HOH filing status was determined.

Beginning in tax year 2018, if you do not attach a completed form FTB 3532 to your tax return, we will deny your HOH filing status. For more information about the HOH filing requirements, go to **ftb.ca.gov** and search for **hoh**. To get form FTB 3532, see "Order Forms and Publications" or go to ftb.ca.gov/forms.

#### Qualifying Widow(er)

Check the box on Form 540NR, line 5 and use the joint tax return tax rates for 2021 if all five of the following apply:

- Your spouse/RDP died in 2019 or 2020 and you did not remarry or enter into another registered domestic partnership in 2021.
- You have a child, stepchild, or adopted child (not a foster child) whom you can claim as a dependent or could claim as a dependent except that, for 2021:
  - The child had gross income of \$4,300 or more; 0
  - The child filed a joint return, or You could be claimed as a dependent on someone else's return.
- If the child isn't claimed as your dependent, enter the child's name in the entry space under the "Qualifying widow(er)" filing status.

## What's New and Other Important Information for 2021

#### Differences between California and Federal Law

In general, for taxable years beginning on or after January 1, 2015, California law conforms to the Internal Revenue Code (IRC) as of January 1, 2015. However, there are continuing differences between California and federal law. When California conforms to federal tax law changes, we do not always adopt all of the changes made at the federal level. For more information, go to ftb.ca.gov and search for conformity. Additional information can be found in FTB Pub. 1001, Supplemental Guidelines to California Adjustments, the instructions for California Schedule CA (540NR), California Adjustments - Nonresidents or Part-Year Residents, and the Business Entity tax booklets.

The instructions provided with California tax forms are a summary of California tax law and are only intended to aid taxpayers in preparing their state income tax returns. We include information that is most useful to the greatest number of taxpayers in the limited space available. It is not possible to include all requirements of the California Revenue and Taxation Code (R&TC) in the instructions. Taxpayers should not consider the instructions as authoritative law.

Conformity - For updates regarding federal acts, go to ftb.ca.gov and search for conformity.

#### 2021 Tax Law Changes/What's New

Voluntary Contributions - You may contribute to the following new funds:

- Mental Health Crisis Prevention Voluntary Tax Contribution Fund
- California Community and Neighborhood Tree Voluntary Tax Contribution Fund

**COBRA Premium Assistance –** The American Rescue Plan Act (ARPA) of 2021. enacted on March 11, 2021, allows an exclusion from gross income for COBRA premium assistance subsidies received by eligible individuals for the COBRA coverage period beginning on April 1, 2021 and ending on September 30, 2021. California law does not conform to this federal provision. For more information, see Schedule CA (540NR) instructions.

Employer-Provided Dependent Care Assistance Exclusion - California conforms to the employer-provided dependent care assistance exclusion from gross income as of the specified date of January 1, 2015, without any modifications. The ARPA of 2021, enacted on March 11, 2021, temporarily increases the amount of the exclusion from gross income from \$5,000 to \$10,500 (and half of that amount for married filing separate) for employer-provided dependent care assistance. CA law does not conform to this change under the federal ARPA. For more information, see Schedule CA (540NR) instructions.

Expanded Definition of Qualified Higher Education Expenses - For taxable years beginning on or after January 1, 2021, California law conforms to the expanded definition of qualified higher education expenses associated with participation in a registered apprenticeship program and payment on the principal or interest of a qualified education loan under the federal Further Consolidated Appropriations Act. 2020

Federal Acts - In general, R&TC does not conform to the changes under the following federal acts. California taxpayers continue to follow the IRC as of the specified date of January 1, 2015, with modifications. For specific adjustments due to the following acts, see the Schedule CA (540NR) instructions.

- American Rescue Plan Act (ARPA) of 2021 (enacted on March 11, 2021)
- Consolidated Appropriations Act (CAA), 2021 (enacted on December 27, 2020) Coronavirus Aid, Relief, and Economic Security (CARES) Act (enacted on
- March 27, 2020) Setting Every Community Up for Retirement Enhancement (SECURE) Act (enacted on December 20, 2019)

California Microbusiness COVID-19 Relief Grant - For taxable years beginning on or after January 1, 2020, and before January 1, 2023, California law allows

- This child lived in your home for all of 2021. Temporary absences, such as for
- Yacation or school, count as time lived in the home. You paid over half the cost of keeping up your home for this child. You could have filed a joint tax return with your spouse/RDP the year he or she died, even if you actually did not do so.

#### Which Form To Use

Beginning in tax year 2019, Short Form 540NR, has been eliminated. Use Form 540NR if either you or your spouse/RDP were a nonresident or part-year resident in tax year 2021.

If you and your spouse/RDP were California residents during the entire tax year 2021, use Forms 540, California Resident Income Tax Return, or 540 2EZ, California Resident Income Tax Return. To download or order the 540 Personal Income Tax Booklet or the 540 2EZ Personal Income Tax Booklet, go to ftb.ca.gov/forms or see "Where to Get Income Tax Forms and Publications.

an exclusion from gross income for grant allocations received by a taxpaver pursuant to the California Microbusiness COVID-19 Relief Program that is administered by the Office of Small Business Advocate (CalOSBA). For more information, see R&TC Section 17158.1 and Schedule CA (540NR) instructions.

Shuttered Venue Operator Grant - For taxable years beginning on or after January 1, 2019, California law allows an exclusion from gross income for amounts awarded as a shuttered venue operator grant under the CAA, 2021. The CAA, 2021, allows deductions for eligible expenses paid for with grant amounts. California law conforms to this federal provision, with modifications. For California purposes, these deductions do not apply to an ineligible entity. "Ineligible entity" means a taxpayer that is either a publicly-traded company or does not meet the 25% reduction from gross receipts requirements under Section 311 of Division N of the CAA. 2021. For more information, see R&TC Section 17158.3 and Schedule CA (540NR) instructions.

California Venues Grant - For taxable years beginning on or after September 1, 2020, and before January 1, 2030, California law allows an exclusion from gross income for grant allocations received by a taxpayer pursuant to the California Venues Grant Program that is administered by CalOSBA. For more information, see R&TC Section 17158 and Schedule CA (540NR) instructions.

Small Business COVID-19 Relief Grant Program – For taxable years beginning on or after January 1, 2020, and before January 1, 2030. California allows an exclusion from gross income for grant allocations received by a taxpayer pursuant to the COVID-19 Relief Grant under Executive Order No.E 20/21-182 and the California Small Business COVID-19 Relief Grant Program established by Section 12100.83 of the Government Code. For more information, see Schedule CA (540NR) instructions.

Income Exclusion for Rent Forgiveness - For taxable years beginning on or after January 1, 2020, and before January 1, 2025, gross income shall not include a tenant's rent liability that is forgiven by a landlord or rent forgiveness provided through funds grantees received as a direct allocation from the Secretary of the Treasury based on the federal CAA, 2021. For more information, see Schedule CA (540NR) instructions.

Paycheck Protection Program (PPP) Loans Forgiveness - For taxable years beginning on or after January 1, 2019, California law allows an exclusion from gross income for covered loan amounts forgiven under the federal CARES Act. Paycheck Protection Program and Health Care Enhancement Act, Paycheck Protection Program Flexibility Act of 2020, or the CAA, 2021. However, the Paycheck Protection Program Extension Act extends the covered period of the PPP to June 30, 2021. California law does not conform to this extension and does not allow an exclusion from gross income for PPP loans forgiven due to the extended covered period after March 31, 2021 to June 30, 2021. For more information, see Schedule CA (540NR) instructions.

Also, the ARPA expands PPP eligibility to include "additional covered nonprofit entities" which includes certain Code 501(c) nonprofit organizations and Internetonly news publishers and Internet-only periodical publishers. California law does not conform to this expansion of PPP eligibility. For more information, see Schedule CA (540NR) instructions.

The CAA, 2021, allows deductions for eligible expenses paid for with covered loan amounts. California law conforms to this federal provision, with modifications. For California purposes, these deductions do not apply to an ineligible entity. "Ineligible entity" means a taxpayer that is either a publicly-traded company or does not meet the 25% reduction from gross receipts requirements under Section 311 of Division N of the CAA, 2021. For more information, see Schedule CA (540NR) instructions or R&TC Section 17131.8 or go to ftb.ca.gov and search for AB 80.

Revenue Procedure 2021-20 allows taxpayers to make an election to report the eligible expense deductions related to a PPP loan on a timely filed original 2021 tax return including extensions. If a taxpayer makes an election for federal purposes, California will follow the federal treatment for California tax purposes.

Advance Grant Amount – For taxable years beginning on or after January 1, 2019, California law conforms to the federal law regarding the treatment for an emergency Economic Injury Disaster Loan (EIDL) grant under the federal CARES Act or a targeted EIDL advance under the CAA, 2021.

**Other Loan Forgiveness** – For taxable years beginning on or after January 1, 2019, California law allows an exclusion from gross income for borrowers of forgiveness of indebtedness described in Section 1109(d)(2)(D) of the federal CARES Act as stated by section 278, Division N of the federal CAA, 2021. The CAA, 2021, allows deductions for eligible expenses paid for with covered loan amounts. California law conforms to this federal provision, with modifications. For California purposes, these deductions generally do not apply to an ineligible entity. "Ineligible entity" means a taxpayer that is either a publicly-traded company or does not meet the 25% reduction from gross receipts requirements under Section 311 of the CAA, 2021. For more information, see Schedule CA (540NR) instructions or go to **ftb.ca.gov** and search for **AB 80**.

**Gross Income Exclusion for Bruce's Beach** – Effective September 30, 2021, California law allows an exclusion from gross income for the first time sale in the taxable year in which the land within Manhattan State Beach, known as "Peck's Manhattan Beach Tract Block 5" and commonly referred to as "Bruce's Beach" is sold, transferred, or encumbered. A recipient's gross income does not include the following:

- Any sale, transfer, or encumbrance of Bruce's Beach;
- Any gain, income, or proceeds received that is directly derived from the sale, transfer, or encumbrance of Bruce's Beach.

For more information, get Schedule D (540NR), California Capital Gain or Loss Adjustment.

**Reporting Requirements** – For taxable years beginning on or after January 1, 2021, taxpayers who benefited from the exclusion from gross income for the PPP loans forgiveness, other loan forgiveness, the EIDL advance grant, restaurant revitalization grant, or shuttered venue operator grant, and related eligible expense deductions under the federal CARES Act, Paycheck Protection Program and Health Care Enhancement Act, Paycheck Protection Program Flexibility Act of 2020, the ARPA of 2021, or the CAA, 2021, should file form FTB 4197, Information on Tax Expenditure Items, as part of the FTB's annual reporting requirement. For more information, get form FTB 4197.

**Moving Expense Deduction** – For taxable years beginning on or after January 1, 2021, taxpayers should file California form FTB 3913, Moving Expense Deduction, to claim moving expense deductions. Attach the completed form FTB 3913 to Form 540NR, California Nonresident or Part-Year Resident Income Tax Return. For more information, see Schedule CA (540NR) instructions and get form FTB 3913.

Homeless Hiring Tax Credit – For taxable years beginning on or after January 1, 2022, and before January 1, 2027, a Homeless Hiring Tax Credit (HHTC) will be available to a qualified taxpayer that hires individuals who are, or recently were, homeless. The amount of the tax credit will be based on the number of hours the employee works in the taxable year. Employers must obtain a certification of the individual's homeless status from an organization that works with the homeless and must receive a **tentative credit reservation** for that employee. Any credits not used in the taxable year may be carried forward up to three years. For more information, go to **ftb.ca.gov** and search for **hhtc**.

**Elective Tax for Pass-Through Entities (PTE) and Credit for Owners** – For taxable years beginning on or after January 1, 2021, and before January 1, 2026, California law allows an entity taxed as a partnership or an "S" corporation to annually elect to pay an elective tax at a rate of 9.3 percent based on its qualified net income. The election shall be made on an original, timely filed return and is irrevocable for the taxable year.

The law allows a credit against the personal income tax to a taxpayer, other than a partnership, that is a partner, shareholder, or member of a qualified entity that elects to pay the elective tax, in an amount equal to 9.3 percent of the partner's, shareholder's, or member's pro rata share or distributive share and guaranteed payments of qualified net income subject to the election made by the qualified entity. A disregarded business entity and its partners or members cannot claim the credit, except for a disregarded single member limited liability company (SMLLC) that is owned by an individual, fiduciary, estate, or trust subject to personal income tax. For more information, go to **ftb.ca.gov** and search for **pte elective tax** and get the following new PTE elective tax forms and instructions:

- Form FTB 3893, Pass-Through Entity Elective Tax Payment Voucher
- Form FTB 3804, Pass-Through Entity Elective Tax Calculation
- Form FTB 3804-CR, Pass-Through Entity Elective Tax Credit

**Main Street Small Business Tax Credit II** – For the taxable year beginning on or after January 1, 2021, and before January 1, 2022, a **new** Main Street Small Business Tax Credit is available to a qualified small business employer that received a tentative credit reservation from the California Department of Tax and

Fee Administration (CDTFA). For more information, get form FTB 3866, Main Street Small Business Tax Credits.

New Donated Fresh Fruits or Vegetables Credit – The sunset date for the New Donated Fresh Fruits or Vegetables Credit is extended until taxable years beginning before January 1, 2027. For more information, get form FTB 3814, New Donated Fresh Fruits or Vegetables Credit.

**Natural Heritage Preservation Credit** – The Natural Heritage Preservation Credit is available for qualified contributions made on or after January 1, 2021, and no later than June 30, 2026. This credit may **not** be claimed for any contributions made on or after July 1, 2020, and on or before December 31, 2020. For more information, get form FTB 3503, Natural Heritage Preservation Credit.

#### **Other Important Information**

**Dependent Exemption Credit with No ID** – For taxable years beginning on or after January 1, 2018, taxpayers claiming a dependent exemption credit for a dependent who is ineligible for a Social Security Number (SSN) and a federal Individual Taxpayer Identification Number (ITIN) may provide alternative information to the FTB to identify the dependent. To claim the dependent exemption credit, taxpayers complete form FTB 3568, Alternative Identifying Information to their tax return, and write "no id" in the SSN field of line 10, Dependents, on Form 540NR. For each dependent being claimed that does not have an SSN and an ITIN, a form FTB 3568 must be provided along with supporting documentation.

Taxpayers may amend their tax return beginning with taxable year 2018 to claim the dependent exemption credit. For more information on how to amend your tax returns, see "Instructions for Filing a 2021 Amended Return" on page 26.

**CARES Act Qualified Employer Plan Loans** – For taxable years beginning on or after January 1, 2020, California conforms to the qualified employer plan loans provision under the federal CARES Act which temporarily increases the amount of loans allowable from a qualified employer plan to \$100,000 for coronavirus-related relief and delays by one year the due date for any repayment for an outstanding loan from a qualified employer plan if requirements are met.

**Expansion for Credits Eligibility** – For taxable years beginning on or after January 1, 2020, California expanded EITC and YCTC eligibility to allow either the federal ITIN or the SSN to be used by all eligible individuals, their spouses, and qualifying children. If an ITIN is used, eligible individuals should provide identifying documents upon request of the FTB. Any valid SSN can be used, not only those that are valid for work. Additionally, upon receiving a valid SSN, the individual should notify the FTB in the time and manner prescribed by the FTB. The YCTC is available if the eligible individual or spouse has a qualifying child younger than six years old. For more information, go to **ftb.ca.gov** and search for **eitc**, or get form FTB 3514.

**Worker Status: Employees and Independent Contractors** – Some individuals may be classified as independent contractors for federal purposes and employees for California purposes, which may also cause changes in how their income and deductions are classified. Proposition 22 was operative as of December 16, 2020 and may affect a taxpayer's worker classification. For more information, see the instructions for Schedule CA (540NR).

**Minimum Essential Coverage Individual Mandate** – For taxable years beginning on or after January 1, 2020, California law requires residents and their dependents to obtain and maintain minimum essential coverage (MEC), also referred to as qualifying health care coverage. Individuals who fail to maintain qualifying health care coverage for any month during the taxable year will be subject to a penalty unless they qualify for an exemption. For more information, see specific line instructions for Form 540NR, lines 74, 87, and 91, or get the following health care forms, instructions, and publications:

- Form FTB 3849, Premium Assistance Subsidy
- Form FTB 3853, Health Coverage Exemptions and Individual Shared Responsibility Penalty
- Form FTB 3895, California Health Insurance Marketplace Statement
- Publication 3849A, Premium Assistance Subsidy (PAS)
- Publication 3895B, California Instructions for Filing Federal Forms 1094-B and 1095-B
- Publication 3895C, California Instructions for Filing Federal Forms 1094-C and 1095-C

**Rental Real Estate Activities** – For taxable years beginning on or after January 1, 2020, the dollar limitation for the offset for rental real estate activities shall not apply to the low income housing credit program. For more information, see R&TC Section 17561(d)(1). Get form FTB 3801-CR, Passive Activity Credit Limitations, for more information.

**R&TC Section 41 Reporting Requirements** – Beginning in taxable year 2020, California allows individuals and other taxpayers operating under the personal income tax law to claim credits and deductions of business expenses paid or incurred during the taxable year in conducting commercial cannabis activity. Sole proprietors conducting a commercial cannabis activity that is licensed under California Medicinal and Adult-Use Cannabis Regulation and Safety Act should file form FTB 4197. The FTB uses information from form FTB 4197 for reports required by the California Legislature. Get form FTB 4197 for more information.

**Net Operating Loss Suspension** – For taxable years beginning on or after January 1, 2020, and before January 1, 2023, California has suspended the net operating loss (NOL) carryover deduction. Taxpayers may continue to compute and carryover an NOL during the suspension period. **However**, taxpayers with net business income or modified adjusted gross income of less than \$1,000,000 or with disaster loss carryovers are **not** affected by the NOL suspension rules.

The carryover period for suspended losses is extended by:

- Three years for losses incurred in taxable years beginning before January 1, 2020.
- Two years for losses incurred in taxable years beginning on or after January 1, 2020, and before January 1, 2021.
- One year for losses incurred in taxable years beginning on or after January 1, 2021, and before January 1, 2022.

For more information, see R&TC Section 17276.23, and get form FTB 3805V, Net Operating Loss (NOL) Computation and NOL and Disaster Loss Limitations – Individuals, Estates, and Trusts.

**Excess Business Loss Limitation** – The federal CARES Act made amendments to IRC Section 461(I) by eliminating the excess business loss limitation of noncorporate taxpayers for taxable year 2020 and retroactively removing the limitation for taxable years 2018 and 2019. California does **not** conform to those amendments. Also, California law does not conform to the federal changes in the ARPA that extends the limitation on excess business losses of noncorporate taxpayers for taxable years beginning after December 31, 2020 and ending before January 1, 2027. Complete form FTB 3461, California Limitation on Business Losses, if you are a noncorporate taxpayer and your net losses from all of your trades or businesses are more than \$262,000 (\$524,000 for married taxpayers filing a joint return). For more information, get form FTB 3461 and the instructions for Schedule CA (540NR).

**Program 3.0 California Motion Picture and Television Production Credit** – For taxable years beginning on or after January 1, 2020, California R&TC Section 17053.98 allows a third film credit, **program 3.0**, against tax. The credit is allocated and certified by the California Film Commission (CFC). The qualified taxpayer can:

- · Offset the credit against income tax liability.
- Sell the credit to an unrelated party (independent films only).
- Assign the credit to an affiliated corporation.
- Apply the credit against qualified sales and use taxes.

For more information, get form FTB 3541, California Motion Picture and Television Production Credit, form FTB 3551, Sale of Credit Attributable to an Independent Film, go to **ftb.ca.gov** and search for **motion picture**, or go to the CFC website at **film.ca.gov** and search for **incentives**.

**Business Credit Limitation** – For taxable years beginning on or after January 1, 2020, and before January 1, 2023, there is a \$5,000,000 limitation on the application of business credits for taxpayers. The total of all business credits including the carryover of any business credit for the taxable year may not reduce the "net tax" by more than \$5,000,000. Business credits should be applied against "net tax" before other credits. Business credits disallowed due to the limitation may be carried over. The carryover period for disallowed credits is extended by the number of taxable years the credit was not allowed. For more information, get Schedule P (540NR), Alternative Minimum Tax and Credit Limitations – Nonresidents or Part-Year Residents.

#### Loophole Closure and Small Business and Working Families Tax Relief Act of

**2019** – The Tax Cuts and Jobs Act (TCJA) signed into law on December 22, 2017, made changes to the IRC. California R&TC does not conform to all of the changes. In general, for taxable years beginning on or after January 1, 2019, California conforms to the following TCJA provisions:

- California Achieving a Better Life Experience (ABLE) Program
- · Student loan discharged on account of death or disability
- Federal Deposit Insurance Corporation (FDIC) Premiums
- Excess employee compensation
- Excess business loss

**Like-Kind Exchanges** – The TCJA amended IRC Section 1031 limiting the nonrecognition of gain or loss on like-kind exchanges to real property held for productive use or investment. California conforms to this change under the TCJA for exchanges initiated after January 10, 2019. However, for California purposes, with regard to individuals, this limitation only applies to:

- A taxpayer who is a head of household, a surviving spouse, or spouse filing a joint return with adjusted gross income (AGI) of \$500,000 or more for the taxable year in which the exchange begins.
- Any other taxpayer filing an individual return with AGI of \$250,000 or more for the taxable year in which the exchange begins.

Get Schedule D-1, Sales of Business Property, for more information.

California requires taxpayers who exchange property located in California for like-kind property located outside of California under IRC Section 1031, to file an annual information return with the FTB. For more information, get form FTB 3840, California Like-Kind Exchanges, or go to **ftb.ca.gov** and search for **like kind**.

Young Child Tax Credit – For taxable years beginning on or after January 1, 2019, the refundable YCTC is available to taxpayers who also qualify for the California EITC and who have at least one qualifying child who is younger than six years old as of the last day of the taxable year. The maximum amount of credit allowable for a qualified taxpayer is \$1,000. The credit amount phases out as earned income exceeds the threshold amount of \$25,000, and completely phases out at \$30,000. For more information, see specific line instructions for Form 540NR, line 86, and get form FTB 3514.

**Net Operating Loss Carrybacks** – For taxable years beginning on or after January 1, 2019, net operating loss carrybacks are **not** allowed.

Alimony – California law does not conform to changes made by the TCJA to federal law regarding alimony and separate maintenance payments that are not deductible by the payor spouse, and are not includable in the income of the receiving spouse, if made under any divorce or separation agreement executed after December 31, 2018, or executed on or before December 31, 2018, and modified after that date (if the modification expressly provides that the amendments apply). See Schedule CA (540NR) specific line instructions for more information.

Small Business Accounting/Percentage of Completion Method – For taxable years beginning on or after January 1, 2019, California law generally conforms to the TCJA's definition of small businesses as taxpayers whose average annual gross receipts over three years do not exceed \$25 million. These small businesses are exempt from the requirement of using the Percentage of Completion Method of accounting for any construction contract if the contract is estimated to be completed within two years from the date the contract was entered into. A taxpayer may elect to apply the provision regarding accounting for long term contracts to contracts entered into on or after January 1, 2018.

Student Loan Discharged Due to Closure of a For-Profit School – California law allows an income exclusion for an eligible individual who is granted a discharge of any student loan under specified conditions. This income exclusion has now been expanded to include a discharge of student loans occurring on or after January 1, 2019, and before January 1, 2024, for individuals who attended a Brightwood College school or a location of The Art Institute of California. Additional information can be found in the instructions for California Schedule CA (540NR).

**Charitable Contribution and Business Expense Deductions Disallowance** – For taxable years beginning on or after January 1, 2014, California law disallows a charitable contribution deduction to an educational organization that is a postsecondary institution or to the Key Worldwide Foundation, and a deduction for a business expense related to a payment to the Edge College and Career Network, LLC, to a taxpayer who meets specific conditions, including that they are named in any of several specified criminal complaints. For taxable years beginning on or after 2014, file an amended Form 540NR and Schedule X, California Explanation of Amended Return Changes, to report the correct amount of charitable contribution and business expense deductions, as applicable. Additional information can be found in the instructions of California Schedule CA (540NR).

Real Estate Withholding Statement – Effective January 1, 2020, the real estate withholding forms and instructions have been consolidated into one new Form 593, Real Estate Withholding Statement. For more information, get Form 593.

**California Earned Income Tax Credit** – For taxable years beginning on or after January 1, 2018, the age limit for an eligible individual without a qualifying child is revised to 18 years or older. For more information, go to **ftb.ca.gov** and search for **eitc** or get form FTB 3514.

Native American Earned Income Exemption – For taxable years beginning on or after January 1, 2018, federally recognized tribal members living in California Indian country who earn income from any federally recognized California Indian country are exempt from California taxation. This exemption applies only to earned income. Enrolled tribal members who receive per capita income must reside in their affiliated tribe's Indian country to qualify for tax exempt status. Additional information can be found in the instructions for Schedule CA (540NR) and form FTB 3504, Enrolled Tribal Member Certification.

**IRC Section 965 Deferred Foreign Income** – Under federal law, if you own (directly or indirectly) certain foreign corporations, you may have to include on your return certain deferred foreign income. California does not conform. For more information, see the Schedule CA (540NR) instructions.

**Global Intangible Low-Taxed Income (GILTI) Under IRC Section 951A** – Under federal law, if you are a U.S. shareholder of a controlled foreign corporation, you must include your GILTI in your income. California does not conform. For more information, see the Schedule CA (540NR) instructions.

Wrongful Incarceration Exclusion – California law conforms to federal law excluding from gross income certain amounts received by wrongfully incarcerated individuals for taxable years beginning before, on, or after January 1, 2018. If you included income for wrongful incarceration in a prior taxable year, you can file an amended California personal income tax return for that year. If the normal statute of limitations has expired, you must file a claim by January 1, 2019.

**College Access Tax Credit** – For taxable years beginning on and after January 1, 2017, and before January 1, 2023, the College Access Tax Credit (CATC) is available to entities awarded the credit from the California Educational Facilities Authority (CEFA). The credit is 50% of the amount contributed by the taxpayer for the taxable year to the College Access Tax Credit Fund. The amount of the credit is allocated and certified by the CEFA. For more information, go to the CEFA website at **treasurer.ca.gov** and search for **catc**.

**Schedule X, California Explanation of Amended Return Changes** – For taxable years beginning on or after January 1, 2017, use Schedule X to determine any additional amount you owe or refund due to you, and to provide reason(s) for amending your previously filed income tax return. For additional information, see "Instructions for Filing a 2021 Amended Return" on page 26.

**Improper Withholding on Severance Paid to Veterans** – The Combat-Injured Veterans Tax Fairness Act of 2016 gives veterans who retired from the Armed Forces for medical reasons additional time to claim a refund if they had taxes improperly withheld from their severance pay. If you filed an amended return with the IRS on this issue, you have two years to file your amended California return.

**California Achieving a Better Life Experience (ABLE) Program** – For taxable years beginning on or after January 1, 2016, the California Qualified ABLE Program was established and California generally conforms to the federal income tax treatment of ABLE accounts. This program was established to help blind or disabled U.S. residents save money in a tax-favored ABLE account to maintain health, independence, and quality of life. Additional information can be found in the instructions of form FTB 3805P, Additional Taxes on Qualified Plans (Including IRAs) and Other Tax-Favored Accounts.

**Electronic Funds Withdrawal (EFW)** – Make extension or estimated tax payments using tax preparation software. Check with your software provider to determine if they support EFW for extension or estimated tax payments.

**Payments and Credits Applied to Use Tax** – For taxable years beginning on or after January 1, 2015, if a taxpayer includes use tax on their personal income tax return, payments and credits will be applied to use tax first, then towards income tax, interest, and penalties. Additional information can be found in the instructions for California Form 540.

**Dependent Social Security Number** – Taxpayers claiming an exemption credit must write each dependent's SSN in the spaces provided within line 10 for California Form 540NR. If you are claiming an exemption credit for a dependent who is ineligible for an SSN and a federal ITIN, you may complete and provide form FTB 3568 with required documentation attached to the tax return and write "no id" in the SSN field of line 10. For more information, see Form 540NR specific instructions for line 10 and get FTB 3568.

Financial Incentive for Seismic Improvement – Taxpayers can exclude from gross income any amount received as loan forgiveness, grant, credit, rebate, voucher, or other financial incentive issued by the California Residential Mitigation Program or the California Earthquake Authority to assist a residential property owner or occupant with expenses paid, or obligations incurred, for earthquake loss mitigation. Additional information can be found in the instructions for California Schedule CA (540NR).

**Disaster Losses** – For taxable years beginning on or after January 1, 2014, and before January 1, 2024, taxpayers may deduct a disaster loss for any loss sustained in any city, county, or city and county in California that is proclaimed by the Governor to be in a state of emergency. For these Governor-only declared disasters, subsequent state legislation is not required to activate the disaster loss provisions. Additional information can be found in the instructions for California form FTB 3805V.

**Penalty Assessed by Professional Sports League** – An owner of all or part of a professional sports franchise will not be allowed a deduction for the amount of any fine or penalty paid or incurred, that was assessed or imposed by the professional sports league that includes that franchise. Additional information can be found in the instructions for California Schedule CA (540NR).

Mandatory Electronic Payments – You are required to remit all your payments electronically once you make an estimate or extension payment exceeding \$20,000 or you file an original tax return with a total tax liability over \$80,000. Once you meet this threshold, all subsequent payments regardless of amount, tax type, or taxable year must be remitted electronically. The first payment that would trigger the mandatory e-pay requirement does not have to be made electronically. Individuals who do not send the payment electronically may be subject to a 1% noncompliance penalty.

You can request a waiver from mandatory e-pay if one or more of the following is true:

- You have not made an estimated tax or extension payment in excess of \$20,000 during the current or previous taxable year.
- Your total tax liability reported for the previous taxable year did not exceed \$80,000.
- The amount you paid is not representative of your total tax liability.

For more information or to obtain the waiver form, go to **ftb.ca.gov/e-pay**. Electronic payments can be made using Web Pay on FTB's website, EFW as part of the e-file tax return, or your credit card.

**Estimated Tax Payments** – Taxpayers are required to pay 30% of the required annual payment for the 1st required installment, 40% of the required annual payment for the 2nd required installment, no installment is due for the 3rd required installment, and 30% of the required annual payment for the 4th required installment.

Taxpayers with a tax liability less than \$500 (\$250 for married/RDP filing separately) do not need to make estimated tax payments.

**Backup Withholding** – With certain limited exceptions, payers that are required to withhold and remit backup withholding to the IRS are also required to withhold and remit to the FTB on income sourced to California. If the payee has backup withholding, the payee must contact the FTB to provide a valid taxpayer identification number, before filing the tax return. Failure to provide a valid taxpayer identification number may result in a denial of the backup withholding credit. For more information, go to **ftb.ca.gov** and search for **backup withholding**.

**Registered Domestic Partners (RDP)** – Under California law, RDPs must file their California income tax return using either the married/RDP filing jointly or married/RDP filing separately filing status. RDPs have the same legal benefits, protections, and responsibilities as married couples unless otherwise specified.

If you entered into a same sex legal union in another state, other than a marriage, and that union has been determined to be substantially equivalent to a California registered domestic partnership, you are required to file a California income tax return using either the married/RDP filing jointly or married/RDP filing separately filing status.

For purposes of California income tax, references to a spouse, husband, or wife also refer to a California RDP, unless otherwise specified. When we use the initials RDP they refer to both a California registered domestic "partner" and a California registered domestic "partnership," as applicable. For more information on RDPs, get FTB Pub. 737.

**Direct Deposit Refund** – You can request a direct deposit refund on your tax return whether you e-file or file a paper tax return. Be sure to fill in the routing and account numbers carefully and double-check the numbers for accuracy to avoid it being rejected by your bank.

**Direct Deposit for ScholarShare 529 College Savings Plans** – If you have a ScholarShare 529 College Savings Plan account maintained by the ScholarShare Investment Board, you may have your refund directly deposited to your ScholarShare account. Go to **scholarshare529.com** for instructions.

**Group Nonresident Returns (also known as Composite Returns) –** For taxable years beginning on or after January 1, 2009:

- Group nonresident returns may include less than two nonresident individuals.
- Nonresident individuals with more than \$1,000,000 of California taxable income are eligible to be included in group nonresident returns. An additional 1% tax will be assessed on their entire California taxable income if they elect to be part of the group return.

See FTB Pub. 1067, Guidelines for Filing a Group Form 540NR, for more information.

**California Disclosure Obligations** – If the individual was involved in a reportable transaction, including a listed transaction, the individual may have a disclosure requirement. Attach federal Form 8886, Reportable Transaction Disclosure Statement, to the back of the California tax return along with any other supporting schedules. If this is the first time the reportable transaction is disclosed on the tax return, send a duplicate copy of the federal Form 8886 to the address below. The FTB may impose penalties if the individual fails to file federal Form 8886 or fails to provide any other required information. A material advisor is required to provide a reportable transaction number to all taxpayers and material advisors for whom the material advisor acts as a material advisor.

TAX SHELTER FILING ABS 389 MS F340 FRANCHISE TAX BOARD PO BOX 1673 SACRAMENTO CA 95812-9900

For more information, go to ftb.ca.gov and search for disclosure obligation.

## **How Nonresidents and Part-Year Residents Are Taxed**

#### **General Information**

Nonresidents of California who received California sourced income in 2021, or moved into or out of California in 2021, file Form 540NR. California taxes all income received while you resided in California and the income you received from California sources while a nonresident.

If you file Form 540NR, use Schedule CA (540NR) column A through column D to compute your total adjusted gross income as if you were a resident of California for the entire year. Use column E to compute all items of total adjusted gross income you received while a resident of California and those you received from California sources while a nonresident. You determine your California tax by multiplying your California taxable income by an effective tax rate. The effective tax rate is the tax on total taxable income, taken from the tax table, divided by total taxable income. You may also qualify for California tax credits, which reduces the amount of California tax you owe.

If you were a resident of California for all of 2021, get a California Resident Personal Income Tax Booklet and file Form 540 or Form 540 2EZ.

For more information on the taxation of nonresidents and part-year residents, get FTB Pub. 1100, Taxation of Nonresidents and Individuals Who Change Residency. Go to **ftb.ca.gov/forms** or see "Where To Get Income Tax Forms and Publications."

#### Pension Income of Retirees Who Move to Another State

**Nonresidents of California Receiving a California Pension** California does not impose tax on retirement income attributable to services performed in California received by a nonresident after December 31, 1995.

#### California Residents Receiving an Out-of-State Pension

In general California residents are taxed on all income, including income from sources outside California. Therefore, a pension attributable to services performed outside California but received after you become a California resident is taxable.

For more information about pensions, go to ftb.ca.gov/forms and get FTB Pub. 1005, Pension and Annuity Guidelines.

## Temporary and Transitory Absences from California

If you are domiciled in California and you worked outside of California for an uninterrupted period of at least 546 consecutive days under an employment contract, you are considered a nonresident. This provision also applies to the spouse/RDP who accompanies the employed individual during those 546 consecutive days. However, you will not qualify under this provision if you are present in California for a total of more than 45 days during any taxable year covered by the contract, or if you have income from stocks, bonds, notes, or other intangible property in excess of \$200,000 for any taxable year covered by the contract. For more information, go to **ftb.ca.gov/forms** and get FTB Pub. 1031.

#### **Group Nonresident Return**

Nonresident partners, nonresident members, and nonresident shareholders of a partnership, limited liability company, or S corporation that does business in California or has income from California sources may elect to file a group nonresident return on Form 540NR. For more information, go to **ftb.ca.gov/forms** and get FTB Pub. 1067, Guidelines for Filing a Group Form 540NR. This publication includes form FTB 1067A, Nonresident Group Return Schedule, which must be attached to the group Form 540NR.

#### **Military Servicemembers**

Active duty military servicemembers go to **ftb.ca.gov/forms** and get FTB Pub. 1032.

Servicemembers domiciled outside of California, and their spouses/RDPs, exclude the member's military compensation from gross income when computing the tax rate on nonmilitary income. Requirements for military servicemembers domiciled in California remain unchanged. Military servicemembers domiciled in California must include their military pay in total income. In addition, they must include their military pay in California source income when stationed in California. However, military pay is not California source income when a servicemember is permanently stationed outside of California. Beginning 2009, the federal Military Spouses Residency Relief Act may affect the California income tax filing requirements for spouses of military personnel.

## 2021 Instructions for Form 540NR California Nonresident or Part-Year Resident Income Tax Return

References in these instructions are to the Internal Revenue Code (IRC) as of January 1, 2015, and the California Revenue and Taxation Code (R&TC).

#### **Before You Begin**

Complete your federal income tax return (Form 1040, U.S. Individual Income Tax Return; Form 1040-SR, U.S. Tax Return for Seniors; or Form 1040-NR, U.S. Nonresident Alien Income Tax Return) before you begin your Form 540NR, California Nonresident or Part-Year Resident Income Tax Return. Use information from your federal income tax return to complete your Form 540NR. Complete and mail Form 540NR by April 18, 2022. If unable to mail your return by this date, see page 2.

To get forms and publications referred to in these instructions, go to **ftb.ca.gov/forms** or see "Where To Get Income Tax Forms and Publications."



You may qualify for the federal earned income tax credit. See page 2 for more information.

**Note:** The lines on Form 540NR are numbered with gaps in the line number sequence. For example, lines 20 through 30 do not appear on Form 540NR, so the line number that follows line 19 on Form 540NR is line 31.

**Caution:** Form 540NR has five sides. If filing Form 540NR, you must send all five sides to the Franchise Tax Board (FTB).

If you need to amend your Form 540NR, complete an amended Form 540NR and check the box at the top of Form 540NR indicating AMENDED return. Attach Schedule X, California Explanation of Amended Return Changes, to the amended Form 540NR. For specific instructions, see "Instructions for Filing a 2021 Amended Return" on page 26.

#### **Filling in Your Return**

- Use black or blue ink on the tax return you send to the FTB.
- Enter your Social Security Number(s) or Individual Taxpayer Identification Number(s) at the top of Form 540NR, Side 1.
- Print numbers and CAPITAL LETTERS in the space provided. Be sure to line up dollar amounts.
- If you do not have an entry for a line, leave it blank unless the instructions for a line specifically tell you to enter zero. Do not enter a dash or the word "NONE."

#### Name(s) and Address

Print your first name, middle initial, last name, and street address in the spaces provided at the top of Form 540NR.

#### Suffix

Use the Suffix field for generational name suffixes such as "SR", "JR", "III", "IV". Do not enter academic, professional, or honorary suffixes.

#### **Additional Information**

Use the Additional Information field for "In-Care-of" name and other supplemental address information only.

#### **Foreign Address**

If you have a foreign address, follow the country's practice for entering the city, county, province, state, country, and postal code, as applicable, in the appropriate boxes. **Do not** abbreviate the country name.

#### Principal Business Activity (PBA) Code

For federal Schedule C (Form 1040), Profit or Loss From Business (Sole Proprietorship) business filers, enter the numeric PBA code from federal Schedule C (Form 1040), line B.

#### Date of Birth (DOB)

Enter your DOBs (mm/dd/yyyy) in the spaces provided. If your filing status is married/RDP filing jointly or married/RDP filing separately, enter the DOBs in the same order as the names.

#### **Prior Name**

If you or your spouse/RDP filed your 2020 tax return under a different last name, write the last name **only** from the 2020 tax return.

## Social Security Number (SSN) or Individual Taxpayer Identification Number (ITIN)

Enter your SSNs in the spaces provided. If you file a joint tax return, enter the SSNs in the same order as the names.

If you do not have an SSN because you are a nonresident or a resident alien for federal tax purposes, and the Internal Revenue Service (IRS) issued you an ITIN, enter the ITIN in the space provided for the SSN.

An ITIN is a tax processing number issued by the IRS to foreign nationals and others who have a federal tax filing requirement and do not qualify for an SSN. It is a nine-digit number that always starts with the number 9.

#### **Filing Status**

#### Line 1 through Line 5 - Filing Status

Check only one box for line 1 through line 5. Enter the required additional information if you checked the box on line 3 or line 5. For filing status requirements, see page 3.

Usually, your California filing status must be the same as the filing status you used on your federal income tax return.

**Exception for Married Taxpayers Who File a Joint Federal Income Tax Return** – You may file separate California returns if either spouse was either of the following:

- An active member of the United States Armed Forces or any auxiliary military branch during 2021.
- A nonresident for the entire year and had no income from California sources during 2021.

**Caution – Community Property States:** If either spouse earned California source income while domiciled in a community property state, the community income will be split equally between the spouses. Both spouses will have California source income and they will **not** qualify for the nonresident spouse exception. For more information, get FTB Pub. 1031, Guidelines for Determining Resident Status.

If you had no federal filing requirement, use the same filing status for California you would have used to file a federal income tax return.

Registered domestic partners (RDPs) who file single for federal **must file** married/RDP filing jointly or married/RDP filing separately for California. If you are an RDP and file head of household for federal purposes, you may file head of household for California purposes only if you meet the requirements to be considered unmarried or considered not in a domestic partnership.

**Nonresident Alien** – A joint tax return may be filed if, in the case of a nonresident alien married to a United States citizen or resident, both spouses/RDPs elect to treat the nonresident alien spouse/RDP as a resident for tax purposes.

If You Filed Federal Form 1040-NR, you do not qualify to use the head of household or married/RDP filing jointly filing statuses. Instead, use single, married/RDP filing separately, or qualifying widow(er) filing status, whichever applies to you.

If You File as Head of Household, do not claim yourself or a nonrelative as the qualifying individual for head of household. Get FTB Pub. 1540, Tax Information for Head of Household Filing Status, for more information. See "Where To Get Income Tax Forms and Publications."

#### Exemptions

#### Line 6 – Can be Claimed as a Dependent

Check the box on line 6 if someone else can claim you or your spouse/RDP as a dependent on their tax return, even if they chose not to.

#### Line 7 – Personal Exemptions

Did you check the box on line 6?

No Follow the instructions on Form 540NR, line 7.

Yes Ignore the instructions on Form 540NR, line 7. Instead, enter in the box on line 7 as shown below for your filing status:

- Single or married/RDP filing separately, enter -0-.
- Head of household, enter -0-.
- Married/RDP filing jointly and both you and your spouse/RDP can be claimed as dependents, enter -0-.
- Married/RDP filing jointly and only one spouse/RDP can be claimed as a dependent, enter 1.

Do not claim this credit if someone else can claim you as a dependent on their tax return.

#### Line 8 – Blind Exemptions

The first year you claim this exemption credit, attach a doctor's statement to the back of Form 540NR indicating you or your spouse/RDP are visually impaired. If you e-file, attach any requested forms, schedules and documents according to your software's instructions. Visually impaired means not capable of seeing better than 20/200 while wearing glasses or contact lenses, or if your field of vision is not more than 20 degrees.

Do not claim this credit if someone else can claim you as a dependent on their tax return.

#### Line 9 – Senior Exemptions

If you were 65 years of age or older by December 31, 2021\*, you should claim an additional exemption credit on line 9. If you are married/or an RDP, each spouse/RDP 65 years of age or older should claim an additional credit. You may contribute all or part of this credit to the California Seniors Special Fund. See "Voluntary Contribution Fund Descriptions" for more information.

\*If your 65th birthday is on January 1, 2022, you are considered to be age 65 on December 31, 2021.

Do not claim this credit if someone else can claim you as a dependent on their tax return.

#### Line 10 – Dependent Exemptions

To claim an exemption credit for each of your dependents, you must write each dependent's first and last name, SSN or ITIN and relationship to you in the space provided. If you are claiming more than three dependents, attach a statement with the required dependent information to your tax return. The persons you list as dependents must be the same persons you listed as dependents on your federal income tax return. If you filed form FTB 3568, Alternative Identifying Information for the Dependent Exemption Credit, to qualify to claim your dependents for California purposes, the dependents you claim on your California income tax return may not match those claimed on your federal income tax return. Count the number of dependents listed and enter the total in the box on line 10. Multiply the number you entered by the pre-printed dollar amount and enter the result.

For taxable years beginning on or after January 1, 2018, taxpayers claiming a dependent exemption credit for a dependent who is ineligible for an SSN and a federal ITIN may provide alternative information to the FTB to identify the dependent.

To claim the dependent exemption credit, taxpayers complete form FTB 3568, attach the form and required documentation to their tax return, and write "no id" in the SSN field of line 10, Dependents, on Form 540NR. For each dependent being claimed that does not have an SSN and an ITIN, a form FTB 3568 must be provided along with supporting documentation. If you e-file, attach any requested forms, schedules and documents according to your software's instructions.

Taxpayers may amend their tax returns beginning with taxable year 2018 to claim the dependent exemption credit. These taxpayers should complete an amended Form 540NR, write "no id" in the SSN field on the Dependents line, and attach Schedule X. To complete Schedule X, check box m for "Other" on Part II, line 1, and write the explanation

"Claim dependent exemption credit with no id and form FTB 3568 is attached" on Part II, line 2. Make sure to attach form FTB 3568 and the required supporting documents in addition to the amended tax return and Schedule X. If taxpayers do not claim the dependent exemption credit on their original 2021 tax return, they may amend their 2021 tax return following the same procedures used to amend their previous year amended tax returns beginning with taxable year 2018. For more information, get FTB Notice 2021-01.

If your dependent child was born and died in 2021 and you do not have an SSN or an ITIN for the child, write "Died" in the space provided for the SSN and include a copy of the child's birth certificate, death certificate, or hospital records. The document must show the child was born alive. If you e-file, attach any requested forms, schedules and documents according to your software's instructions.

#### Line 11 – Exemption Amount

Add line 7 through line 10 and enter the total dollar amount of all exemptions for personal, blind, senior, and dependent.

#### **Total Taxable Income**

Refer to your completed federal income tax return to complete this section.

#### Line 12 – California Wages

Enter the total amount of your California wages from your federal Form(s) W-2, Wage and Tax Statement. This amount appears on Form W-2, box 16.

#### Line 13 – Federal Adjusted Gross Income (AGI) from federal Form 1040, 1040-SR, or 1040-NR, line 11

RDPs who file a California tax return as married/RDP filing jointly and have no RDP adjustments between federal and California, combine their individual AGIs from their federal tax returns filed with the IRS. Enter the combined AGI on Form 540NR, line 13.

RDP adjustments include but are not limited to the following:

- Transfer of property between spouses/RDPs
- Capital loss
- Transactions between spouses/RDPs
- Sale of residence
- Dependent care assistance
- Investment interest
- Qualified residence interest acquisition loan & equity loan
- Expense depreciation property limits
- Individual Retirement Account
- Interest education loan
- Rental real estate passive loss
- Rollover of publicly traded securities gain into specialized small business investment companies

RDPs filing as married/RDP filing separately, former RDPs filing single, and RDPs with RDP adjustments will use the California RDP Adjustments Worksheet in FTB Pub. 737, Tax Information for Registered Domestic Partners, or complete a federal pro forma Form 1040 or 1040-SR. Transfer the amount from the California RDP Adjustments Worksheet, line 27, column D, or federal pro forma Form 1040 or 1040-SR, line 11, to Form 540NR, line 13.

#### Line 14 – California Adjustments — Subtractions (from Schedule CA (540NR), Part II, line 27, column B)

If there are differences between your federal and California income, i.e social security, complete Schedule CA (540NR). Follow the instructions for Schedule CA (540NR). Enter the amount from Schedule CA (540NR), Part II, line 27, column B on Form 540NR, line 14.

If the amount on Schedule CA (540NR), Part II, line 27, column B is a negative number, do not transfer it to Form 540NR, line 14 as a negative number. Instead, transfer the number as a positive number to Form 540NR, line 16.

#### Line 15 - Subtotal

Subtract the amount on line 14 from the amount on line 13. Enter the result on line 15. If the amount on line 13 is less than zero, combine the amounts on line 13 and line 14 and enter the amount in parentheses. For example: "(12,325)."

#### Line 16 – California Adjustments — Additions (from Schedule CA (540NR), Part II, line 27, column C)

If there are differences between your federal and California deductions, complete Schedule CA (540NR). Follow the instructions for Schedule CA (540NR). Enter the amount from Schedule CA (540NR), Part II, line 27, column C on Form 540NR, line 16.

If the amount on Schedule CA (540NR), Part II, line 27, column C is a negative number, do not transfer it to Form 540NR, line 16 as a negative number. Instead, transfer the number as a positive number to Form 540NR, line 14.

#### Line 17 – Adjusted Gross Income From All Sources

Combine line 15 and line 16. This amount should match the amount on Schedule CA (540NR), Part II, line 27, column D.

#### Line 18 – California Itemized Deductions or California Standard Deduction

Decide whether to itemize your deductions, such as charitable contributions, medical expenses, etc., or take the standard deduction. Your California income tax will be less if you take the **larger** of your California:

- Itemized deductions (total itemized deductions allowed under California law).
- Standard deduction.

On federal tax returns, individual taxpayers who claim the standard deduction are allowed an additional deduction for net disaster losses. For California, deductions for disaster losses are only allowed for those individual taxpayers who itemized their deductions.

If married/or an RDP and filing separate Form 540NR, you and your spouse/RDP must either both itemize your deductions (even if the itemized deductions of one spouse/RDP are less than the standard deduction) or both take the standard deduction.

Also, if someone else can claim you as a dependent, you may claim the greater of the standard deduction or your itemized deductions. To figure your standard deduction, see the California Standard Deduction Worksheet for Dependents.

**Itemized Deductions** – Figure your California itemized deductions by completing Schedule CA (540NR), Part III, lines 1 through 30. Enter the result on Form 540NR, line 18.

If you did not itemize deductions on your federal income tax return but will itemize deductions for your Form 540NR, first complete federal Schedule A (Form 1040), Itemized Deductions. Then check the box on Side 4, Part III of the Schedule CA (540NR), and complete Part III. Attach both the federal Schedule A (Form 1040) and California Schedule CA (540NR) to the back of your tax return.

**Standard Deduction** – Find your standard deduction on the California Standard Deduction Chart for Most People. If you checked the box on Form 540NR, line 6, use the California Standard Deduction Worksheet for Dependents, instead.

**California Standard Deduction Chart for Most People** Do not use this chart if your parent, or someone else, can claim you (or your spouse/RDP) as a dependent on their tax return.

Your Filing Status	Enter On Line 18
1 – Single	\$4,803
2 – Married/RDP filing jointly	\$9,606
3 – Married/RDP filing separately	\$4,803
4 – Head of household	\$9,606
5 – Qualifying widow(er)	\$9,606
The California standard deduction amounts are standard deduction amounts.	e less than the federal

California Standard Deduction Worksheet for Dependents Use this worksheet only if your parent, or someone else, can claim you (or your spouse/RDP) as a dependent on their tax return. Use whole dollars only.

#### Line 19 – Taxable Income

**Capital Construction Fund (CCF)** – If you claim a deduction on your federal Form 1040 or 1040-SR, line 15 for a contribution made to a CCF set up under the Merchant Marine Act of 1936, reduce the amount you would otherwise enter on line 19 by the amount of the deduction. Next to line 19, enter "CCF" and the amount of the deduction. For more information, get federal Publication 595, Capital Construction Fund for Commercial Fishermen.

#### **California Taxable Income**

When you figure your tax, use the correct filing status and taxable income amount.

#### Line 31 – Tax



e-file and you won't have to do the math. Go to **ftb.ca.gov** and search for **efile**.

To figure your tax on the amount on line 19, use one of the following methods and check the matching box on line 31:

- **Tax Table** If your taxable income on line 19 is \$100,000 or less, use the tax table beginning on page 87. Use the correct filing status column in the tax table.
- **Tax Rate Schedules** If your taxable income on line 19 is over \$100,000, use the tax rate schedule for your filing status on page 92.
- FTB 3800 Generally, you use form FTB 3800, Tax Computation for Certain Children with Unearned Income, to figure the tax on a separate Form 540NR for your child who was age 18 and under or a student under age 24 on January 1, 2022, and who had more than \$2,200 of investment income. Attach form FTB 3800 to the child's Form 540NR.
- **FTB 3803** If, as a parent, you elect to report your child's interest and dividend income of \$11,000 or less (but not less than \$1,100) on your return, complete form FTB 3803, Parents' Election to Report Child's Interest and Dividends. File a separate form FTB 3803 for each child whose income you elect to include on your Form 540NR. Add the amount of tax, if any, from each form FTB 3803, line 9, to the amount of your tax from the tax table or tax rate schedules and enter the result on Form 540NR, line 31. Attach form(s) FTB 3803 to your return.

To prevent possible delays in processing your tax return or refund, enter the correct tax amount on this line. To automatically figure your tax or to verify your tax calculation, use our online tax calculator. Go to **ftb.ca.gov/tax-rates**.

#### Line 32 - CA Adjusted Gross Income

Complete Schedule CA (540NR), Part IV, line 1 to determine your California adjusted gross income. Follow the instructions for

Schedule CA (540NR). Enter on Form 540NR, line 32 the amount from Schedule CA (540NR), Part IV, line 1.

#### Line 36 – CA Tax Rate

In this computation, the FTB rounds the tax rate to four digits after the decimal. If your computation is different, you may receive a notice due to the difference in rounding. Contact us at 800.852.5711 if you disagree with this notice.

#### Line 38 – CA Exemption Credit Percentage

Divide the California Taxable Income (line 35) by Total Taxable Income (line 19). This percentage does not apply to the Nonrefundable Renter's Credit, Nonrefundable Child and Dependent Care Expenses Credit, Other State Tax Credit, or credits that are conditional upon a transaction occurring wholly within California. **If more than 1, enter 1.0000.** 

#### Line 39 – CA Prorated Exemption Credits

Use your exemption credits to reduce your tax. If your federal AGI on line 13 is more than the amount listed below for your filing status, your credits will be limited.

	Is Form 540NR,
If your filing status is:	line 13 more than:
Single or married/RDP filing separately	\$212,288
Married/RDP filing jointly or qualifying widow(er) .	\$424,581
Head of household	
Yes Complete the AGI Limitation Worksheet below.	

**No** Multiply line 11 by line 38.

	AGI Limitation Worksheet Use whole dollars only
a b c d	Enter the amount from Form 540NR, line 13 a Enter the amount for your filing status on line b: • Single or married/RDP filing separately \$212,288 • Married/RDP filing jointly or qualifying widow(er) \$424,581 • Head of household \$318,437 Subtract line b from line a
e f	Multiply line d by \$6 eAdd the numbers from the boxes on Form 540NR, line 7, line 8, and line 9 (not the dollar amounts) f
g h	Multiply line e by line f
i j	Subtract line g from line h. If zero or less enter -0 i Enter the number from the box on Form 540NR, line 10 (not the dollar amount)
k I	Multiply line e by line j
m	Subtract line k from line I. If zero or less, enter -0 m
n O	Add line i and line m. Enter the result heren Multiply the amount on line n by the CA Exemption Credit Percentage on Form 540NR, line 38. Enter the result here and on Form 540NR, line 39o
lino	41 – Tax from Schedule G-1 and Form FTB 5870A

#### Line 41 – Tax from Schedule G-1 and Form FTB 5870A

If you received a qualified lump-sum distribution in 2021 and you were born before January 2, 1936, get California Schedule G-1, Tax on Lump-Sum Distributions, to figure your tax by special methods that may result in less tax. Attach Schedule G-1 to your tax return.

If you received accumulation distributions from foreign trusts or from certain domestic trusts, get form FTB 5870A, Tax on Accumulation Distribution of Trusts, to figure the additional tax. Attach form FTB 5870A to your tax return.

To get these forms, see "Order Forms and Publications."

#### **Special Credits and Nonrefundable Credits**

A variety of California tax credits are available to reduce your tax if you qualify. To figure and claim most special credits, you must complete a separate form or schedule and attach it to your Form 540NR. The Credit Chart on page 23 describes the credits and provides the name, credit code, and number of the required form or schedule. Many credits are limited to a certain percentage or a certain dollar amount. In addition, the total amount you may claim for all credits is limited by tentative minimum tax (TMT); go to Box A to see if your credits are limited.

If you are not claiming any other special credits go to line 50 and line 61 to see if you qualify for the Nonrefundable Child and Dependent Care Expenses Credit or the Nonrefundable Renter's Credit.

Box	Box A – Did you complete federal Schedule C, D, E, or F and claim or receive any of the following (Note: If your business gross receipts are less than \$1,000,000 from all trades or businesses, you do not have to report alternative minimum tax (AMT). For more information, see line 71 instructions.):				
<ul> <li>Accelerated depreciation in excess of straight-line</li> <li>Intangible drilling costs</li> <li>Depletion</li> <li>Circulation expenditures</li> <li>Research and experimental expenditures</li> <li>Mining exploration/development costs</li> <li>Amortization of pollution control facilities</li> <li>Income/loss from tax shelter farm activities</li> <li>Income from long-term contracts using the percentage completion method</li> <li>Pass-through AMT adjustment from an estate or trust reported on Schedule K-1 (541)</li> </ul>					
	<ul><li>Yes Get and complete Schedule P (540NR). See "Order Forms and Publications."</li><li>No Go to Box B.</li></ul>				
	<ul> <li>B - Did you claim or receive any of the following:</li> <li>Investment interest expense</li> <li>Income from incentive stock options in excess of the amount reported on your return</li> <li>Income from installment sales of certain property</li> <li>Yes Get and complete Schedule P (540NR). See "Order Forms and Publications."</li> <li>No Go to Box C.</li> </ul>				
Sing Mar Mar	Is Form 540NR, <b>C</b> – If your filing status is: line 17 more than: gle or head of household				
	<ul> <li>Yes Get and complete Schedule P (540NR). See "Order Forms and Publications."</li> <li>Your credits are not limited.</li> </ul>				

## Line 50 – Nonrefundable Child and Dependent Care Expenses Credit — Code 232

Claim this credit if you paid someone to care for your qualifying child under the age of 13, other dependent who is physically or mentally incapable of caring for him or herself, or spouse/RDP if physically or mentally incapable of caring for him or herself. To claim this credit, your federal AGI must be \$100,000 or less. Complete and attach form

.02

FTB 3506, Child and Dependent Care Expenses Credit. See "Where To Get Income Tax Forms and Publications."

The care must have been provided in California. You must have California-sourced income (wages earned working in California or self-employment income from California business activities).

A servicemember's active duty military pay is considered earned income, regardless of whether the servicemember is domiciled in California. Get FTB Pub. 1032, Tax Information for Military Personnel, for more information.

Schedule P (540NR) – If you need to complete Schedule P (540NR) and you claim any of the credits on line 51 through line 53, do not enter an amount on line 51 through line 53. Instead, enter the total amount of these credits from Schedule P (540NR), Part III, Section B1, line 12 through line 14, on Form 540NR, line 55. Do not follow the instructions for line 55. Write "Schedule P (540NR)" to the left of the amount entered on line 55.

#### Line 51 – Credit for Joint Custody Head of Household — Code 170

You may not claim this credit if you used the head of household, married/RDP filing jointly, or the qualifying widow(er) filing status.

Claim the credit if unmarried and not an RDP at the end of 2021 (or if married/or an RDP, you lived apart from your spouse/RDP for all of 2021 and you used the married/RDP filing separately filing status); and if you furnished more than one-half the household expenses for your home that also served as the main home of your child, step-child, or grandchild for at least 146 days but not more than 219 days of your taxable year. If the child is married/or an RDP, you must be entitled to claim a dependent exemption for the child.

Also, the custody arrangement for the child must be part of a decree of dissolution or legal separation or part of a written agreement between the parents where the proceedings have been initiated, but a decree of dissolution or legal separation has not yet been issued.

#### If your Federal AGI is more than \$212,288, subtract line n from the AGI Limitation Worksheet on page 12 from line 31 of the Form 540NR and enter this amount on line 1 of the worksheet below to calculate your credit.

Use the worksheet below to figure this credit using whole dollars only:

1.	Subtract line 11 from line 31 on Form 540NR
	and enter the result here 1
2.	Enter the amount from Form 540NR, line 41 2
3.	Add line 1 and line 2
4.	Credit percentage — 30%
5.	Credit amount. Multiply line 3 by line 4. Enter on this
	line the result or \$513, whichever is less. Enter this
	amount on Form 540NR, line 51 5

If you qualify for both the Credit for Joint Custody Head of Household and the Credit for Dependent Parent, you are only allowed to claim one or the other, not both. Select the credit that will allow the maximum benefit.

#### Line 52 – Credit for Dependent Parent — Code 173

You may not claim this credit if you used the single, head of household, qualifying widow(er), or married/RDP filing jointly filing status.

Claim this credit only if all of the following apply:

- You were married/or an RDP at the end of 2021 and you used the married/RDP filing separately filing status.
- Your spouse/RDP was not a member of your household during the last six months of the year.
- You furnished over one-half the household expenses for your dependent mother's or father's home, whether or not she or he lived in your home.

To figure the amount of this credit, use the worksheet for the Credit for Joint Custody Head of Household, on this page.

On the last line of the worksheet, enter the result or \$513, whichever is less. Enter this amount on Form 540NR, line 52.

If you qualify for both the Credit for Joint Custody Head of Household and the Credit for Dependent Parent, you are only allowed to claim one or the other, not both. Select the credit that will allow the maximum benefit.

#### Line 53 – Credit for Senior Head of Household — Code 163 Claim this credit if you:

- Were 65 years of age or older on December 31, 2021\*,
- Qualified as a head of household in 2019 or 2020 by providing a • household for a qualifying individual who died during 2019 or 2020. Did not have adjusted gross income over \$83,039 for 2021.
- \*If your 65th birthday is on January 1, 2022, you are considered to be age 65 on December 31, 2021.

If you meet all the conditions listed, you do not need to qualify to use the head of household filing status for 2021 in order to claim this credit.

Use the worksheet below to figure this credit using whole dollars only:

- Enter the amount from Form 540NR, line 19..... 1
- Credit amount. Multiply line 1 by line 2. 3. Enter on this line the result or \$1,565, whichever is less. Enter this amount on Form 540NR, line 53 ..... 3

Line 54 and Line 55 – Credit Percentage and Credit Amount If you claimed credits on line 51, line 52, or line 53, complete the worksheet below to compute your credit percentage and the allowable prorated credit to enter on line 55 using whole dollars only. If you completed Schedule P (540NR), see the instructions above the line 51 instructions.

#### Part I – Credit Percentage

1. Enter the percentage amount from line 38 here and on Form 540NR, line 54. If more than 1, enter 1.0000 ..... 1

#### Part II – Credit Amount

#### Credit for Joint Custody Head of Household

- 4. Enter the lesser of the amount from line 3 or \$513 .... 4 **Credit for Dependent Parent**
- 5. Enter the amount from Form 540NR, line 52 . . . . . 5 \_\_\_\_\_ 8. Enter the lesser of the amount on line 7 or \$513 ......8 **Credit for Senior Head of Household** 9. Enter the amount from Form 540NR, line 53 . . . . . 9
- 12. Enter the lesser of the amount on line 11 or \$1,565 . . 12

#### **Total Prorated Credits**

13. Add line 4, line 8, and line 12. Enter the result here and on Form 540NR, line 55. . . . . . . . . . 13

#### Line 58 through Line 60 – Additional Special Credits

A code identifies each credit. To claim only one or two credits, enter the credit name, code, and amount of the credit on line 58 and line 59.

To claim more than two credits, use Schedule P (540NR), Part III. Get Schedule P (540NR) instructions, "How to Claim Your Credits."

Important: Attach Schedule P (540NR) and any required supporting schedules or statements to your Form 540NR.

**Carryovers:** If you claim a credit with carryover provisions and the amount of the credit available this year exceeds your tax, carry over any excess credit to future years until the credit is used (unless the carryover period is a fixed number of years). If you claim a credit carryover for an expired credit, use form FTB 3540, Credit Carryover and Recapture Summary, to figure the amount of the credit.

#### Credit for Child Adoption Costs — Code 197

For the year in which an adoption decree or an order of adoption is entered (e.g. adoption is final), claim a credit for 50% of the cost of adopting a child who was **both**:

- A citizen or legal resident of the United States
- In the **custody** of a California public agency or a California political subdivision

Treat a prior unsuccessful attempt to adopt a child (even when the costs were incurred in a prior year) and a later successful adoption of a different child as one effort when computing the cost of adopting the child. Include the following costs if directly related to the adoption process:

- · Fees for Department of Social Services or a licensed adoption agency
- Medical expenses not reimbursed by insurance
- Travel expenses for the adoptive family

#### Note:

- This credit does not apply when a child is adopted from another country or another state, or who was not in the custody of a California public agency or a California political subdivision.
- Any deduction for the expenses used to claim this credit must be reduced by the amount of the child adoption costs credit claimed.

Use the following worksheet to figure this credit **using whole dollars only**. If more than one adoption qualifies for this credit, complete a separate worksheet for each adoption. The maximum credit is limited to \$2,500 per minor child.

1. Enter qualifying costs for the child	
2. Credit percentage — 50%	.50
3. Credit amount. Multiply line 1 by line 2.	
Do not enter more than \$2,500	

Your allowable credit is limited to \$2,500 for 2021. You may carryover the excess credit to future years until the credit is used.

#### Line 61 – Nonrefundable Renter's Credit

If you paid rent for at least six months in 2021 on your principal residence located in California you may qualify to claim the nonrefundable renter's credit which may reduce your tax. Complete the qualification record on page 21.

#### Line 63

Subtract the amount on line 62 from the amount on line 42. Enter the result on line 63. If the amount on line 62 is more than the amount on line 42, enter -0-.

#### **Other Taxes**

Attach the specific form or statement required for each item below.

#### Line 71 – Alternative Minimum Tax (AMT)

If you claim certain types of deductions, exclusions, and credits, you may owe AMT if your total income is more than:

- \$104,094 married/RDP filing jointly or qualifying widow(er)
- \$78,070 single or head of household
- \$52,044 married/RDP filing separately

A child under age 19 or a student under age 24 may owe AMT if the sum of the amount on line 19 (taxable income) and any preference items listed on Schedule P (540NR) and included on the return is more than the sum of \$7,850 and the child's earned income.

AMT income does not include income, adjustments, and items of tax preference related to any trade or business of a qualified taxpayer who has gross receipts, less returns and allowances, during the taxable year of less than \$1,000,000 from **all** trades or businesses.

Get Schedule P (540NR) for more information. See "Where To Get Income Tax Forms and Publications."

#### Line 72 – Mental Health Services Tax

If your taxable income or nonresident CA source taxable income is more than \$1,000,000, compute the Mental Health Services tax **using whole dollars only**:

	CA Taxable income from Form 540NR, line 35	
2.	Less	\$( <u>1,000,000)</u>
3.	Subtotal	
4.	Tax rate – 1%4	.01
5.	Mental Health Services Tax – Multiply line 3 by line 4. Enter this amount here and on Form 540NR,	
	line 72	

#### Line 73 – Other Taxes and Credit Recapture

If you received an early distribution of a qualified retirement plan and were required to report additional tax on your federal tax return, you may also be required to report additional tax on your California tax return. Get form FTB 3805P, Additional Taxes on Qualified Plans (Including IRAs) and Other Tax-Favored Accounts. If required to report additional tax, report it on line 73 and write "FTB 3805P" to the left of the amount.

In general, California conforms to federal law for income received under IRC Section 409A on a nonqualified deferred compensation (NQDC) plan and discounted stock options and stock appreciation rights. Income received under IRC Section 409A is subject to an additional 5% tax plus interest. Include the additional tax, if any, on line 73. Write "NQDC" on the dotted line to the left of the amount.

If you owe interest on deferred tax from installment obligations, include the additional tax, if any, in the amount you enter on line 73. Write "IRC Section 453A interest" and the amount on the dotted line to the left of the amount on line 73.

If you used form(s):

- FTB 3531, California Competes Tax Credit Enter only the recaptured amount used. Get the instructions for form FTB 3531, Part III, Credit Recapture, for more information.
- FTB 3540, Credit Carryover and Recapture Summary
- FTB 3554, New Employment Credit

Include the additional tax for credit recapture, if any, on line 73. Write the form number on the dotted line to the left of the amount on line 73.

#### Line 74 – Excess Advance Premium Assistance Subsidy (APAS) Repayment

Enter your excess APAS repayment amount from form FTB 3849, line 29.

You may have to repay excess APAS even if someone else enrolled you, your spouse, or your dependent in coverage purchased through Covered California (Marketplace). In that case, another individual may have received form FTB 3895 for the coverage.

You also may have to repay excess APAS if you enrolled an individual in coverage through the Marketplace, you don't claim the individual as a dependent on your return, and no one else claims that individual as a dependent. For more information, get the instructions for form FTB 3849 and FTB Pub 3849A.

#### **Payments**

Before you begin this section, have the following federal Form(s) available:

- W-2, Wage and Tax Statement
- W-2G, Certain Gambling Winnings
- 1099-DIV, Dividends and Distributions
- 1099-INT, Interest Income
- 1099-MISC, Miscellaneous Information
- 1099-NEC, Nonemployee Compensation

- 1099-OID, Original Issue Discount
- 1099-R, Distributions from Pensions, Annuities, Retirement or Profit-Sharing Plans, IRAs, Insurance Contracts, etc.

Also, have your California Form(s) 592-B, Resident and Nonresident Withholding Tax Statement, and 593, Real Estate Withholding Statement, available.

If you received wages and do not have a federal Form W-2, see page 24, Frequently Asked Questions, Question 2.

#### Line 81 - California Income Tax Withheld

Enter the total California income tax withheld from your federal Form(s):

- W-2, box 17
- W-2G, box 15
- 1099-DIV, box 15
- 1099-INT, box 17
- 1099-MISC, box 15
- 1099-NEC, box 5
- 1099-0ID, box 14
   1000 D, box 14
- 1099-R, box 14

Do not include city, local, or county tax withheld, tax withheld by other states, or nonconsenting nonresident (NCNR) member's tax from Schedule K-1 (568), line 15e. Do not include nonresident or real estate withholding from Form(s) 592-B or 593, on this line as withholding. For more information, see instructions for line 83. If you had California tax withheld and did not receive Form(s) W-2 or 1099, contact the entity that paid the income.

If you received Form(s) 1099-DIV, 1099-INT, 1099-MISC, 1099-NEC, 1099-OID, or 1099-R showing California income tax withheld, include in the total on line 81 the amount(s) withheld and attach a copy of the Form(s) 1099 to the lower front of your tax return.

Generally, tax should not be withheld on federal Form 1099-MISC or Form 1099-NEC. If you want to pre-pay tax on income reported on federal Form 1099-MISC or Form 1099-NEC, use Form 540-ES, Estimated Tax for Individuals.

#### Line 82 – 2021 CA Estimated Tax and Other Payments Enter the total of any:

- California estimated tax payments you made using 2021
- Form 540-ES, electronic funds withdrawal, Web Pay, or credit card.
  Overpayment from your 2020 California income tax return that you applied to your 2021 estimated tax.
- Payment you sent with form FTB 3519, Payment for Automatic Extension for Individuals.
- California estimated tax payments made on your behalf by an estate or trust on Schedule K-1 (541) or an S corporation on Schedule K-1(100S).

If you are including NCNR tax, write "LLC" on the dotted line to the left of the amount on line 82, and attach Schedule K-1 (568) with the amount of the NCNR tax claimed. The LLC's return must be filed before an individual member's account can be credited. If you e-file, attach any requested forms, schedules and documents according to your software's instructions.

If you and your spouse/RDP paid joint estimated taxes but are now filing separate income tax returns, either of you may claim the entire amount paid, or each may claim part of the joint estimated tax payments. If you want the estimated tax payments to be divided, notify the FTB before you file the tax returns so the payments can be applied to the proper account. The FTB will accept in writing, any divorce agreement (or court-ordered settlement) or a statement showing the allocation of the payments along with a notarized signature of both taxpayers.

Send statements to:

JOINT ESTIMATE CREDIT ALLOCATION MS F283 TAXPAYER SERVICES CENTER FRANCHISE TAX BOARD PO BOX 942840 SACRAMENTO CA 94240-0040 To view payments made or get your current account balance, go to **ftb.ca.gov** and login or register for MyFTB.

If you or your spouse/RDP made separate estimated tax payments, but are now filing a joint income tax return, add the amounts you each paid. Attach a statement to the front of your Form 540NR explaining that payments were made under both SSNs. If you e-file, attach any requested forms, schedules and documents according to your software's instructions.

You do not have to make estimated tax payments if you are a nonresident or new resident of California in 2022 and did not have a California tax liability in 2021.

#### Line 83 – Withholding (Form 592-B and/or 593)

If you were a nonresident who received California source income or sold California real estate, enter the total California tax withheld from your Form(s) 592-B and 593. Attach a copy of Form(s) 592-B and 593 to the lower front of Form 540NR, Side 1.

If your filing status changed after escrow closed and before filing your California tax return, please contact us at 888.792.4900, prior to filing your California tax return, for instructions on how to claim your withholding credit.

Do not include withholding from other forms on this line. Do not include NCNR member's tax from Schedule K-1 (568), line 15e as withholding; see instructions for line 82.

#### Line 84 - Excess California SDI (or VPDI) Withheld

You may be entitled to claim a credit for excess State Disability Insurance (SDI) or Voluntary Plan Disability Insurance (VPDI) if you meet **all** of the following conditions:

- You had two or more California employers during 2021.
- You received more than \$128,298 in gross wages from California sources.
- The amounts of SDI (or VPDI) withheld appear on your federal Form(s) W-2. Be sure to attach your Form(s) W-2 to your Form 540NR.

If SDI (or VPDI) was withheld from your wages by a single employer, at a rate of more than 1.20% of your gross wages, you may not claim excess SDI (or VPDI) on your Form 540NR. Contact the employer for a refund.

To determine the amount to enter on line 84, complete the Excess SDI (or VPDI) Worksheet below. If married/RDP filing jointly, figure the amount of excess SDI (or VPDI) separately for each spouse/RDP.

#### Excess SDI (or VPDI) Worksheet Use whole dollars only.

Follow the instructions below to figure the amount of excess SDI to enter on Form 540NR, line 84. If you are married/or an RDP and file a joint tax return, you must figure the amount of excess SDI (or VPDI) separately for each spouse/RDP.

1. Add amounts of SDI (or VPDI) withheld shown on your federal Forms W-2.       Image: Comparison of the state of the sta			You	Spouse/
3. Excess SDI (or VPDI) withheld. Subtract line 2 from line 1. Enter the results here. Combine the amounts on line 3 and enter the total, in <b>whole dollars only</b> , on line 84.3	1.	shown on your federal Forms W-2.		RDP
line 2 from line 1. Enter the results here. Combine the amounts on line 3 and enter the total, in <b>whole dollars only</b> , on line 84 . 3	2.	2021 SDI (or VPDI) limit 2	\$1,539.58	\$1,539.58
If zero or less, enter -0- on line 84.	3.	line 2 from line 1. Enter the results here. Combine the amounts on line 3 and enter		
		If zero or less, enter -0- on line 84.		

#### Line 85 - Earned Income Tax Credit (EITC)

Enter your Earned Income Tax Credit from form FTB 3514, California Earned Income Tax Credit, line 22.

#### Line 86 – Young Child Tax Credit (YCTC)

Enter your Young Child Tax Credit from form FTB 3514, line 30.

Т

Vour

#### Line 87 – Net Premium Assistance Subsidy (PAS)

Enter your net PAS amount from form FTB 3849, line 26.

#### Line 88

For the Claim of Right credit, follow the reporting instructions in Schedule CA (540NR), Part III, line 16 under the Claim of Right.

**Claim of Right:** If you are claiming the tax credit on your California tax return, include the amount of the credit in the total for this line. Write in "IRC 1341" and the amount of the credit to the left of the amount column.

To determine if you are entitled to this credit, refer to your prior year California Form 540NR or Schedule CA (540NR), column E, to verify the amount was included in your CA taxable income. If the amount repaid under a "Claim of Right" was not originally taxed by California, you are not entitled to claim the credit.

#### **ISR Penalty**

#### Line 91 - Individual Shared Responsibility (ISR) Penalty

Check the box on Form 540NR, line 91, if you, your spouse/RDP (if filing a joint return), and anyone you can or do claim as a dependent had minimum essential coverage (also referred to as qualifying health care coverage) that covered all of 2021. Medicare Part A or C qualifies as minimum essential coverage. If you check the box on Form 540NR, line 91, you do not owe the individual shared responsibility penalty and do not need to file form FTB 3853. For more information, get form FTB 3853.

If you and your household did not have full-year health care coverage, then go to form FTB 3853 to determine if you have an individual shared responsibility penalty. Enter your individual shared responsibility penalty from form FTB 3853, Part IV, line 1.

#### **Overpaid Tax or Tax Due**

To avoid a delay in the processing of your tax return, enter the correct amounts on line 101 through line 104.

#### Line 101 – Overpaid Tax

If the amount on line 92 is more than the amount on line 75, subtract the amount on line 75 from the amount on line 92. Enter the result on line 101. Your payments and credits are more than your tax.

**Refund Intercept** – The FTB administers the Interagency Intercept Collection (IIC) program on behalf of the State Controller's Office. The IIC program intercepts (offsets) refunds when individuals and business entities owe delinquent debts to government agencies including the IRS and California colleges. All refunds are subject to interception. The FTB only intercepts the amount owed.

Refunds from joint tax returns may be applied to the debts of the taxpayer or spouse/RDP. After all tax liabilities are paid, any remaining credit will be applied to requested voluntary contributions, if any, and the remainder will be refunded.

If the debt was previously paid to the requestor and the FTB also intercepted the refund, any overpayment will be refunded by the agency that received the funds.

## For more information, go to **ftb.ca.gov** and search for **interagency intercept collection**.

#### Line 102 – Amount You Want Applied to Your 2022 Estimated Tax

Apply all or part of the amount on line 101 to your estimated tax for 2022. Enter on line 102 the amount of line 101 you want applied to 2022.

An election to apply an overpayment against estimated tax is binding. Once the election is made, the overpayment cannot be applied to a deficiency after the due date of the tax return.

#### Line 103 - Overpaid Tax Available This Year

If you entered an amount on line 102, subtract it from the amount on line 101. Enter the result on line 103. You may have this entire amount refunded to you or make contributions to the California Seniors Special

Fund or make other voluntary contributions from this amount. If you make a contribution, skip line 104 and go to the instructions for contributions.

#### Line 104 – Tax Due

If the amount on line 92 is less than the amount on line 75, subtract the amount on line 92 from the amount on line 75. Enter the result on line 104. Your tax is more than your payments and credits.

There is a penalty for not paying enough tax during the year. You may have to pay a penalty if:

- The tax due on line 104 is \$500 or more (\$250 or more if married/RDP filing separately).
- The amount of state income tax withheld on line 81 is less than 90% of the amount of your total tax on line 75.

If you owe a penalty, the FTB will figure the penalty and send you a bill.

#### **Contributions**

You can make voluntary contributions to the funds listed on Side 4. See "Voluntary Contributions Fund Descriptions" for more information.

You may also contribute any amount to the State Parks

**Protection Fund/Parks Pass Purchase**. To receive a single annual park pass, your contribution must equal or exceed \$195. When applicable, the FTB will forward your name and address from your tax return to the Department of Parks and Recreation (DPR) who will issue a single Vehicle Day Use Annual Pass to you. Only one pass will be provided per tax return. You may contact DPR directly to purchase additional passes. If there is an error on your tax return in the computation of total contributions or if we disallow the contribution you requested because there is no credit available for the tax year, your name and address will **not** be forwarded to DPR. Any contribution less than \$195 will be treated as a voluntary contribution and may be deducted as a charitable contribution. For more information, go to **parks.ca.gov/annualpass/** or email **info@parks.ca.gov**.

#### Code 400 – Contribution to California Seniors Special Fund

If you and/or your spouse/RDP are 65 years of age or older and claim the Senior Exemption Credit on line 9, you may make a combined total contribution of up to \$258 or \$129 per spouse/RDP. Contributions entered on code 400 will be distributed to The Area Agency on Aging Council of California (TACC) to provide advice on and sponsorship of Senior Citizen issues. Any excess contributions not required by TACC will be distributed to senior citizen service organizations throughout California for meals, adult day care, and transportation.

Use the worksheet below to figure your contribution:

- If you contribute, enter \$129; if you and your spouse/RDP contribute, enter \$258.....1
   Enter the ratio from Form 540NR, line 38 .....2

You may contribute any amount up to the amount on line 3. Enter your contribution on the line for code 400.

#### Line 120 – Total Contributions

Add amounts in code 400 through code 446. Enter the result on line 120.

#### **Amount You Owe**

Add or subtract correctly to figure the amount you owe.

#### Line 121 – Amount You Owe

If you did not enter an amount on line 120, enter the amount from line 104 on line 121. This is the amount you owe with your Form 540NR.

If you entered an amount on line 120, add that amount to the amount on line 104. Enter the result on line 121. This is the amount you owe with your Form 540NR.

If you have an amount on line 103 and line 120, subtract line 120 from line 103. If line 120 is more than line 103 enter the difference on line 121.

To avoid a late filing penalty, file your Form 540NR by the extended due date even if unable to pay the amount you owe.

**Mandatory Electronic Payments** – You are required to remit all your payments electronically once you make an estimate or extension payment exceeding \$20,000 or you file an original return with a total tax liability over \$80,000. Once you meet this threshold, all subsequent payments regardless of amount, tax type, or taxable year must be remitted electronically. The first payment that would trigger the mandatory e-pay requirement does not have to be made electronically. Individuals that do not send the payment electronically will be subject to a 1% noncompliance penalty.

You can request a waiver from mandatory e-pay if one or more of the following is true:

- You have not made an estimated tax or extension payment in excess of \$20,000 during the current or previous taxable year.
- Your total tax liability reported for the previous taxable year did not exceed \$80,000.
- The amount you paid is not representative of your total tax liability.

For more information or to obtain the waiver form, go to **ftb.ca.gov/e-pay**. Electronic payments can be made using Web Pay on the FTB's website, electronic funds withdrawal (EFW) as part of the e-file tax return, or your credit card.

#### **Payment Options**

- Electronic Funds Withdrawal Instead of paying by check or money order, you may use this convenient option if you e-file. Provide your bank information, amount you want to pay, and the date you want the balance due to be withdrawn from your account. Your tax preparation software will offer this option.
- Web Pay Pay the amount you owe using our secure online payment service. Go to **ftb.ca.gov/pay** for more information.
- Credit Card Whether you e-file or file by mail, you can use your Discover, MasterCard, Visa, or American Express card to pay your personal income taxes. If you pay by credit card, do not mail form FTB 3519 to us. Call 800.272.9829 or go to the ACI Payments, Inc. (formerly Official Payments) website at officialpayments.com, and use the jurisdiction code 1555. ACI Payments, Inc. charges a convenience fee for using this service.
- Check or Money Order Using black or blue ink, make your check or money order payable to the "Franchise Tax Board." Do not send cash or other items of value (such as stamps, lottery tickets, foreign currency, and gift cards). Write your SSN or ITIN and "2021 Form 540NR" on the check or money order. Enclose, but do not staple, your payment with your return.

Make all checks or money orders payable in U.S. dollars and drawn against a U.S. financial institution. **Do not** combine your 2021 tax payment and any 2022 estimated tax payment in the same check. Prepare two separate checks and mail each in a separate envelope.

If you e-filed your tax return, mail your check or money order with form FTB 3582, Payment Voucher for Individual e-filed Returns. **Do not** mail a copy of your e-filed tax return.

A penalty may be imposed if your check is returned by your bank for insufficient funds.

If you enter an amount on line 122 or line 123, see the instructions for line 124 for information about how to prepare your check or money order.

**Paying by Credit Card** – Whether you e-file or file by mail, use your Discover, MasterCard, Visa, or American Express card to pay your personal income taxes (tax return balance due, extension payment, estimated tax payment, or tax due with bill notice). **There is a convenience fee for this service.** This fee is paid directly to ACI Payments, Inc. based on the amount of your tax payment.

#### **Convenience Fee**

• 2.30% of the tax amount charged (rounded to the nearest cent)

#### • Minimum fee: \$1

#### Example:

Tax Payment = \$753.56 Convenience Fee = \$17.33

#### When will my payments be effective?

Your payment is effective on the date you charge it.

#### What if I change my mind?

If you pay your tax liability by credit card and later reverse the credit card transaction, you may be subject to penalties, interest, and other fees imposed by the FTB for nonpayment or late payment of your tax liability.

#### How do I use my credit card to pay my income tax bill?

Once you have determined the type of payment and how much you owe, the following information is needed:

- Your Discover, MasterCard, Visa, or American Express card
- Credit card number
- Expiration date
- Amount you are paying
   Your and your spouse's (BDP's SSN or ITI
- Your and your spouse's/RDP's SSN or ITIN
- First 4 letters of your and your spouse's/RDP's last name
- Taxable year
- Home phone number (including area code)
- ZIP code for address where your monthly credit card bill is sent
- FTB Jurisdiction Code: 1555

Go to the ACI Payments, Inc. website at **officialpayments.com** and select **Payment Center**, or call 800.2PAY.TAX or 800.272.9829 and follow the recorded instructions. ACI Payments, Inc. provides customer assistance at 877.297.7457 Monday through Friday, 5:00 a.m. to 5:00 p.m. PST. ACI Payments, Inc. will tell you the convenience fee before you complete your transaction. Decide whether to complete the transaction at that time.

Payment Date : \_\_\_\_\_ Confirmation Number:

If you cannot pay the full amount or can only make a partial payment for the amount shown on Form 540NR, line 121, see the information regarding installment payments in Question 4 of the "Frequently Asked Questions" included in this booklet.

#### **Interest and Penalties**

If you file your tax return or pay your tax after the original due date, you may owe interest and penalties on the tax due.

Do not reduce the amount on line 101 or increase the amount on line 104 by any penalty or interest amounts. Enter on Form 540NR, line 122 the amount of interest and penalties.

#### Line 122 – Interest and Penalties

**Interest** – Interest will be charged on any late filing or late payment penalty from the original due date of the return to the date paid. In addition, if other penalties are not paid within **15** days, interest will be charged from the date of the billing notice until the date of payment. Interest compounds daily and the interest rate is adjusted twice a year. The FTB website has a chart of interest rates in effect since 1976. Go to **ftb.ca.gov** and search for **interest rates**.

Late Filing of Tax Return – If you do not file your tax return by October 17, 2022, you will incur a late filing penalty plus interest from the original due date of the tax return. The maximum total penalty is 25% of the tax not paid if the tax return is filed after October 17, 2022. The minimum penalty for filing a tax return more than 60 days late is \$135 or 100% of the balance of tax due, whichever is less.

**Late Payment of Tax** – If you fail to pay your total tax liability by April 18, 2022, you will incur a late payment penalty plus interest. The penalty is 5% of the tax not paid when due plus 1/2% for each month, or part of a month, the tax remains unpaid. We may waive the late payment penalty based on reasonable cause. Reasonable cause is presumed when 90% of the tax shown on the return is paid by the original due date of the return. However, the imposition of interest is mandatory. If, after April 18, 2022, you find that your estimate of tax due was too low, pay the additional tax as soon as possible to avoid or minimize further accumulation of penalties and interest.

**Other Penalties** – We may impose other penalties if a payment is returned for insufficient funds. We may also impose penalties for negligence, substantial understatement of tax, and fraud.

#### Line 123 – Underpayment of Estimated Tax

You may be subject to an estimated tax penalty if any of the following is true:

- Your withholding and credits are less than 90% of your current tax year liability.
- Your withholding and credits are less than 100% of your prior year tax liability (110% if AGI is more than \$150,000 or \$75,000 if married/RDP filing separately).
- You did not pay enough through withholding to keep the amount you owe with your tax return under \$500 (\$250 if married/RDP filing separately).
- You did not make the required estimate payments, if you pay an installment after the date it is due, or if you underpay any installment, a penalty may be assessed on the portion of estimated tax that was underpaid from the due date of the installment to the date of payment or the due date of your return, whichever is earlier. Get the 2021 form FTB 5805, Underpayment of Estimated Tax by Individuals and Fiduciaries, for more information.

The FTB can figure the penalty for you when you file your tax return and send you a bill.

Is line 104 less than \$500 (\$250 if married/RDP filing separately)?

Yes Stop. You may not be subject to an estimated payment penalty. No Continue. You may be subject to an estimated payment penalty.

Is line 104 less than 10% of the amount on line 63 (excluding the tax on lump-sum distributions on line 41)?

Yes Stop. You may not be subject to an estimated payment penalty.

No You may be subject to an estimated payment penalty, get form FTB 5805 (or form FTB 5805F, Underpayment of Estimated Tax by Farmers and Fishermen).

The underpayment of estimated tax penalty shall not apply to the extent the underpayment of an installment was created or increased by any provision of law that is chaptered during and operative for the taxable year of the underpayment. To request a waiver of underpayment of estimated tax penalty, get form FTB 5805 or form FTB 5805F. See "Where To Get Income Tax Forms and Publications."

If you complete one of these forms, enter the amount of the penalty on line 123 and check the correct box on line 123. Complete and attach the form if you claim a waiver, use the annualized income installment method, or pay tax according to the schedule for farmers and fishermen, even if no penalty is owed.

See "Important Dates" for more information on estimated tax payments and how to avoid the underpayment penalty.

#### Line 124 – Total Amount Due

Is there an amount on line 121?

**Yes** Add line 121, line 122, and line 123. Enter the result on line 124. For payment options, see line 121 instructions.

No Go to line 125.

Make all checks or money orders payable in U.S. dollars and drawn against a U.S. financial institution.

#### **Refund and Direct Deposit**

#### Line 125 – Refund or No Amount Due

Did you report amounts on line 120, line 122, or line 123?

- **No** Enter the amount from line 103 on line 125. This is your refund amount. If it is less than \$1, attach a written statement to your Form 540NR requesting the refund.
- Yes Combine the amounts from line 120, line 122, and line 123. If the result is:

- More than line 103, subtract line 103 from the sum of line 120, line 122, and line 123 and enter the result on line 124. This is your total amount due. For payment options, see line 121 instructions.
- Less than line 103, subtract the sum of line 120, line 122, and line 123 from line 103 and enter the result on line 125. This is your refund amount.

#### Line 126 and Line 127 – Direct Deposit of Refund

Direct deposit is safe and convenient. To have your refund directly deposited into your bank account, fill in the account information on Form 540NR, Side 5, line 126 and line 127. Fill in the routing and account numbers and indicate the account type. Verify routing and account numbers with your financial institution. **Do not** attach a voided check or deposit slip. See the illustration on this page.

Individual taxpayers may request that their refund be electronically deposited into more than one checking or savings account. This allows more options for managing your refund. For example, you can request part of your refund go to your checking account to use now and the rest to your savings account to save for later.

The routing number must be nine digits. The first two digits must be 01 through 12 or 21 through 32. On the sample check, the routing number is 250250025. The account number can be up to 17 characters and can include numbers and letters. Include hyphens but omit spaces and special symbols. On the sample check, the account number is 202020.

Check the appropriate box for the type of account. Do not check more than one box for each line.

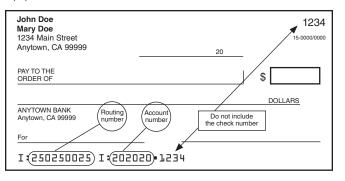
Enter the portion of your refund you want directly deposited into each account. Each deposit must be at least \$1. When filing an original return, the total of line 126 and line 127 must equal the total amount of your refund on line 125. If line 126 and line 127 do not equal line 125, the FTB will issue a paper check.

When filing an amended return, only complete the amended Form 540NR through line 125. Next complete the California Schedule X. The amount from Schedule X, line 11 is your additional refund amount. This amount will be carried over to your amended Form 540NR and will be entered on line 126 and line 127. The total of the amended Form 540NR, line 126 and line 127 must equal the total amount of your refund on Schedule X, line 11. If the total of the amended Form 540NR, line 126 and line 127 do not equal Schedule X, line 11, the FTB will issue a paper check.

Adjusted Refunds – If there is a change made to your refund, you will still receive your refund via direct deposit. For more information on direct deposit of adjusted refunds, go to **ftb.ca.gov** and search for **direct deposit**.

**Caution:** Check with your financial institution to make sure your deposit will be accepted and to get the correct routing and account numbers. The FTB is not responsible for a lost refund due to incorrect account information entered by you or your representative.

Prior to depositing the refund, the FTB may first verify with your financial institution that the name on the account you designated to receive the direct deposit refund matches the name provided on the tax return. Some financial institutions will not allow a joint refund to be deposited to an individual account. If the direct deposit is rejected, the FTB will issue a paper check.



**Direct Deposit for ScholarShare 529 College Savings Plans** – If you have a ScholarShare 529 College Savings Plan account maintained by the ScholarShare Investment Board, you may have your refund directly deposited to your ScholarShare account. Please visit **scholarshare529.com** for instructions.

#### **Sign Your Tax Return**

Sign your tax return in the designated space on Form 540NR, Side 5. If you file a joint tax return, your spouse/RDP must also sign it.

Include your preferred phone number and email address in case the FTB needs to contact you regarding your tax return. By providing this information, the FTB will be able to provide you better customer service.

Joint Tax Return – If you file a joint tax return, both you and your spouse/RDP are generally responsible for the tax and any interest or penalties due on the tax return. This means that if one spouse/RDP does not pay the tax due, the other spouse/RDP may have to pay the tax due. See "Innocent Joint Filer Relief" under Additional Information section for more information.

**Paid Preparer's Information** – If you pay a person to prepare your Form 540NR, that person must sign and complete the area at the bottom of Side 5 including an identification number. The IRS requires a paid tax preparer to get and use a preparer tax identification number (PTIN). If the preparer has a federal employer identification number (FEIN), it should be entered only in the space provided. A paid preparer must give you a copy of your tax return to keep for your records.

**Third Party Designee** – If you want to allow your preparer, a friend, family member, or any other person you choose to discuss your 2021 tax return with the FTB, check the "Yes" box in the signature area of your tax return. Also, print the designee's name and telephone number.

If you check the "Yes" box, you, and your spouse/RDP if filing a joint tax return, are authorizing the FTB to call the designee to answer any questions that may arise during the processing of your tax return. You are also authorizing the designee to:

- Give the FTB any information that is missing from your tax return.
- Call the FTB for information about the processing of your tax return or the status of your refund or payments.
- Receive copies of notices or transcripts related to your tax return, upon request.
- Respond to certain FTB notices about math errors, offsets, and tax return preparation.

You are not authorizing the designee to receive any refund check, bind you to anything (including any additional tax liability), or otherwise represent you before the FTB. If you want to expand or change the designee's authorization, go to **ftb.ca.gov/poa**.

The authorization will automatically end no later than the due date (without regard to extensions) for filing your 2022 tax return. This is April 15, 2023, for most people. If you wish to revoke the authorization before it ends, notify us by telephone at 800.852.5711 or by writing to Franchise Tax Board, PO Box 942840, Sacramento, CA 94240-0040, include your name, SSN, and the designee's name.

**Power of Attorney** – If another person prepared your tax return, he or she is not automatically granted access to your tax information in future dealings with us. At some point, you may wish to designate someone to act on your behalf in matters related or unrelated to this tax return (e.g., an audit examination). To protect your privacy, you must submit to us a legal document called a "Power of Attorney" (POA) authorizing another person to discuss or receive personal information about your income tax records.

#### For more information, go to ftb.ca.gov/poa.

**Check Your Social Security Number (or ITIN)** – Verify that you have written your social security number (or ITIN) in the spaces provided at the top of Form 540NR. If you file a joint tax return, verify that you and your spouse's/RDP's numbers are entered in the same order as your names.

#### **Filing Your Tax Return**

**Important:** Attach a copy of your federal income tax return, and all supporting federal forms and schedules to the back of Form 540NR.

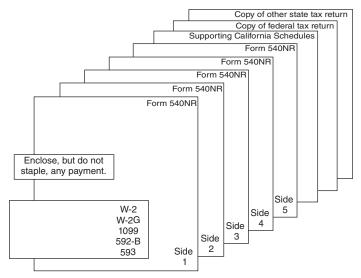
Federal Form(s) W-2, W-2G, and 1099, and CA Form(s) 592-B, and 593. Attach all the Form(s) W-2 and W-2G you received to the lower front of your tax return. Also, attach any Form(s) 1099, 592-B, and 593 showing California income tax withheld.

If you do not receive your Form(s) W-2 by January 31, 2022, contact your employer or go to **ftb.ca.gov** and login or register for MyFTB. Only your employer can issue or correct a Form W-2. If you cannot get a copy of your Form W-2, complete form FTB 3525, Substitute for Form W-2, Wage and Tax Statement, or Form 1099-R. See "Where To Get Income Tax Forms and Publications."

If you forget to send your Form(s) W-2 or any other withholding form(s) with your income tax return, do not send it separately, or with another copy of your tax return. Wait until the FTB requests it from you.

#### **Assembling Your Tax Return**

Assemble your tax return in the order shown below.



 ${\rm Caution:}$  Form 540NR has five sides. If filing Form 540NR, you must file all five sides with the FTB.

#### **Mailing Your Tax Return**

If you owe, mail your tax return to: FRANCHISE TAX BOARD PO BOX 942867

PO BOX 942867 SACRAMENTO CA 94267-0001

If you have a refund, or if no amount due, mail your tax return to:

FRANCHISE TAX BOARD PO BOX 942840 SACRAMENTO CA 94240-0001

# Visit our website:

## **Nonrefundable Renter's Credit Qualification Record**



e-file and skip this page! The tax software product you use to e-file will help you find out if you qualify for this credit and will figure the correct amount of the credit automatically. Go to **ftb.ca.gov** to check your e-file options.

If you were a resident of California for at least six months in 2021 and paid rent on property in California, which was your principal residence, you may qualify for a credit that you can use to reduce your tax. Answer the questions below to see if you qualify. For purposes of California income tax, references to a spouse, husband, or wife also refer to a California Registered Domestic Partner (RDP), unless otherwise specified. When we use the initials RDP, they refer to both a California registered domestic "partner" and a California registered domestic "partnership," as applicable. For more information on RDPs, get FTB Pub. 737. **Do not mail this record. Keep with your tax records.** 

1. Were you a resident of California for at least six full months of the tax year in 2021?         Military personnel. If you are not a legal resident of California, you do not qualify for this credit. Your spouse/RDP may claim up to a maximum of \$60 if he or she was a resident during 2021, and is otherwise qualified.         YES. Go to question 2.       NO. Stop here. You do not qualify for this credit.										
<ul> <li>2. Is your adjusted gross income from all sources on your Form 540NR, line 17:</li> <li>\$45,448 or less if single or married/RDP filing separately</li> <li>\$90,896 or less if married/RDP filing jointly, head of household, or qualifying widow(er)?</li> <li>YES. Go to question 3.</li> <li>NO. Stop here. You do not qualify for this credit.</li> </ul>										
3. Did you pay rent, for at least half of 2021, on property (including a mobile home that you owned on rented land) in California, which was your principal residence? YES. Go to question 4. NO. Stop here. You do not qualify for this credit.										
4. Can you be claimed as a dependent by a parent, foster parent, legal guardian, or any other person in 2021?         NO. Go to question 6.         YES. Go to question 5.										
5. For more than half the year in 2021, did you live in the home of the person who can claim you as a dependent? NO. Go to question 6. YES. Stop here. You do not qualify for this credit.										
<ul> <li>6. Was the property you rented exempt from property tax in 2021?</li> <li>You do not qualify for this credit if, for more than half of the year, you rented property that was exempt from property taxes. Exempt property includes most government-owned buildings, church-owned parsonages, college dormitories, and military barracks. However, if you or your landlord paid possessory interest taxes for the property you rented, then you may claim this credit.</li> <li>NO. Go to question 7.</li> </ul>										
<ul> <li>7. Did you claim the homeowner's property tax exemption anytime during 2021?</li> <li>You do not qualify for this credit if you or your spouse/RDP received a homeowner's property tax exemption at any time during the year. However, if you lived apart from your spouse/RDP for the entire year and your spouse/RDP received a homeowner's property tax exemption for a separate residence, then you may claim this credit if you are otherwise qualified.</li> <li>NO. Go to question 8.</li> <li>YES. If your filing status is single or married/RDP filing sparately, stop here, you do not qualify for this credit. If your filing status is married/RDP filing jointly, go to question 9.</li> </ul>										
8. Were you single in 2021?         YES. Go to question 11.										
<ul> <li>9. Did your spouse/RDP claim the homeowner's property tax exemption anytime during 2021?</li> <li>You do not qualify for this credit if you or your spouse/RDP received a homeowner's property tax exemption at any time during the year. However, if you lived apart from your spouse/RDP for the entire year and your spouse/RDP received a homeowner's property tax exemption for a separate residence, then you may claim this credit if you are otherwise qualified.</li> <li>NO. Go to question 11.</li> <li>YES. If both you and your spouse/RDP claimed the homeowner's property tax exemption, stop here, you do not qualify for this credit. Otherwise, go to question 10.</li> </ul>										
10. Did you and your spouse/RDP maintain separate residences for the entire year in 2021?         YES. Go to question 11.										
11. Use the following chart to find the amount of your credit based on the number of full months you were a resident of and rented property in California in 2021. Enter the amount on the line below. If married/RDP filing jointly where one spouse/RDP claimed the homeowner's property tax exemption and both spouses/RDPs lived apart for the entire year, enter half of the amount listed on the chart for married/RDP filing jointly on the line below. Follow the instructions next to the chart.										
		1	lumbe	r of m	onths			e		
Filing status	6	7	8	9	10	11	12	\$		
Single or married/RDP filing separately	\$30	\$35	\$40	\$45	\$50	\$55	\$60	, ,	I credit you are claiming, enter the amount on	
Married/RDP filing jointly, head of household or qualifying widow(er)	\$60	\$70	\$80	\$90	\$100	\$110	File Form 540	your Form 540NR, line 61. If you are a Form 540NR filer a addition to this credit, go to th	and are claiming additional special credits in e instructions on page 12 for Form 540NR.	
Fill in the street address(es) an	d landlo	ord infor	mation	below fo	or the re	sidence	(s) you	rented in California during 2021, v	which qualified you for this credit.	
Street Address						City,	State,	and ZIP Code	Dates Rented in 2021 (Fromto)	
a										
b										
Enter the name, address, and telephone number of your landlord(s) or the person(s) to whom you paid rent for the residence(s) listed above.										
Name						Stre	et Addı	ress	City, State, ZIP Code, and Telephone Number	
a										
b										

## **Voluntary Contribution Fund Descriptions**

Make voluntary contributions of \$1 or more in whole dollar amounts to the funds listed below. To contribute to the California Seniors Special Fund, use the instructions for code 400 below. The amount you contribute either reduces your overpaid tax or increases your tax due. You may contribute only to the funds listed and cannot change the amount you contribute after you file your tax return. For more information, go to **ftb.ca.gov** and search for **voluntary contributions**.

**Code 400, California Seniors Special Fund** – If you and/or your spouse/RDP are 65 years of age or older as of January 1, 2022, and claim the Senior Exemption Credit, you may make a combined total contribution of up to \$258 or \$129 per spouse/RDP. Contributions made to this fund will be distributed to the Area Agency on Aging Councils (TACC) to provide advice on and sponsorship of Senior Citizens issues. Any excess contributions not required by TACC will be distributed to senior citizen service organizations throughout California for meals, adult day care, and transportation.

**Code 401, Alzheimer's Disease and Related Dementia Voluntary Tax Contribution Fund** – Contributions will be used to provide grants to California scientists to study Alzheimer's disease and related disorders. This research includes basic science, diagnosis, treatment, prevention, behavioral problems, and caregiving. With almost 600,000 Californians living with the disease and another 2 million providing care to a loved one with Alzheimer's, our state is in the early stages of a major public health crisis. Your contribution will ensure that Alzheimer's disease receives the attention, research, and resources it deserves. For more information, go to **cdph.ca.gov** and search for **Alzheimer**.

**Code 403, Rare and Endangered Species Preservation Voluntary Tax Contribution Program** – Contributions will be used to help protect and conserve California's many threatened and endangered species and the wild lands that they need to survive, for the enjoyment and benefit of you and future generations of Californians.

**Code 405, California Breast Cancer Research Voluntary Tax Contribution Fund** – Contributions will fund research toward preventing and curing breast cancer. Breast cancer is the most common cancer to strike women in California. It kills 4,000 California women each year. Contributions also fund research on prevention and better treatment, and keep doctors up-to-date on research progress. For more information about the research your contributions support, go to **cbcrp.org**. Your contribution can help make breast cancer a disease of the past.

**Code 406, California Firefighters' Memorial Voluntary Tax Contribution Fund** – Contributions will be used for the repair and maintenance of the California Firefighters' Memorial on the grounds of the State Capitol, ceremonies to honor the memory of fallen firefighters and to assist surviving loved ones, and for an informational guide detailing survivor benefits to assist the spouses/RDPs and children of fallen firefighters.

**Code 407, Emergency Food for Families Voluntary Tax Contribution Fund** – Contributions will be used to help local food banks feed California's hungry. Your contribution will fund the purchase of much-needed food for delivery to food banks, pantries, and soup kitchens throughout the state. The State Department of Social Services will monitor its distribution to ensure the food is given to those most in need.

**Code 408, California Peace Officer Memorial Foundation Voluntary Tax Contribution Fund** – Contributions will be used to preserve the memory of California's fallen peace officers and assist the families they left behind. Since statehood, over 1,300 courageous California peace officers have made the ultimate sacrifice while protecting law-abiding citizens. The non-profit charitable organization, California Peace Officers' Memorial Foundation, has accepted the privilege and responsibility of maintaining a memorial for fallen officers on the State Capitol grounds. Each May, the Memorial Foundation conducts a dignified ceremony honoring fallen officers and their surviving families by offering moral support, crisis counseling, and financial support that includes academic scholarships for the children of those officers who have made the supreme sacrifice. On behalf of all of us and the law-abiding citizens of California, thank you for your participation.

**Code 410, California Sea Otter Voluntary Tax Contribution Fund** – The California Coastal Conservancy and the Department of Fish and Wildlife will each be allocated 50% of the contributions. Contributions allocated to the California Coastal Conservancy will be used for research, science, protection, projects, or programs related to the Federal Sea Otter Recovery Plan or improving the nearshore ocean ecosystem, including, program activities to reduce sea otter mortality. Contributions allocated to the Department of Fish and Wildlife will be used to establish a sea otter fund within the department's index coding system for increased investigation, prevention, and enforcement action.

**Code 413, California Cancer Research Voluntary Tax Contribution Fund** – Contributions will be used to conduct research relating to the causes, detection, and prevention of cancer and to expand community-based education on cancer, and to provide prevention and awareness activities for communities that are disproportionately at risk or afflicted by cancer.

**Code 422, School Supplies for Homeless Children Voluntary Tax Contribution Fund** – Contributions will be used to provide school supplies and health-related products to homeless children.

**Code 423, State Parks Protection Fund/Parks Pass Purchase** – Contributions will be used for the protection and preservation of California's state parks and for the cost of a Vehicle Day Use Annual Pass valid at most park units where day use fees are collected. The pass is not valid at off-highway vehicle units, or for camping, oversized vehicle, extra vehicle, per-person, or supplemental fees. If a taxpayer's contribution equals or exceeds \$195, the taxpayer will receive a single Vehicle Day Use Annual Pass. Amounts contributed in excess of the parks pass cost may be deducted as a charitable contribution for the year in which the voluntary contribution is made. Any contribution less than \$195 will be treated as a voluntary contribution and may be deducted as a charitable contribution. For more information, go to **parks.ca.gov/annualpass/** or email **info@parks.ca.gov**.

Code 424, Protect Our Coast and Oceans Voluntary Tax Contribution Fund – Contributions will be used to provide grants to community organizations working to protect, restore, and enhance the California coast and ocean. Contributions will support shoreline cleanups, habitat restoration, coastal access improvements, and ocean education programs.

**Code 425, Keep Arts in Schools Voluntary Tax Contribution Fund** – Contributions will be used by the Arts Council for the allocation of grants to individuals or organizations administering arts programs for children in preschool through 12th grade.

**Code 431, Prevention of Animal Homelessness and Cruelty Voluntary Tax Contribution Fund** – Contributions will be used to provide funding to programs designed to prevent and eliminate animal homelessness and cruelty, research that explores novel approaches to preventing and eliminating pet homelessness, and the prevention, investigation, and prosecution of animal cruelty and neglect.

**Code 438, California Senior Citizen Advocacy Voluntary Tax Contribution Fund** – Contributions will be used to conduct the sessions of the California Senior Legislature and to support its ongoing activities on behalf of older persons.

**Code 439, Native California Wildlife Rehabilitation Voluntary Tax Contribution Fund** – Contributions will be used to support the recovery and rehabilitation of injured, sick, or orphaned native wildlife, and conservation education.

**Code 440, Rape Kit Backlog Voluntary Tax Contribution Fund** – Contributions will be used for DNA testing in the processing of rape kits.

**Code 443, Schools Not Prisons Voluntary Tax Contribution Fund** – Contributions will be used to fund academic and career readiness programs that seek to break the school-to-prison pipeline.

**Code 444, Suicide Prevention Voluntary Tax Contribution Fund** – Contributions will be used to fund crisis center programs designed to provide suicide prevention services.

**Code 445**, **Mental Health Crisis Prevention Voluntary Tax Contribution Fund** – Contributions will be used to fund the Crisis Intervention Team program that trains peace officers to assist and engage safely with persons living with mental illness.

**Code 446**, **California Community and Neighborhood Tree Voluntary Tax Contribution Fund** – Contributions will be used to support the Department of Forestry and Fire Protection's grant program for urban forest management activities under the California Urban Forestry Act of 1978. This program focuses on bringing trees to communities that are disadvantaged or lack government infrastructure needed to enter into and support urban tree planting and care agreements.

## **CREDIT CHART**

Credit Name	Code	Description				
California Competes Tax – FTB 3531	233	The credit, which is allocated and certified by the California Competes Tax Credit Committee, is available for businesses that want to come to California or to stay and grow in California. Website: <b>business.ca.gov</b>				
California Motion Picture and Television Production – FTB 3541	223	For taxable years beginning on or after January 1, 2011, the <b>original</b> credit is allocated and certified by the California Film Commission, and is available for qualified production expenditures attributable to a qualified motion picture, an independent film, or a TV series that relocates to California. Website: <b>film.ca.gov</b>				
Child Adoption Costs – Worksheet on page 14	197	50% of qualified costs in the year an adoption is ordered				
Child and Dependent Care Expenses – FTB 3506 See the instructions on page 12	232	Similar to the federal credit except that the California credit amount is based on a specified percentage of the federal credit.				
College Access Tax – FTB 3592	235	The credit, which is allocated and certified by the California Educational Facilities Authority, is available for taxpayers who contribute to the College Access Tax Credit Fund. Website: <b>treasurer.ca.gov/cefa</b>				
Dependent Parent – See page 13	173	Must use married/RDP filing separately status and have a dependent parent				
Disabled Access for Eligible Small Business – FTB 3548	205	Similar to the federal credit but limited to \$125 based on 50% of qualified expenditures that do not exceed \$250				
Donated Agricultural Products Transportation – FTB 3547	204	50% of the costs paid or incurred for the transportation of agricultural products donated to nonprofit charitable organizations				
Earned Income Tax – FTB 3514	None	This refundable credit is similar to the federal Earned Income Credit (EIC) but with different income limitations.				
Young Child Tax – FTB 3514	None	This refundable credit is available to taxpayers who also qualify for the CA Earned Income Tax Credit (EITC) and who have at least one qualifying child who is younger than six years old as of the last day of the taxable year.				
Enhanced Oil Recovery – FTB 3546	203	One third of the similar federal credit and limited to qualified enhanced oil recovery projects located within California.				
Joint Custody Head of Household – Worksheet on page 13	170	30% of tax up to \$513 for taxpayers who are single or married/RDP filing separately, who have a child and meet the support test				
Low-Income Housing – FTB 3521	172	Similar to the federal credit but limited to low-income housing in California				
Main Street Small Business Tax II – FTB 3866	241	The credit is available to qualified small business employers that received a tentative credit reservation from the California Department of Tax and Fee Administration (CDTFA).				
Natural Heritage Preservation – FTB 3503	213	55% of the fair market value of any qualified contribution of property donated to the state, any local government, or any nonprofit organization designated by a local government.				
New California Motion Picture and Television Production – FTB 3541	237	For taxable years beginning on or after January 1, 2016, the new credit is allocated and certified by the California Film Commission, and is available for qualified production expenditures attributable to a qualified motion picture, an independent film, or a TV series that relocates to California. Website: <b>film.ca.gov</b>				
New Donated Fresh Fruits or Vegetables – FTB 3814	238	15% of the qualified value of the donated fresh fruits, vegetables, or other qualified donated items made to California food banks, based on weighted average wholesale price				
New Employment – FTB 3554	234	The credit is available for a taxpayer that hires a full-time employee and pays or incurs wages in a designated census tract or economic development area, and receives a <b>tentative credit reservation</b> for that full-time employee.				
Nonrefundable Renter's – See page 21	None	For California residents who paid rent for their principal residence for at least 6 months in 2021 and whose AGI does not exceed a certain limit				
Other State Tax – Schedule S	187	Net income tax paid to another state or a U.S. possession on income also taxed by California				
Pass-Through Entity Elective Tax – FTB 3804-CR	242	For taxable years beginning on or after January 1, 2021, and before January 1, 2026, California allows a credit against the personal income tax to a taxpayer, other than a partnership, that is a partner, shareholder, or member of a qualified entity that elects to pay the elective tax.				
Prior Year Alternative Minimum Tax – FTB 3510	188	Must have paid alternative minimum tax in a prior year and have no alternative minimum tax liability in 2021				
Prison Inmate Labor – FTB 3507	162	10% of wages paid to prison inmates				
Program 3.0 California Motion Picture and Television Production – FTB 3541	239	For taxable years beginning on or after January 1, 2020, the <b>newest</b> credit is allocated and certified by the California Film Commission, and is available for qualified production expenditures attributable to a qualified motion picture, an independent film, or a TV series that relocates to California. Website: <b>film.ca.gov</b>				
Research – FTB 3523	183	Similar to the federal credit but limited to costs for research activities in California				
Senior Head of Household – Worksheet on page 13	163	2% of taxable income up to \$1,565 for seniors who qualified for head of household in 2019 or 2020 and whose qualifying individual died during 2019 or 2020				
Repealed Credits: The expiration dates for the credits if you have an unused carryover av and Credit Limitations – Nonreside carryover to future years. For EZ, L	The expiration dates for the credits listed below have passed. However, these credits had carryover provisions. You may claim these credits only if you have an unused carryover available from prior years. If you are not required to complete Schedule P (540NR), Alternative Minimum Tax and Credit Limitations – Nonresidents or Part-Year Residents, get form FTB 3540, Credit Carryover and Recapture Summary, to figure your credit carryover to future years. For EZ, LAMBRA, MEA or TTA credit carryovers, get form FTB 3805Z, form FTB 3807, form FTB 3808, or form FTB 3809. See "Where To Get Income Tax Forms and Publications".					
		Zone Hiring				

Agricultural Products175	Enterprise Zone Hiring176	Political Contributions184
Commercial Solar Electric System	Enterprise Zone Sales or Use Tax	Recycling Equipment
Commercial Solar Energy	Environmental Tax	Residential Rental & Farm Sales
Community Development Financial Institutions	Farmworker Housing	Ridesharing171
Investment	Local Agency Military Base Recovery	Salmon & Steelhead Trout Habitat
Donated Fresh Fruits or Vegetables	Area Hiring	Restoration
Employer Childcare Contribution	Local Agency Military Base Recovery	Solar Energy
Employer Childcare Program	Area Sales or Use Tax	Solar Pump
Employee Ridesharing	Low-Emission Vehicles	Targeted Tax Area Hiring
Employer Ridesharing: Large employer 191	Main Street Small Business Tax	Targeted Tax Area Sales or Use Tax
Small employer 192	Manufacturing Enhancement Area Hiring	Water Conservation
Transit passes 193	New Jobs	Young Infant
Energy Conservation	Orphan Drug	

## **Frequently Asked Questions**

(Go to ftb.ca.gov for more frequently asked questions.)

- 1. What if I can't file by April 18, 2022, and I think I owe tax? You must pay 100% of the amount you owe by April 18, 2022, to avoid interest and penalties. If you cannot file because you have not received all your federal Form(s) W-2, estimate the amount of tax you owe by completing form FTB 3519, Payment for Automatic Extension for Individuals. Mail it to the FTB with your payment by April 18, 2022, or pay online at ftb.ca.gov/pay. Then, when you receive all your federal Forms W-2, complete and mail your tax return by October 17, 2022, (you must use Form 540NR).
- I never received a federal Form W-2. What should I do?
   If not all your federal Forms W-2 were received by January 31, 2022, contact your employer. Only an employer issues or corrects a federal Form W-2. For more information, call 800.338.0505, follow the recorded instructions and enter

code **204** when instructed. If you cannot get a copy of your federal Form W-2, complete form FTB 3525 or federal Form 1099-R. Go to **ftb.ca.gov/forms** or see "Where To Get Income Tax Forms and Publications." For online wage and withholding information, go to **ftb.ca.gov** and login or register for MyFTB.

#### 3. How can I get help?

Throughout California more than 1,200 sites provide trained volunteers offering free help during the tax filing season to persons who need to file simple federal and state income tax returns. Many military bases also provide this service for members of the U.S. Armed Forces. Go to **ftb.ca.gov** and search for **vita** to find a list of participating locations or call the FTB at 800.852.5711 to find a location near you.

## 4. What do I do if I can't pay what I owe with my 2021 tax return?

Pay as much as possible when you file your tax return. If unable to pay your tax in full with your tax return, make a request for monthly payments. However, interest accrues and an underpayment penalty may be charged on the tax not paid by April 18, 2022, even if your request for monthly payments is approved. To make monthly payments, complete form FTB 3567, Installment Agreement Request, online or mail it to the address on the form. **Do not mail it with your tax return.** 



The Installment Agreement Request might not be processed and approved until after your tax return is processed, and you may receive a bill before you receive approval of your request.

To order this form, go to **ftb.ca.gov/forms** or call 800.338.0505, follow the recorded instructions and enter code **949** when instructed.



For information on how to pay by credit card, go to **ftb.ca.gov/pay**, or call 800.338.0505, follow the recorded instructions and enter code **610** when instructed.

#### 5. Is direct deposit safe?

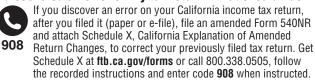
Direct deposit is safe and convenient. To have your refund directly deposited into your bank account, fill in the account information on Form 540NR, Side 5, line 126 and line 127. Fill in the routing and account numbers and indicate the account type.

#### 6. How can I check on the status of my refund?

Go to **ftb.ca.gov** and search for **refund status**. You will need your social security number (SSN) or individual taxpayer identification number (ITIN) and the refund amount from your tax return.

You can also call our automated phone service.

#### 7. I discovered an error on my tax return. What should I do?



## 8. The IRS made changes to my federal tax return. What should I do?

If your federal income tax return is examined and changed by the IRS and you owe additional tax, report these changes to the FTB within six months of the date of the final federal determination. If the changes the IRS made result in a refund due for California, claim a refund within two years of the date of the final federal determination. File an amended Form 540NR and Schedule X to correct your previously filed income tax return and mail them to the following address, as applicable:

Without payment

FRANCHISE TAX BOARD PO BOX 942840 SACRAMENTO CA 94240-0001

With payment

FRANCHISE TAX BOARD PO BOX 942867 SACRAMENTO CA 92467-0001

or send a copy of the federal changes to:

ATTN RAR/VOL MS F310 FRANCHISE TAX BOARD PO BOX 1998 RANCHO CORDOVA CA 95741-1998

or fax the information to 916.843.2269.

If you have any questions relating to the IRS audit adjustments, call 916.845.4028.

For general tax information or questions, call 800.852.5711.

Regardless of which method you use to notify the FTB, you must include a copy of the final federal determination along with all data and schedules on which the federal adjustment was based. Get FTB Pub. 1008, Federal Tax Adjustments and Your Notification Responsibilities to California, for more information. Go to **ftb.ca.gov/forms** or see "Order Forms and Publications."

File an amended Form 540NR and Schedule X only if the change affected your California tax liability.

#### 9. How long should I keep my tax information?

Requests for information from you regarding your California income tax return usually occurs within the California statute of limitations period, which is usually the later of four years from the due date of the tax return or four years from the file date of the tax return. (**Exception:** An extended statute of limitations period may apply for California or federal tax returns that are related to or subject to a federal audit.)

Keep a copy of your tax return and the records that verify the income, deductions, adjustments, or credits reported on your return. Some records should be kept longer. For example, keep property records as long as needed to figure the basis of the property or records needed to verify carryover items (i.e., net operating losses, capital losses, passive losses, casualty losses, etc.) or records needed to track deferred gains on a 1031 exchange.

## 10. I will be moving after I file my tax return. How do I notify the FTB of my new address?

Go to **ftb.ca.gov** and login or register for MyFTB or call 800.852.5711 and follow the recorded instructions to report a change of address. You may also use form FTB 3533, Change of Address for Individuals. This form is available at **ftb.ca.gov/forms.** If you change your address online or by phone, you do not need to file form FTB 3533.

After filing your tax return, report a change of address to us for up to four years, especially if you leave the state and no longer have a requirement to file a California tax return.

## 11. Are all domestic partners required to file joint or separate tax returns?

No, only domestic partners who are registered with the California Secretary of State are required to file using the married/RDP filing jointly or married/RDP filing separately filing status.

Owe Money? Web Pay lets you pay online, so you can schedule it and forget it! Go to ftb.ca.gov/pay for more information.

## **Additional Information**

#### **California Sales and Use Tax**

In general, the purchase of goods outside California that are brought into the state for storage, use, or other consumption may be subject to use tax. The use tax rate is the same as the sales tax rate in effect where the goods will be stored, used, or consumed; usually your residence address. The tax is based on the purchase price of the goods.

- If you purchased goods from an out-of-state retailer (such as a mail order firm) and sales tax would have been charged if you purchased the goods in California, you may owe the use tax on your purchase if the out-of-state retailer did not collect the California tax.
- If you traveled to a foreign country and brought goods home with you, the use tax will be based on the purchase price of the goods you listed on your U.S. Customs Declaration after deduction of the \$800 per individual exemption allowable by law within any 30-day period. This deduction does not apply to goods sent or shipped to California by common carrier.

You should report and pay your use tax directly to the California Department of Tax and Fee Administration by going to their website at **cdtfa.ca.gov**.

If you file a federal Schedule C (Form 1040), Profit or Loss From Business, with your federal income tax return and are in the business of selling tangible personal property, you may be required to obtain a seller's permit with the California Department of Tax and Fee Administration. If you do not sell tangible personal property, but you have at least \$100,000 in business gross receipts, you may be required to register with the California Department of Tax and Fee Administration to report use tax.

If you have any questions concerning the taxability of a purchase, or want information about obtaining a seller's permit, or registering to report use tax, go to the California Department of Tax and Fee Administration's website at **cdtfa.ca.gov** or call their Customer Service Center at 1.800.400.7115 (CRS:711) (for hearing and speech disabilities). Income tax information is not available at these numbers.

#### **Collection Fees**

The FTB is required to assess collection and filing enforcement cost recovery fees on delinquent accounts.

#### **Deceased Taxpayers**

A final tax return must be filed for a person who died in 2021 if a tax return normally would be required. The administrator or executor, if one is appointed, or beneficiary must file the tax return. Please print "deceased" and the date of death next to the taxpayer's name at the top of the tax return.

If you are a surviving spouse/RDP and no administrator or executor has been appointed, file a joint tax return if you did not remarry or entered into another registered domestic partnership during 2021. Indicate next to your signature that you are the surviving spouse/RDP.

You may also file a joint tax return with an administrator or executor acting on behalf of the deceased taxpayer.

If you file a tax return and claim a refund due to a deceased taxpayer, you are certifying under penalty of perjury either that you are the legal representative of the deceased taxpayer's estate (in this case, attach certified copies of the letters of administration or letters testamentary) or that you are entitled to the refund as the deceased's surviving relative or sole beneficiary under the provisions of the California Probate Code. You must also attach a copy of federal Form 1310, Statement of Person Claiming Refund Due a Deceased Taxpayer, and a copy of the death certificate when you file a tax return and claim a refund due.

#### **Innocent Joint Filer Relief**

If you file a joint tax return, both you and your spouse/RDP are generally responsible for paying the tax and any interest or penalties due on the tax return. However, you may qualify for relief of payment on all or part of the balance as an innocent joint filer. For more information, get form FTB 705, Innocent Joint Filer Relief Request, at **ftb.ca.gov/forms** or call 916.845.7072, Monday – Friday between 8 a.m. to 5 p.m., except holidays.

#### **Requesting a Copy of Your Tax Return**

The FTB keeps personal income tax returns for three and one-half years from the original due date. To obtain a copy of your tax return, write a letter or complete form FTB 3516, Request for Copy of Personal Income or Fiduciary Tax Return. In most cases, a \$20 fee is charged for each taxable year you request. However, no charge applies for victims of a designated California or federal disaster, or you request copies from a field office that assisted you in completing your tax return. See "Order Forms and Publications."

#### **Local Benefits**

You cannot deduct the amounts you pay for local benefits that apply to property in a limited area (construction of streets, sidewalks, or water and sewer systems). You must look at your real estate tax bill to determine if any nondeductible itemized charges are included in your bill. For more information, go to **ftb.ca.gov** and search for **real estate tax** or get federal Publication 17, Your Federal Income Taxes-For Individuals, Chapter 11.

#### Vehicle License Fees for Federal Schedule A

On your federal Schedule A (Form 1040), Itemized Deductions, you may deduct the California motor vehicle license fee listed on your Vehicle Registration Billing Notice from the Department of Motor Vehicles. The other fees listed on your billing notice such as registration fee, weight fee, and county fees are not deductible.

#### Voting Is Everybody's Business

To register to vote in California, you must be:

- A United States citizen and a resident of California,
- 18 years old or older on Election Day,
- Not currently in state or federal prison or on parole for the conviction of a felony, and
- Not currently found mentally incompetent to vote by a court.

Pre-register at 16. Vote at 18. Voter pre-registration is now available for 16 and 17 year olds who otherwise meet the voter registration eligibility requirements. California youth who pre-register to vote will have their registration become active once they turn 18 years old.

If you wish to receive a paper Voter Registration or Pre-Registration Application, call the California Secretary of State's Voter Hotline at **800-345-VOTE** or simply register online at **RegisterToVote.ca.gov**. For more information about how and when to register to vote, visit **sos.ca.gov/elections**.

It's Your Right . . . Register and Vote

#### If You File Electronically

If you e-file your tax return, make sure all the amounts entered on the paper copy of your California tax return are correct before you sign form FTB 8453, California e-file Return Authorization for Individuals, or form FTB 8879, California e-file Signature Authorization for Individuals. If you are requesting direct deposit of a refund, make sure that your account and routing information is correct. Your tax return can be transmitted to the FTB by your preparer or e-file service only after you sign forms FTB 8453 or FTB 8879. The preparer or e-file service must provide you with:

- A copy of forms FTB 8453 or FTB 8879.
- Any original CA Forms 592-B, 593, and federal Forms W-2, 1099-G, and other Form(s) 1099.
- A paper copy of your California tax return showing the data transmitted to the FTB.

You cannot retransmit an e-filed tax return once we have accepted the original. You can correct an error by filing an amended Form 540NR and Schedule X to correct your previously filed tax return.

## **Instructions for Filing a 2021 Amended Return**

#### **Important Information**

**Protective Claim** – If you are filing a claim for refund for a taxable year where an audit is being conducted by another state's taxing agency, litigation is pending or where a final determination by the IRS is pending, check box a for "Protective claim for refund" on Schedule X, Part II, line 1. Specify the pending litigation or reference to the federal determination on Part II, line 2 so we can properly process your claim.

**Military Compensation** – If you are filing an amended return to exclude military compensation as a result of the Servicemembers Civil Relief Act (P.L. 108-189), check box k for "Military HR 100" on Schedule X, Part II, line 1. In addition, attach a copy of your military Form W-2, Wage and Tax Statement, revised Schedule CA (540NR), and any other affected forms or schedules to your amended Form 540NR. If you are amending a taxable year for which the normal statute of limitations (SOL) has expired, attach a statement explaining why the SOL is still open. If the SOL is open because of military service in a combat zone or outside the United States, attach copies of any documents that show when you served in a combat zone or overseas. Beginning in 2009, the Military Spouses Residency Relief Act may affect the California income tax filing requirements for spouses of military personnel. For additional information, get FTB Pub. 1032, Tax Information for Military Personnel.

**Do not** attach your previously filed return to your amended return.

**Do not** file an amended return to correct your SSN, name, or address, instead, call or write us. See "Contacting the Franchise Tax Board" for more information.

**Use Tax – Do not** amend your return to correct a use tax error reported on your original tax return. Enter the amount from your original return. The California Department of Tax and Fee Administration (CDTFA) administers this tax. Refer all questions or requests relating to use tax to the CDTFA at **cdtfa.ca.gov** or call **800.400.7115**.

**Amount You Want Applied To Your 2022 Estimated Tax** – Enter zero on amended Form 540NR, line 102 and get the instructions for Schedule X for the actual amount you want applied to your 2022 estimated tax.

**Voluntary Contributions** – You cannot amend voluntary contributions. Enter the amount from your original return.

**Direct Deposit –** You can now use direct deposit on your amended return.

When filing an amended return, only complete the amended Form 540NR through line 125. Next complete the Schedule X. The amount from Schedule X, line 11 is your additional refund amount. This amount will be carried over to your amended Form 540NR and will be entered on line 126 and line 127. The total of the amended Form 540NR, line 126 and line 127 must equal the total amount of your refund on Schedule X, line 11. If the total of the amended Form 540NR, line 126 and line 127 do not equal Schedule X, line 11, the FTB will issue a paper check.

**Dependent Exemption Credit with No ID** – For taxable years beginning on or after January 1, 2018, taxpayers claiming a dependent exemption credit for a dependent who is ineligible for an SSN and a federal ITIN may provide alternative information to the FTB to identify the dependent. To claim the dependent exemption credit, taxpayers complete form FTB 3568, attach the form and required documentation to their tax return, and write "no id" in the SSN field of line 10, Dependents, on Form 540NR. For each dependent being claimed that does not have an SSN and an ITIN, a form FTB 3568 must be provided along with supporting documentation.

If you are amending a return beginning with taxable year 2018 to claim the dependent exemption credit, complete an amended Form 540NR, and write "no id" in the SSN field on the Dependents line, and attach Schedule X. To complete Schedule X, check box m for "Other" on Part II, line 1, and write the explanation "Claim dependent exemption credit with no id and form FTB 3568 is attached" on Part II, line 2. Make sure to attach form FTB 3568 and the required supporting documents in addition to the amended return and Schedule X. If you do not claim the dependent exemption credit on the original 2021 tax return, you may amend the 2021 tax return following the same procedures used to amend your previous year amended tax returns beginning with taxable year 2018. For more information, get FTB Notice 2021-01.

#### **Purpose**

Use Form 540NR to amend your original or previously filed California nonresident or part-year resident income tax return. If the FTB adjusted your return, you should use the amounts as adjusted by the FTB. Check the box at the top of Form 540NR indicating AMENDED return and follow the instructions. Submit the completed amended Form 540NR and Schedule X along with all required schedules and supporting forms.

#### When to File

Generally, if you filed federal Form 1040-X, Amended U.S. Individual Income Tax Return, file an amended California tax return within six months unless the changes do not affect your California tax liability. File an amended return only after you have filed your original or previously filed California tax return.

#### **California Statute of Limitations**

**Original tax return was filed on or before April 15th:** If you are making a claim for refund, file an amended tax return within four years from the original due date of the tax return or within one year from the date of overpayment, whichever period expires later.

Original tax return was filed within the extension period (April 15th – October 15th): If you are making a claim for refund, file an amended tax return within four years from the date the original tax return was filed or within one year from the date of overpayment, whichever period expires later.

**Original tax return was filed after October 15th:** If you are making a claim for refund, file an amended tax return within four years from the original due date of the tax return (April 15th) or within one year from the date of overpayment, whichever period expires later.

If you are filing your amended tax return after the normal statute of limitation period (four years after the due date of the original tax return), attach a statement explaining why the normal statute of limitations does not apply.

If you are filing your amended return in response to a billing notice you received, you will continue to receive billing notices until your amended tax return is accepted. You may file an informal claim for refund even though the full amount due including tax, penalty, and interest has not yet been paid. After the full amount due has been paid, you have the right to appeal to the Office of Tax Appeals at **ota.ca.gov** or to file suit in court if your claim for refund is disallowed.

To file an informal claim for refund, check box I for "Informal claim" on Schedule X, Part II, line 1 and mail the claim to:

FRANCHISE TAX BOARD PO BOX 942840 SACRAMENTO CA 94240-0040

#### **Financially Disabled Taxpayers**

The statute of limitations for filing claims for refunds is suspended during periods when a taxpayer is "financially disabled." You are considered "financially disabled" when you are unable to manage your financial affairs due to a medically determinable physical or mental impairment that is deemed to be either a terminal impairment or is expected to last for a continuous period of not less than 12 months. You **are not** considered "financially disabled" during any period that your spouse/RDP or any other person is legally authorized to act on your behalf on financial matters. For more information, get form FTB 1564, Financially Disabled – Suspension of the Statute of Limitations.

#### **Federal Notices**

If you were notified of an error on your federal income tax return that changed your AGI, you may need to amend your California income tax return for that year.

If the IRS examines and changes your federal income tax return, and you owe additional tax, report these changes to the FTB within six months. You do not need to inform the FTB if the changes do not increase your California tax liability. If the changes made by the IRS result in a refund due, you must file a claim for refund within two years. Use an amended Form 540NR and Schedule X to make any changes to your California income tax returns previously filed.

Include a copy of the final federal determination, along with all underlying data and schedules that explain or support the federal adjustment.

**Note:** Most penalties assessed by the IRS also apply under California law. If you are including penalties in a payment with your amended tax return, see Schedule X, line 8a instructions.

#### **Children With Investment Income**

If your child was required to file form FTB 3800, Tax Computation for Certain Children with Unearned Income, and your taxable income has changed, review your child's tax return to see if you need to file an amended tax return. Get form FTB 3800 for more information.

#### **Contacting the Franchise Tax Board**

If you have not received a refund within six months of filing your amended return, do not file a duplicate amended return for the same year. For information on the status of your refund, you may write to:

FRANCHISE TAX BOARD PO BOX 942840 SACRAMENTO CA 94240-0040

For telephone assistance, see General Phone Service on page 95.

#### **Filing Status**

Your filing status for California must be the same as the filing status you used on your federal income tax return, unless you are in a RDP. If you are an RDP and file single for federal, you must file married/RDP filing jointly or married/RDP filing separately for California. If you entered into a same-sex marriage, your filing status for California would generally be the same as the filing status that was used for federal. If you are a same-sex married individual or an RDP and file head of household for federal, you may file head of household for California only if you meet the requirements to be considered unmarried or considered not in a registered domestic partnership.

**Exception for Filing a Separate Tax Return** – A married couple who filed a joint federal tax return may file separate state tax returns if either spouse was either of the following:

- An active member of the United States armed forces (or any auxiliary military branch) during the year being amended.
- A nonresident for the entire year and had no income from California sources during the year being amended.

**Changing Your Filing Status** – If you changed your filing status on your federal amended tax return, also change your filing status for California unless you meet one of the exceptions listed above.

**Married/RDP Filing Jointly to Married/RDP Filing Separately** – You cannot change from married/RDP filing jointly to married/RDP filing separately after the due date of the tax return.

**Exception:** A married couple who meets the "Exception for Filing a Separate Tax Return" shown above may change from joint to separate tax returns after the due date of the tax return.

Filing Separate Tax Returns to Married/RDP Filing Jointly – If you or your spouse/RDP (or both of you) filed a separate tax return, you generally can change to a joint tax return any time within four years from the original due date of the separate tax return(s). To change to a joint tax return, you and your spouse/RDP must have been legally married or an RDP on the last day of the taxable year.

To amend from separate tax returns to a joint tax return, follow Form 540NR instructions to complete only one amended tax return. Both you and your spouse/RDP must sign the amended joint tax return.

# Visit our website:

# Visit our website:

# Visit our website:

## 2021 Instructions for Schedule CA (540NR)

References in these instructions are to the Internal Revenue Code (IRC) as of January 1, 2015, and the California Revenue and Taxation Code (R&TC).

#### What's New

**Reporting Requirements** – For taxable years beginning on or after January 1, 2021, taxpayers who benefited from the exclusion from gross income for the Paycheck Protection Program (PPP) loans forgiveness, other loan forgiveness, the Economic Injury Disaster Loan (EIDL) advance grant, restaurant revitalization grant, or shuttered venue operator grant, and related eligible expense deductions under the federal Coronavirus Aid, Relief and Economic Security (CARES) Act, Paycheck Protection Program and Health Care Enhancement Act, Paycheck Protection Program Flexibility Act of 2020, the American Rescue Plan Act (ARPA) of 2021, or the Consolidated Appropriations Act (CAA), 2021, should file form FTB 4197, Information on Tax Expenditure Items, as part of the Franchise Tax Board's (FTB) annual reporting requirement. For more information, get form FTB 4197.

American Rescue Plan Act (ARPA) of 2021 – The ARPA was enacted on March 11, 2021. In general, California Revenue and Taxation Code (R&TC) does not conform to the changes. California taxpayers continue to follow the Internal Revenue Code (IRC) as of the specified date of January 1, 2015, with modifications.

**COBRA Premium Assistance** – The ARPA allows an exclusion from gross income for COBRA premium assistance subsidies received by eligible individuals for the COBRA coverage period beginning on April 1, 2021, and ending on September 30, 2021. California law does not conform to this federal provision. For more information, see Schedule CA (540NR) specific line instructions in Part II, Section B, line 8z.

**Employer-Provided Dependent Care Assistance Exclusion** – California conforms to the employer-provided dependent care assistance exclusion from gross income as of the specified date of January 1, 2015, without any modifications. The ARPA of 2021 enacted on March 11, 2021, temporarily increases the amount of the exclusion from gross income from \$5,000 to \$10,500 (and half of that amount for married filing separate) for employer-provided dependent care assistance. CA law does not conform to this change under the federal ARPA. For more information, see Schedule CA (540NR) specific line instructions in Part II, Section A, line 1.

**Expanded Definition of Qualified Higher Education Expenses** – For taxable years beginning on or after January 1, 2021, California law conforms to the expanded definition of qualified higher education expenses associated with participation in a registered apprenticeship program and payment on the principal or interest of a qualified education loan under the federal Further Consolidated Appropriations Act, 2020.

**Consolidated Appropriations Act (CAA), 2021 –** The CAA, 2021, was enacted on December 27, 2020. In general, the R&TC does not conform to the changes under the act. California taxpayers continue to follow the IRC as of the specified date of January 1, 2015, with modifications. California law **does not** conform to the following federal provisions under the CAA, 2021:

- Increased limitations and carryovers for charitable contributions that were made during 2020 and 2021.
- Exclusion from gross income of emergency financial aid grants made on or after March 27, 2020.
- Temporary elimination of the 50% limitation on the deduction of expenses for food or beverages provided by a restaurant that are paid or incurred after December 31, 2020, and before January 1, 2023.
- Temporary special rules for health and dependent care Flexible Spending Arrangements

**California Venues Grant** – For taxable years beginning on or after September 1, 2020, and before January 1, 2030, California law allows an exclusion from gross income for grant allocations received by a taxpayer pursuant to the California Venues Grant Program that is administered by the Office of Small Business Advocate (CalOSBA). For more information, see R&TC Section 17158 and Schedule CA (540NR) specific line instructions in Part II, Section B, line 8z.

**California Microbusiness COVID-19 Relief Grant** – For taxable years beginning on or after January 1, 2020, and before January 1, 2023, California law allows an exclusion from gross income for grant allocations received by a taxpayer pursuant to the California Microbusiness COVID-19 Relief Program that is administered by CalOSBA. Federal law has no similar exclusion. For more information, see Schedule CA (540NR) specific line instructions in Part II, Section B, line 8z.

**Other Loan Forgiveness** – For taxable years beginning on or after January 1, 2019, California law allows an exclusion from gross income for borrowers of forgiveness of indebtedness described in

Section 1109(d)(2)(D) of the CARES Act as stated by section 278, Division N of the federal CAA, 2021. The CAA, 2021, allows deductions for eligible expenses paid for with covered loan amounts. California law conforms to this federal provision, with modifications. For California purposes, these deductions generally do not apply to an ineligible entity. "Ineligible entity" means a taxpayer that is either a publicly-traded company or does not meet the 25% reduction from gross receipts requirements under Section 311 of the CAA, 2021. For more information, see Schedule CA (540NR) specific line instructions in Part II, Section B, line 3 or go to **ftb.ca.gov** and search for **AB 80**.

Shuttered Venue Operator Grant – For taxable years beginning on or after January 1, 2019, California law allows an exclusion from gross income for amounts awarded as a shuttered venue operator grant under the CAA, 2021. The CAA, 2021, allows deductions for eligible expenses paid for with grant amounts. California law conforms to this federal provision, with modifications. For California purposes, these deductions do not apply to an ineligible entity. "Ineligible entity" means a taxpayer that is either a publicly-traded company or does not meet the 25% reduction from gross receipts requirements under Section 311 of Division N of the CAA, 2021. For more information, see Schedule CA (540NR) specific line instructions in Part II, Section B, line 3, or R&TC Section 17158.3.

**Income Exclusion for Rent Forgiveness** – For taxable years beginning on or after January 1, 2020, and before January 1, 2025, gross income shall not include a tenant's rent liability that is forgiven by a landlord or rent forgiveness provided through funds grantees received as a direct allocation from the Secretary of the Treasury based on the federal CAA, 2021. For more information, see Schedule CA (540NR) specific line instructions in Part II, Section B, line 8z.

**Moving Expense Deduction** – For taxable years beginning on or after January 1, 2021, taxpayers should file California form FTB 3913, Moving Expense Deduction, to claim moving expense deductions. Attach the completed form FTB 3913 to Form 540NR, California Nonresident or Part-Year Resident Income Tax Return. For more information, see Schedule CA (540NR) specific line instructions in Part II, Section C, line 14, and get form FTB 3913.

**Paycheck Protection Program (PPP) Loans Forgiveness** – For taxable years beginning on or after January 1, 2019, California law allows an exclusion from gross income for covered loan amounts forgiven under the federal CARES Act, Paycheck Protection Program and Health Care Enhancement Act, Paycheck Protection Program Flexibility Act of 2020, or the CAA, 2021. However, the Paycheck Protection Program Extension Act extends the covered period of the PPP to June 30, 2021. California law does not conform to this extension and does not allow an exclusion from gross income for PPP loans forgiven due to the extended covered period after March 31, 2021 to June 30, 2021. For more information, see specific line instructions for Schedule CA (540NR) in Part II, Section B, line 3.

Also, the ARPA expands PPP eligibility to include "additional covered nonprofit entities" which includes certain Code 501(c) nonprofit organizations and Internet-only news publishers and Internet-only periodical publishers. California law does not conform to this expansion of PPP eligibility. For more information, see specific line instructions for Schedule CA (540NR) in Part II, Section B, line 3.

The CAA, 2021, allows deductions for eligible expenses paid for with covered loan amounts. California law conforms to this federal provision, with modifications. For California purposes, these deductions do not apply to an ineligible entity. "Ineligible entity" means a taxpayer that is either a publicly-traded company or does not meet the 25% reduction from gross receipts requirements under Section 311 of Division N of the CAA, 2021. For more information, see specific line instructions for Schedule CA (540NR) in Part II, Section B, line 3 or R&TC Section 17131.8 or go to **ftb.ca.gov** and search for **AB 80**.

Revenue Procedure 2021-20 allows taxpayers to make an election to report the eligible expense deductions related to a PPP loan on a timely filed original 2021 tax return including extensions. If a taxpayer makes an election for federal purposes, California will follow the federal treatment for California tax purposes.

Advance Grant Amount – For taxable years beginning on or after January 1, 2019, California law conforms to the federal law regarding the treatment for an emergency Economic Injury Disaster Loan (EIDL) grant under the federal CARES Act or a targeted EIDL advance under the CAA, 2021.

#### **General Information**

In general, for taxable years beginning on or after January 1, 2015, California law conforms to the IRC as of January 1, 2015. However, there are continuing differences between California and federal law. When California conforms to federal tax law changes, we do not always adopt all of the changes made at the federal level. For more information, go to **ftb.ca.gov** and search for **conformity**. Additional information can be found in FTB Pub. 1001, Supplemental Guidelines to California Adjustments, and the Business Entity tax booklets.

The instructions provided with California tax forms are a summary of California tax law and are only intended to aid taxpayers in preparing their state income tax returns. We include information that is most useful to the greatest number of taxpayers in the limited space available. It is not possible to include all requirements of the California R&TC in the instructions. Taxpayers should not consider the instructions as authoritative law.

#### Conformity

For updates regarding federal acts, go to ftb.ca.gov and search for conformity.

Setting Every Community Up for Retirement Enhancement (SECURE) Act – The SECURE Act was enacted on December 20, 2019. In general, California R&TC does not conform to the changes. California taxpayers continue to follow the IRC as of the specified date of January 1, 2015, with modifications.

**SECURE Act repeal of maximum age 70**½ – The SECURE Act repealed the maximum age of 70½ for traditional IRA contributions. California law **does not** conform to this federal provision. For more information, see Schedule CA (540NR) specific line instructions in Part II, Section C, line 20.

**Coronavirus Aid, Relief, and Economic Security (CARES) Act** – The federal CARES Act was enacted on March 27, 2020. In general, California R&TC does not conform to the changes. California taxpayers continue to follow the IRC as of the specified date of January 1, 2015, with modifications. California law **does not** conform to the following federal provisions under the CARES Act:

- Charitable contributions changes
- Exclusion for certain employer payment of student loans
- Business interest limitations
- Health-savings account changes

California law conforms to the following federal provision under the CARES Act:

 Temporarily increases the amount of loans allowable from a qualified employer plan to \$100,000 for coronavirus-related relief and delays by one year the due date for any repayment for an outstanding loan from a qualified employer plan if requirements are met.

The above lists are not intended to be all-inclusive of the federal and state conformities and differences. For more information, see specific line instructions or refer to the R&TC.

**Worker Status: Employees and Independent Contractors** – Some individuals may be classified as independent contractors for federal purposes and employees for California purposes, which may also cause changes in how their income and deductions are classified. Proposition 22 was operative as of December 16, 2020, and may affect a taxpayer's worker classification. For more information, see Schedule CA (540NR) specific line instructions in Part II, Section A, line 1; Part II, Section B, line 3; Part II, Section C, line 15 and line 17; and Part III, line 4.

**Rental Real Estate Activities** – For taxable years beginning on or after January 1, 2020, the dollar limitation for the offset for rental real estate activities shall not apply to the low income housing credit program. For more information, see R&TC Section 17561(d)(1). Get form FTB 3801-CR, Passive Activity Credit Limitations, for more information.

**R&TC Section 41 Reporting Requirements** – Beginning in taxable year 2020, California allows individuals and other taxpayers operating under the personal income tax law to claim credits and deduction of business expenses paid or incurred during the taxable year in conducting commercial cannabis activity. Sole proprietors conducting a commercial cannabis activity that is licensed under California Medicinal and Adult-Use Cannabis Regulation and Safety Act (CA MAUCRSA), should file form FTB 4197. The FTB uses information from form FTB 4197 for reports required by the California Legislature. For more information, see Schedule CA (540NR) specific line instructions in Part II, Section B, line 3, and get form FTB 4197 for more information.

**Net Operating Loss (NOL) Suspension** – For taxable years beginning on or after January 1, 2020, and before January 1, 2023, California has suspended the NOL carryover deduction. Taxpayers may continue to compute and carryover an NOL during the suspension period. **However**, taxpayers with net business income or modified adjusted gross income (AGI) of less than \$1,000,000 or with disaster loss carryovers are **not** affected by the NOL suspension rules.

The carryover period for suspended losses is extended by:

- Three years for losses incurred in taxable years beginning before January 1, 2020.
- Two years for losses incurred in taxable years beginning on or after January 1, 2020, and before January 1, 2021.
- One year for losses incurred in taxable years beginning on or after January 1, 2021, and before January 1, 2022.

For more information, see R&TC Section 17276.23, and get form FTB 3805V, Net Operating Loss (NOL) Computation and NOL and Disaster Loss Limitations – Individuals, Estates, and Trusts.

**Excess Business Loss Limitation** – The federal CARES Act made amendments to IRC Section 461(I) by eliminating the excess business loss limitation of noncorporate taxpayers for taxable year 2020 and retroactively removing the limitation for taxable years 2018 and 2019. California does **not** conform to those amendments. Also, California law does not conform to the federal changes in the ARPA that extends the limitation on excess business losses of noncorporate taxpayers for taxable years beginning after December 31, 2020, and ending before January 1, 2027. Complete form FTB 3461, California Limitation on Business Losses, if you are a noncorporate taxpayer and your net losses from all of your trades or businesses are more than \$262,000 (\$524,000 for married taxpayers filing a joint return). For more information, see Schedule CA (540NR) specific line instructions in Part II, Section B, line 8o, and get form FTB 3461.

**Loophole Closure and Small Business and Working Families Tax Relief Act of 2019** – The Tax Cuts and Jobs Act (TCJA) signed into law on December 22, 2017, made changes to the IRC. California R&TC does not conform to all of the changes. In general, for taxable years beginning on or after January 1, 2019, California conforms to the following TCJA provisions:

- California Achieving a Better Life Experience (ABLE) Program
- Student loan discharged on account of death or disability
- Federal Deposit Insurance Corporation (FDIC) Premiums
- Excess employee compensation
- Excess business loss

Federal Tax Reform – In general, California R&TC does not conform to all of the changes under the TCJA. For adjustments due to the TCJA, see the specific line instructions for the following items:

- Combat zone extended to Egypt's Sinai Peninsula
- Moving expenses and reimbursements
- · Limitation on deduction of business interest
- · Limitation on employer's deduction for fringe benefit expenses
- Limitation on wagering losses
- Sexual harassment settlements
- IRC Section 965 deferred foreign income
- Global intangible low-taxed income (GILTI) under IRC Section 951A
- Qualified equity grants
- Expanded use of 529 account funds
- Living expenses for members of Congress
- Limitation on state and local tax deduction
- · Mortgage and home equity indebtedness interest deduction
- · Limitation on charitable contribution deduction
- College athletic seating rights
- Casualty or theft loss(es)
- Miscellaneous itemized deductions

**Registered Domestic Partners (RDP)** – RDPs will compute their limitations based on the combined federal AGI of each partner's individual tax return filed with the Internal Revenue Service (IRS).

For column A, Part II and Part III, combine each line item of your federal amounts from each partner's individual federal tax return. For more information on RDPs, get FTB Pub. 737, Tax Information for Registered Domestic Partners. The combined federal AGI used to compute limitations is different from the recalculated federal AGI used on Form 540NR, California Nonresident or Part-Year Resident Income Tax Return, line 13. In situations where RDPs have no RDP adjustments, these amounts may be the same.

**Military Personnel** – Servicemembers domiciled outside of California and their spouses may exclude the servicemember's military compensation from gross income when computing the tax rate on nonmilitary income. Requirements for military servicemembers domiciled in California remain unchanged. Military servicemembers domiciled in California must include their military pay in total income. In addition, they must include their military pay as California source income when stationed in California. However, military pay is not California source california. Beginning 2009, the federal Military Spouses Residency Relief Act may affect the California income tax filing requirements for spouses of military personnel. For more information, get FTB Pub. 1032, Tax Information for Military Personnel. **Amended Tax Returns** – If you are an active duty military servicemember domiciled outside California and you included your military compensation in income from all sources, you may file an amended tax return for tax years with an open statute of limitations. For more information, get FTB Pub. 1032 and see instructions for amended returns in the 540NR booklet.

**Single Member Limited Liability Company (SMLLC)** – If you are a single member limited liability company, that is organized or doing business in California, or registered with the California Secretary of State (SOS), you are required to file Form 568, Limited Liability Company Return of Income, pay the annual tax and LLC Fee (if applicable), in addition to filing your tax return. Get Form 568, Limited Liability Company Tax Booklet for more information.

**Part-Year Residents** – Complete the Part-Year Resident Worksheet on page 54 to determine the amounts to enter on Part II, Section A, line 1 through line 7 and Section B, line 1 through line 10, column E.

#### Tips to avoiding common mistakes on this schedule:

- Column A Copy the amounts from your federal tax return. Use the (b) amounts on line 2, line 3, line 4, line 5, and line 6, from your federal tax return. Form 1040, U.S. Individual Income Tax Return, line 11, or Form 1040-SR, U.S. Tax Return for Seniors, line 11, should equal Schedule CA (540NR), Part II, line 27, column A.
- Column B (Part II, Section A, Line 1 through Line 7, and Section B, Line 1 through Line 7 and line 9a) – Subtract income that is not taxable to a California resident such as California lottery winnings and social security benefits. Do not use column B to deduct income that was earned while a nonresident of California or from sources outside of California. There must be a difference in state and federal tax law. Generally, if a full-year California resident cannot subtract income in column B, a nonresident or part-year resident may not subtract income in column B.
- Column C (Part II, Section A, Line 1 through Line 7, and Section B, Line 1 through Line 7 and line 9a) – Add income that was not taxed on your federal tax return but is taxable to a California resident, such as foreign income or interest/dividends from non-California municipal bonds.
- Column D Combine the columns (column A column B + column C). Part II, line 27, column D, should equal Form 540NR, line 17. The amounts in this column represent income earned from all sources as if you were a full-year California resident, after applying California and federal law differences.
- Column E Enter all income from all sources while a resident of California and income from California sources while a nonresident.

#### Purpose

Use Schedule CA (540NR), California Adjustments - Nonresidents or Part-Year Residents, to determine California taxable income by doing the following:

- · Identify the domiciles and current and past residency information.
- Enter the amounts of income and deductions reported on your federal tax return.
- Adjust the income and deductions reported on your federal tax return for differences in California and federal law.
- Determine the portion of income reported on your federal tax return that was earned or received while you were a California resident.
- Determine the portion of income reported on your federal tax return that was earned or received from California sources while you were a nonresident.
- Determine your allowable standard deduction or itemized deductions.

#### **Specific Line Instructions**

#### **Part I Residency Information**

Answer all the questions in this part for you and your spouse/RDP. If a question does not apply, then leave the line **blank**. For more information get:

- FTB Pub. 1031, Guidelines for Determining Resident Status
- FTB Pub. 1032, Tax Information for Military Personnel

Use the two letter state abbreviations to complete this section. If you do not know your state abbreviation, visit the United States Postal Service website at **usps.com** for assistance. If you did not reside in the United States or a U.S. Possession, use the code "FC." The code "FC" is the abbreviation for foreign country.

#### Line 2 - Domicile and Military

If you served in the military, your state of domicile is generally the state where you were living when you first entered military service. If you were not in the military, your domicile is the place you consider your permanent home, the place to which you, whenever absent, intend to return.

#### Line 6 - The number of days I spent in California

The total number of days in California should include all days in California for any purpose including residency, business, and vacation.

#### Line 7 – I owned a home/property in California

This includes property owned directly or indirectly through a trust or other entity.

Line 8 – Before 2021: I was a California resident for the period of Enter your most recent period of California residency. If you became a nonresident during taxable year 2021, use December 31, 2020 as your end date.

#### Part II Income Adjustment Schedule Column A — Federal Amounts

Enter all the amounts shown on your federal tax return on the corresponding lines in column A.

If married/RDP filing separately under either exception described in the instructions for Form 540NR, enter in column A the amounts you would have reported on a separate federal tax return. Attach a statement to the tax return showing how the income and expenses were split between you and your spouse/RDP.

#### Section A, Line 1 through Line 7, and Section B, Line 1 through Line 9a

Enter in Section A, line 1 through line 7, and Section B, line 1 through line 9a the same amounts you entered on federal Form 1040, 1040-SR, or 1040-NR, U.S. Nonresident Alien Income Tax Return, line 1 through line 7; and federal Schedule 1 (Form 1040), Additional Income and Adjustments to Income, line 1 through line 9.

#### Line 10 – Total

Combine the amounts in Section A, line 1 through line 7, and Section B, line 1 through line 7, line 9a, and line 9b4, as applicable. Enter the total on line 10. This number should be the same as the amount on federal Form 1040, 1040-SR, or 1040-NR, line 9.

#### Section C, Line 11 through Line 18 and Line 20 through Line 25

Enter the same amounts you entered on federal Schedule 1 (Form 1040), line 11 through line 18 and line 20 through line 25.

#### Line 19a and Line 19b

Enter on line 19a the same amount entered on federal Schedule 1 (Form 1040), line 19a. Enter on line 19b the social security number (SSN) or individual taxpayer identification number (ITIN) and last name of the person to whom you paid alimony.

**Line 26** – Add line 11 through line 23 and line 25. This amount should be the same as the amount on federal Schedule 1 (Form 1040), line 26.

If you used federal Form 1040-NR and reported an amount on federal Form 1040-NR, line 10c for excluded scholarship and fellowship grants, enter the amount from federal Form 1040-NR, line 10d on this line.

#### Line 27 – Total

Subtract line 26 from line 10. This amount should be the same as the amount on federal Form 1040, 1040-SR, or 1040-NR, line 11.

## Column B and Column C — Subtractions and Additions

Use these columns to enter subtractions and additions to federal amounts in column A that are necessary because of the differences between California and federal law. Enter all amounts in Section A, line 1 through line 7 and Section B and Section C, line 1 through line 26 as positive numbers.

**Do not deduct** income that was earned while a nonresident of California or from sources outside of California. There **must** be a difference in tax law. Generally, if a California resident cannot subtract the income in column B, a nonresident or part-year resident may not subtract income from column B.

If you are a nonresident alien, use column B and column C to adjust federal AGI to include income from all sources, even if you were not required to report it on your federal tax return. California does not have special rules limiting total AGI from all sources to U.S. source or effectively connected income of nonresident aliens.

You may need one of the following FTB publications to complete column B and column C:

- 1001, Supplemental Guidelines to California Adjustments
- 1005, Pension and Annuity Guidelines
- 1031, Guidelines for Determining Resident Status
- 1032, Tax Information for Military Personnel
- 1100, Taxation of Nonresidents and Individuals Who Change Residency

#### Section A – Income

#### Line 1 - Wages, Salaries, Tips, etc.

Generally, no adjustments are made on this line. If you did not receive any of the following types of income, make no entry on this line in either column B or column C.

**Employer-provided dependent care assistance exclusion** – The ARPA temporarily increases the amount of the exclusion from gross income from \$5,000 to \$10,500 (and half of that amount for married filing separate) for employer-provided dependent care assistance. California law does not conform to this federal provision. Figure the difference between the amounts allowed using federal law and California law. For California purposes, enter the difference on line 1, column C.

**Employees and independent contractors** – Some taxpayers may be classified as independent contractors for federal purposes and as employees for California purposes. If the taxpayer is classified as an employee for California purposes, enter the amount reported as gross income of the business from federal Schedule C (Form 1040), Profit or Loss from Business, line 7, as wages on line 1, column C.

**Military pay adjustment –** Compensation for military service of a servicemember domiciled outside of California is exempt from California tax. It is excluded from AGI from all sources. For more information, get FTB Pub. 1032.

Active duty military servicemembers domiciled outside of California, may claim an adjustment for active duty military pay.

To claim the adjustment, write "MPA" to the left of column A or include it according to your software's instructions and enter only the amount of your active duty military pay in column B. Exclude this amount from column E.

**Combat zone foreign earned income exclusion** – For taxable years beginning on and after January 1, 2018, California does not conform to the federal foreign earned income exclusion for amounts received by certain U.S. citizens or resident aliens with an abode in the U.S., specifically contractors or employees of contractors supporting the U.S. Armed Forces in designated combat zones. Enter the amount excluded from federal income on line 8d, column C.

**Combat zone extended to Egypt's Sinai Peninsula** – Federal law extended combat zone tax benefits to the Sinai Peninsula of Egypt. California does not conform. Enter the amount of combat pay excluded from federal income on line 1, column C. Get FTB Pub. 1032 for more information.

Sick pay received under the Federal Insurance Contributions Act and Railroad Retirement Act – California excludes these items from income. Enter in column B the amount of these benefits included in the amount in column A.

**Ride-sharing fringe benefit differences** – Under federal law, certain qualified transportation benefits are excluded from gross income. Under the California R&TC, there are no monthly limits for the exclusion of these benefits and California's definitions are more expansive. Enter the amount of ridesharing benefits received and included in federal income on line 1, column B.

**Foreign income** – If you excluded income exempted by U.S. tax treaties on your federal Form 1040 or 1040-SR (unless specifically exempt for state purposes), enter the excluded amount in column C. If you claimed foreign earned income or housing cost exclusion on your federal Form 1040 or 1040-SR (under IRC Section 911), see the instructions for line 8d.

#### Exclusion for compensation from exercising a California Qualified Stock Option (CQSO) – To claim this exclusion:

- Your earned income is \$40,000 or less from the corporation granting the CQSO.
- The market value of the options granted to you must be less than \$100,000.
- The total number of shares must be 1,000 or less.
- The corporation issuing the stock must designate that the stock issued is a CQSO at the time the option is granted.

If you included in federal income an amount qualifying for this exclusion, enter that amount on line 1, column B.

Nonresident compensation of merchant seamen and employees of rail carriers, motor carriers, and air carriers – Exclude the following from gross income: compensation for the performance of duties of certain merchant seamen, rail carriers, motor carriers, and air carriers. Enter the amount included in federal income on line 1, column B. For more information, get FTB Pub. 1031.

**Employer health savings account (HSA) contribution** – Enter the amount of any employer HSA contribution from federal Form W-2, Wage and Tax Statement, box 12, code W on line 1, column C.

**Income exclusion for In-Home Supportive Services (IHSS) supplementary payments** – If you are an IHSS provider who received IHSS supplementary payments that were included in federal wages, enter the IHSS supplementary payments on line 1, column B. IHSS providers only receive a supplementary payment if they paid a sales tax on the IHSS services they provide. The supplementary payment is equal to the sales tax paid plus any increase in the federal payroll withholding paid due to the supplementary payment.

**Native American earned income exemption** – California does not tax federally recognized tribal members living in California Indian country who earn income from any federally recognized California Indian country. Military compensation is considered income from reservation sources. Enrolled members who receive reservation source per capita income must reside in their affiliated tribe's Indian country to qualify for tax exempt status. Enter on line 1, column B the earnings included in federal income that are exempt for California. Attach form FTB 3504, Enrolled Tribal Member Certification, to Form 540NR. For more information, get form FTB 3504.

#### Line 2 – Taxable Interest

If you did not receive any of the kinds of income listed below, make no entry on this line in either column B or column C.

Enter in column B, the interest that you received from:

- U.S. saving bonds (except for interest from series EE U.S. savings bonds issued after 1989 that qualified for the Education Savings Bond Program exclusion).
- U.S. Treasury Bills, notes, and bonds.
- Any other bonds or obligations of the United States and its territories.
- Interest from Ottoman Turkish Empire settlement payments.
- Interest income from children under age 19 or students under age 24 included on the child's federal tax return and reported on the California tax return by the parent. For more information, get form FTB 3803, Parents' Election to Report Child's Interest and Dividends.

Certain mutual funds pay "exempt-interest dividends." If the mutual fund has at least 50% of its assets invested in tax-exempt U.S. obligations and/or in California or its municipal obligations, that amount of dividend is exempt from California tax. The proportion of dividends tax-exempt will be shown on your annual statement or statement issued with federal Form 1099-DIV, Dividends and Distributions. For more information, get FTB Pub. 1001.

Enter in column C, the interest you identified as tax-exempt interest on your federal Form 1040, 1040-SR, or 1040-NR, line 2a; **and** which you received from:

- The federally exempt interest dividends from other states, or their municipal obligations and/or from mutual funds that do not meet the 50% rule as previously stated.
- Non-California state bonds.
- Non-California municipal bonds issued by a county, city, town, or other local government unit.
- Obligations of the District of Columbia issued after December 27, 1973.
- Non-California bonds if the interest was passed through to you from
   Sorporations tructs pathagehing or Limited Liability Comparise (LLC)
- S corporations, trusts, partnerships, or Limited Liability Companies (LLCs).
   Interest or other earnings from an HSA are not treated as tax deferred. Interest or earnings in an HSA are taxable in the year earned.
- Interest on any bond or other obligation issued by the Government of American Samoa.
- Interest income from children under age 19 or students under age 24 included on the parent's federal tax return and reported on the California tax return by the child.

Make no entries in either column B or column C for interest earned on Federal National Mortgage Association (Fannie Mae) Bonds, Government National Mortgage Association (Ginnie Mae) Bonds, and Federal Home Loan Mortgage Corporations (FHLMC) securities, or grants paid to low-income individuals.

Get FTB Pub. 1001, if you received interest income from the items listed above passed through to you from S corporations, trusts, partnerships, or LLCs.

#### Line 3 – Ordinary Dividends

Generally, no difference exists between the amount of dividends reported in column A and the amount reported using California law. However, California taxes dividends derived from other states and their municipal obligations.

Enter in column B dividend income from children under age 19 and students under age 24, **included** on the parent's or child's federal tax return and reported on the California tax return by the opposite taxpayer.

Enter in column C dividend income from children under age 19 and students under age 24, **excluded** on the parent's or child's federal tax return and reported on the California tax return by the opposite taxpayer.

#### Get FTB Pub. 1001, if you received dividend income from:

Noncash patronage dividends from farmers' cooperatives or mutual associations.

- A controlled foreign corporation (CFC).
- Distribution of pre-1987 earnings from S corporations.
- Undistributed capital gains for regulated investment company (RIC) shareholders.

#### Line 4a and b – IRA Distributions

Beginning with tax year 2002, calculate your IRA basis as if you were a California resident for all prior years. Generally, no adjustments are made on this line. However, there may be significant differences in the taxable amount of a distribution (including a distribution from conversion of a traditional IRA to a Roth IRA) depending on when you made your IRA contributions. California did not conform to the \$2,000 or 100% of compensation annual contribution limit permitted under federal law from 1982 through 1986. During these years, California limited the deduction to the lesser of 15% of compensation or \$1,500 and disallowed a deduction altogether to individuals who were active participants in qualified government plans. Any amount an individual contributed in excess of California deduction limits during these years creates a basis in the IRA.

Differences also occur if your California IRA deductions were different from your federal deductions because of differences between California and federal self-employment income.

If the taxable amount using California law is:

- Less than the amount taxable under federal law, enter the difference in column B.
- More than the amount taxable under federal law, enter the difference in column C.

Get FTB Pub. 1005, for more information and worksheets for figuring the adjustment to enter on this line, if any.

**Coverdell Education Savings Account (ESA) formerly known as Education (ED) IRA** – If column A includes a taxable distribution from an ED IRA, you may owe additional tax on that amount. Get form FTB 3805P, Additional Taxes on Qualified Plans (Including IRAs) and Other Tax-Favored Accounts.

#### Line 5a and b – Pensions and Annuities

Generally, no adjustments are made on this line. However, if you received Tier 2 railroad retirement benefits or partially taxable distributions from a pension plan, you may need to make the adjustments.

If you received a federal Form RRB-1099-R, Annuities or Pensions by the Railroad Retirement Board, for railroad retirement benefits and included all or part of these benefits in taxable income in column A, enter the taxable benefit amount in column B.

If you began receiving a retirement annuity between July 1, 1986, and January 1, 1987, and elected to use the three-year rule for California purposes and the annuity rules for federal purposes, enter in column C the amount of the annuity payments you excluded for federal purposes.

You may have to pay an additional tax if you received a taxable distribution from a qualified retirement plan before reaching age 59% and the distribution was not rolled over into another qualified plan. Get form FTB 3805P for more information.

#### Line 6 - Social Security Benefits

California excludes U.S. social security benefits or equivalent Tier 1 railroad retirement benefits from taxable income. Enter in column B the amount of taxable U.S. social security benefits or equivalent Tier 1 railroad retirement benefits shown in column A, line 6(b).

#### Line 7 - Capital Gain or (Loss)

Generally, no adjustments are made on this line. California taxes long and short term capital gains as regular income. No special rate for long term capital gains exists. However, the California basis of the assets listed below may be different from the federal basis due to differences between California and federal laws. If there are differences, use Schedule D (540NR), California Capital Gain or Loss Adjustment, to calculate the amount to enter on line 7:

- Gain on the sale of qualified small business stock under IRC Section 1045 and IRC Section 1202.
- Basis amounts resulting from differences between California and federal law in prior years.
- Gain or loss on stock and bond transactions.
- Installment sale gain reported on form FTB 3805E, Installment Sale Income.
- Gain on the sale of personal residence where depreciation was allowable.
   Pass-through gain or loss from partnerships, fiduciaries, S corporations,
- or LLCs.
- Capital loss carryover from your 2020 California Schedule D (540NR).
- Capital gain from children under age 19 or students under age 24 included on the parent's or child's federal tax return and reported on the California tax return by the opposite taxpayer. For more information, get form FTB 3803.

#### Get FTB Pub. 1001 for more information about:

- Disposition of S corporation stock acquired before 1987.
- Capital gain exclusion for sale of principal residence by a surviving spouse.
- Gain on the sale or disposition of a qualified assisted housing development to low-income residents or to specified entities maintaining housing for low-income residents.
- Undistributed capital gain for RIC shareholders.
- Gain or loss on the sale of property inherited before January 1, 1987.
- Capital loss carrybacks.

#### Section B – Additional Income

### Line 1 – Taxable Refunds, Credits, or Offsets of State and Local Income Taxes

California does not tax the state income tax refund. Enter in column B, the amount of state tax refund entered in column A.

#### Line 2a - Alimony Received

Under federal law (TCJA), alimony and separate maintenance payments are not includable in the income of the receiving spouse, if made under any divorce or separation agreement executed after December 31, 2018, or executed on or before December 31, 2018, and modified after that date (if the modification expressly provides that the amendments apply). California does not conform. If you received alimony not included in your federal income, enter the alimony received in column C.

If you are a nonresident alien and received alimony not included in your federal income, enter the alimony on this line in column C.

#### Line 3 – Business Income or (Loss)

Adjustments to federal business income or loss you reported in column A generally are necessary because of the difference between California and federal law relating to depreciation methods, special credits, and accelerated write-offs. As a result, the recovery period or basis used to figure California depreciation may be different from the amount used for federal purposes.

Adjustments are figured on form FTB 3885A, Depreciation and Amortization Adjustments, and are most commonly necessary because of the following:

- **Before January 1, 1987,** California did not allow depreciation under the federal accelerated cost recovery system. Continue to figure California depreciation for those assets in the same manner as prior years.
- **On or after January 1, 1987,** California provides special credits and accelerated write-offs that affect the California basis of qualifying assets. Refer to the bulleted list below.

Use form FTB 3801, Passive Activity Loss Limitations, to figure the total adjustment for line 3 if you have:

- One or more passive activities that produce a loss.
- One or more passive activities that produce a loss **and** any nonpassive activity reported on federal Schedule C (Form 1040).

Use form FTB 3885A to figure the total adjustment for line 3 if you have:

- Only nonpassive activities which produce either gains or losses (or a combination of gains and losses).
- Passive activities that produce gains.

**Other Ioan forgiveness** – Under federal law, the CAA, 2021, allows deductions for eligible expenses paid for with covered Ioan amounts. California law conforms to this federal provision, with modifications. For California purposes, if you are an ineligible entity and deducted eligible expenses for federal purposes, enter the total amount of those expenses deducted on line 3, column C.

**Paycheck Protection Program loans forgiveness** – Under federal law, the CAA, 2021, allows deductions for eligible expenses paid for with covered loan amounts. California law conforms to this federal provision with modifications. For California purposes, if you are an ineligible entity and deducted eligible expenses for federal purposes, enter the total amount of those expenses deducted on line 3, column C.

The Paycheck Protection Program Extension Act extends the covered period of the PPP to June 30, 2021. California law does not conform to this extension and does not allow an exclusion from gross income for PPP loans forgiven due to the extended covered period after March 31, 2021, to June 30, 2021. If you excluded the amount from gross income for federal purposes, enter the excluded amount on line 3, column C.

Also, the ARPA expands PPP eligibility to include "additional covered nonprofit entities" which includes certain Code 501(c) nonprofit organizations and Internet-only news publishers and Internet-only periodical publishers. California law does not conform to this expansion of PPP eligibility. If you met the PPP eligibility requirements and excluded the amount from gross income for federal purposes, enter the excluded amount on line 3, column C. Shuttered venue operator grant – Under federal law, the CAA, 2021, allows deductions for eligible expenses paid for with grant amounts. California law conforms to this federal provision with modifications. For California purposes, if you are an ineligible entity and deducted eligible expenses for federal purposes, enter the total amount of those expenses deducted on line 3, column C.

**Employees and independent contractors** – Some taxpayers may be classified as independent contractors for federal purposes and as employees for California purposes. If the taxpayer is classified as an employee for California purposes, enter the amount of federal business income from line 3, column A, on line 3, column B. Enter the amount of federal business loss from line 3, column A, on line 3, column C.

**Commercial cannabis activity** – Under federal law, deductions for business expenses of a trade or business paid or incurred during the taxable year in conducting commercial cannabis activity are disallowed. California does not conform. California allows cannabis business licensed under California Medicinal and Adult-Use Cannabis Regulation and Safety Act (CA MAUCRSA) to claim these expenses. Enter the amount of these expenses on line 3, column B.

Limitation on deduction of business interest – Under federal law, every business, regardless of its form, is generally subject to a disallowance of a deduction for net interest expense in excess of 50% of the business's adjustable taxable income. California does not conform. Figure the difference between the amounts allowed using federal law and California law. Enter the difference on line 3, column B.

Limitation on employer's deduction for fringe benefit expenses – Under federal law, deductions for entertainment expenses are disallowed; the current 50% limit on the deductibility of business meals is expanded to meals provided through an in-house cafeteria or otherwise on the premises of the employer; the 50% limitation does not apply to expenses for food or beverages provided by a restaurant that are paid or incurred after December 31, 2020, and before January 1, 2023; deductions for employee transportation fringe benefits (e.g., parking and mass transit) are denied; and no deduction is allowed for transportation expenses that are the equivalent of commuting for employees (e.g., between the employee's home and the workplace), except as provided for the safety of the employee. California does not conform. Figure the difference between the amounts allowed using federal law and California law. Enter the difference on line 3, column B or column C.

**Limitation on wagering losses** – Under federal law, all deductions for expenses incurred in carrying out wagering transactions, and not just gambling losses, are limited to the extent of gambling winnings. California does not conform. Figure the difference between the amounts allowed using federal law and California law. Enter the difference on line 3, column B.

**Sexual harassment settlements** – Under federal law, no deduction is allowed for any settlement, payout, or attorney fees related to sexual harassment or sexual abuse if such payments are subject to a nondisclosure agreement. California does not conform. Enter the amount received and included in federal income on line 3, column B.

**Penalty assessed by professional sports league** – California does not allow a business expense deduction for any fine or penalty paid or incurred by an owner of a professional sports franchise assessed or imposed by the professional sports league that includes that franchise. If the fine or penalty was deducted for federal purposes, enter this amount on line 3, column C.

**Business expense deduction disallowance** – California disallows a deduction for a business expense related to a payment to the Edge College and Career Network, LLC, to a taxpayer who meets all of the following:

- They are charged as a defendant in any of several specified criminal complaints as listed in R&TC Section 17275.4.
- There is a final determination of their guilt with regard to a violation of any
  offense arising out of that criminal complaint.
- There is a finding that they took the deduction unlawfully.

For more information, see R&TC Section 17275.4. Enter the amount of this deduction on line 3, column C.

#### Get FTB Pub. 1001 for more information about:

#### Income related to:

Business, trade, or profession carried on within California that is an integral part of a unitary business carried on both within and outside California.
Pro-rata share of income received from a CFC by a U.S. shareholder.

#### Basis adjustments related to:

- Property acquired prior to becoming a California resident.
- Sales or use tax credit for property used in a former Enterprise Zone (EZ), Local Agency Military Base Recovery Area (LAMBRA), Targeted Tax Area (TTA), or Los Angeles Revitalization Zone (LARZ).

- Reduced recovery periods for fruit-bearing grapevines replaced in a California vineyard on or after January 1, 1992, as a result of phylloxera infestation; or on or after January 1, 1997, as a result of Pierce's disease.
   Expenditures for tertiary injectants.
- Property placed in service on an Indian reservation after
- December 31, 2017, and before January 1, 2022.
- Amortization of pollution control facilities.
   Discharge of real property business indeb
- Discharge of real property business indebtedness.
  Vehicles used in an employer-sponsored ridesharing program.
- Venicles used in an employer-spor
   An enhanced oil recovery system.
- Joint Strike Fighter property costs.
- The cost of making a business accessible to disabled individuals.
- Property for which you received an energy conservation subsidy from a public utility on or after January 1, 1995, and before January 1, 1997.
- Research and experimental expenditures.
  Reduction of capitalized costs attributable to the Work Opportunity Credit.
- Reduction of capitalized costs attributable to the work Opportunity or

#### Business deductions related to:

- Wages paid in a former EZ, LAMBRA, Manufacturing Enhancement Area (MEA), or TTA.
- Certain employer costs for employees who are also enrolled members of Indian tribes.
- Abandonment or tax recoupment fees for open-space easements and timberland preserves.
- Research expense.
- Employer wage expense for the Work Opportunity Credit.
- Employer wage expense for the federal Employee Retention Credit.
- Pro-rata share of deductions received from a CFC by a U.S. shareholder.
   Interact paid on indebtedness in connection with company, owned life
- Interest paid on indebtedness in connection with company-owned life insurance policies.
- Premiums paid on life insurance policies, annuities or endowment contracts issued after June 8, 1997, where the owner of the business is directly or indirectly a policy beneficiary.
- Commercial Revitalization Deductions for Renewal Communities.
- Small Employer Health Insurance Credit

#### Line 4 - Other Gains or (Losses)

Generally, no adjustments are made on this line. However, the California basis of your other assets may differ from your federal basis due to differences between California and federal law. Therefore, you may have to adjust the amount of other gains or losses. Get Schedule D-1, Sales of Business Property, for more information.

## Line 5 – Rental Real Estate, Royalties, Partnerships, S Corporations, Trusts, etc.

Adjustments to federal income or loss you reported in column A generally are necessary because of the difference between California and federal law relating to depreciation methods, special credits, and accelerated write-offs. As a result, the recovery period or basis used to figure California depreciation may be different from the recovery period or amount used for federal purposes. For more information, see the instructions for Schedule CA (540NR), column B and column C, line 3.

California law does not conform to federal law for material participation in rental real estate activities. Beginning in 1994, and for federal purposes only, rental real estate activities conducted by persons in real property businesses are not automatically treated as passive activities. Get form FTB 3801, for more information.

Use form FTB 3801, to figure the total adjustment for line 5 if you have:

- One or more passive activities that produce a loss.
- One or more passive activities that produce a loss and any nonpassive activity reported on federal Schedule E (Form 1040), Supplemental Income and Loss.

Use form FTB 3885A, to figure the total adjustment for line 5 if you have:

- Only nonpassive activities which produce either gains or losses (or a combination of gains and losses).
- Passive activities that produce gains.

LLCs that are classified as partnerships for California purposes and limited liability partnerships (LLPs) are subject to the same rules as other partnerships. LLCs report distributive items to members on Schedule K-1 (568), Member's Share of Income, Deductions, Credits, etc. LLPs report to partners on Schedule K-1 (565), Partner's Share of Income, Deductions, Credits, etc.

Get FTB Pub. 1001, for more information about accumulation distributions to beneficiaries for which the trust was not required to pay California tax because the beneficiary's interest was contingent.

#### Line 6 – Farm Income or (Loss)

Adjustments to federal income or loss you report in column A generally are necessary because of the difference between California and federal law relating to depreciation methods, special credits, NOLs, and accelerated write-offs. As a result, the recovery period or the basis you should use to figure California depreciation may be different from the amount used for federal purposes, and you may need to make an adjustment to your farm income or loss. For more information about the types of income and adjustments that often require adjustments, see the instructions for Schedule CA (540NR), column B and column C, line 3.

Use form FTB 3801, to figure the total adjustment for line 6 if you have:

- One or more passive activities that produce a loss.
- One or more passive activities that produce a loss and any nonpassive activity reported on federal Schedule F (Form 1040), Profit or Loss From Farming.

Use form FTB 3885A, to figure the total adjustment for line 6 if you have:

- Only nonpassive activities which produce either gains or losses (or a combination of gains and losses).
- Passive activities that produce gains.

#### Line 7 – Unemployment Compensation

California excludes unemployment compensation from taxable income. Enter on line 7, column B, the amount of unemployment compensation shown in column A.

Paid Family Leave Insurance (PFL) benefits, also known as, Family Temporary Disability Insurance – Payments received from the PFL Program are reported on federal Form 1099-G, Certain Government Payments. California excludes payments received from the PFL program from taxable income. Enter on line 7, column B, the amount of PFL program payments shown in column A. For more information, get FTB Pub. 1001.

#### Line 8 – Other Income

a. Federal Net Operating Loss – Enter the amount of the federal NOL included on line 8a, column A, as a positive number in column C. Get form FTB 3805V, to figure the allowable California NOL.

#### b. Gambling Income

**California lottery winnings** – California excludes California lottery winnings from taxable income. Enter in column B the amount of California lottery winnings included in the federal amount on line 8b, column A.

Make no adjustment for lottery winnings from other states. They are taxable by California. If you reduced gambling income for California lottery income, you may need to reduce the losses included in the federal itemized deductions on Part III, line 16, column A. Enter these losses on Part III, line 16, column B.

#### c. Cancellation of Debt

**Mortgage forgiveness debt relief** – California law does not conform to federal law regarding the exclusion of income from discharge of indebtedness from the disposition of your principal residence occurring after December 31, 2017. Enter the amount of discharge on line 8c, column C.

**Certain employer payments of student loans** – California does not conform to the federal CARES Act regarding the exclusion of student loan payments made on behalf of an employee by an employer. Enter the amount of loan payment on line 8c, column C.

#### d. Foreign Earned Income Exclusion from federal Form 2555

Federal foreign earned income or housing exclusion – Enter in column C the amount excluded from federal income on federal Schedule 1 (Form 1040), line 8d.

**Combat zone foreign earned income exclusion** – Enter the amount excluded from federal income on line 8d, column C.

#### e. Taxable Health Savings Account Distribution

Health savings account (HSA) distributions for unqualified medical expense – Distributions from an HSA not used for qualified medical expenses, and included in federal income, are not taxable for California purposes. Enter the distribution not used for qualified medical expenses on line 8e, column B.

**Taxable Archer MSA distributions** – Enter the amount of taxable Archer MSA distributions included on line 8e, column A, in column B. See instructions for line 8z for more information.

- m. IRC Section 951(a) Inclusion Under federal law, if you are a U.S. shareholder of a controlled foreign corporation, you must include IRC Section 951(a) amount in your income. California does not conform. If you included the amount as income on your federal Schedule 1 (Form 1040), enter the amount on line 8m, column B.
- n. IRC Section 951A(a) Inclusion Under federal law, if you are a U.S. shareholder of a CFC, you must include your GILTI in your income. California does not conform. If you included GILTI on your federal Schedule 1 (Form 1040), enter the amount on line 8n, column B.
- o. IRC Section 461(I) Excess Business Loss Adjustment For taxable years beginning after December 31, 2018, California law generally conforms to the changes under the TCJA in regard to the disallowance of excess business loss deductions of non-corporate taxpayers. For California purposes, any disallowed loss will be treated as a carryover excess business loss instead of an NOL carryover for the subsequent taxable year. Also, California does not conform to amendments under the federal CARES Act and the ARPA. See General Information for more information. Complete form FTB 3461, if you are a noncorporate taxpayer and your net losses from all of your trades or businesses are more than \$262,000 (\$524,000 for married taxpayers filing a joint return). Enter the amount from form FTB 3461, line 16 or line 17, whichever applies, on line 80, column C. Attach form FTB 3461 to the tax return.

See line 8z for further instructions on how to report the excess business loss adjustment.

#### z. Other income

Identify the type of income reported in the space provided. If there is more than one item to report on line 8z, attach a statement that lists each item and enter the total of all individual items in column B or column C as instructed below.

**Taxable Archer MSA distributions –** Enter the amount of taxable Archer MSA distributions included on line 8e, column A, on line 8z, column C and write "MSA" on the space provided.

**Excess business loss adjustment –** Enter the amount of the federal excess business loss adjustment (ELA) included on line 80, column A, on line 8z, column B. Write "ELA" on the space provided on line 8z.

**COBRA premium assistance** – The ARPA allows an exclusion from gross income for COBRA premium assistance subsidies received by eligible individuals for the COBRA coverage period beginning on April 1, 2021, and ending on September 30, 2021. California law does not conform to this federal provision. For California purposes, enter the amount excluded from federal income on line 8z, column C.

**Emergency financial aid grants** – The CAA, 2021, allows an exclusion from gross income for emergency financial aid grants. California does not conform to this federal provision. For California purposes, enter the amount excluded from federal income on line 8z, column C.

**California microbusiness COVID-19 relief grant** – California law allows an exclusion from gross income for grant allocations received by a taxpayer pursuant to the California Microbusiness COVID-19 Relief Program that is administered by CalOSBA. Federal law has no similar exclusion. Enter on line 8z, column B the amount of this type of income.

**California venues grant** – California law allows an exclusion from gross income for grant allocations received by a taxpayer pursuant to the California Venues Grant Program that is administered by the CalOSBA. Federal law has no similar exclusion. Enter on line 8z, column B the amount of this type of income.

Small Business COVID-19 Relief Grant Program – California law allows an exclusion from gross income for grant allocations received by a taxpayer pursuant to the COVID-19 Relief Grant under Executive Order No. E 20/21-182 and the California Small Business COVID-19 Relief Grant Program established by Section 12100.83 of the Government Code. If you included any amount as income for federal purposes on line 8z, column A, enter the amount on line 8z, column B.

**Income exclusion for rent forgiveness** – If for federal purposes gross income includes a tenant's rent liability that is forgiven by a landlord or rent forgiveness provided through funds grantees received as a direct allocation from the Secretary of the Treasury, enter in line 8z, column B the amount of this type of income included in line 8z, column A.

**IRC Section 965 deferred foreign income** – If you included IRC 965 deferred foreign income on your federal Schedule 1 (Form 1040), enter the amount on line 8z, column B and write "IRC 965" on line 8z and at the top of Form 540NR.

**Qualified equity grants** – California does not conform to federal law regarding the election to defer the recognition of income attributable to qualified stock. If you elected to defer income for federal purposes, make an adjustment on line 8z, column C.

**Expanded use of 529 account funds** – California does not conform to federal law regarding the IRC Section 529 account funding for elementary and secondary education or to the maximum distribution amount. If the amount was excluded for federal purposes, make an adjustment on line 8z, column C.

Native American earned income exemption – California does not tax federally recognized tribal members living in California Indian country who earn income from any federally recognized California Indian country. Military compensation is considered income from reservation sources. Enrolled members who receive reservation sourced per capita income must reside in their affiliated tribe's Indian country to qualify for tax exempt status. For more information, see form FTB 3504. Enter on line 8z, column B the income included in federal income that is exempt for California and write "FTB 3504" on line 8z. Attach form FTB 3504 to the Form 540NR.

**Parents' election to report child's interest and dividends** – California conforms to federal law for elections made by parents reporting their child's interest and dividends. Parents may elect to report their child's income on their California income tax return by completing form FTB 3803, Parents' Election to Report Child's Interest and Dividends. If you make this election, the child will not have to file a tax return. You may report your child's income on your California income tax return even if you do not do so on your federal income tax return.

If the amount of your child's income you are reporting on your California income tax return is different than the amount you reported on your federal income tax return, enter the difference on line 8z, column B or column C and write "FTB 3803" on line 8z. Get form FTB 3803 for more information.

**Reward from a crime hotline** – Enter in column B the amount of a reward authorized by a government agency received from a crime hotline established by a government agency or nonprofit organization that is included in the amount on line 8z, column A.

You may not make this adjustment if you are an employee of the hotline or someone who sponsors rewards for the hotline.

**Beverage container recycling income** – Enter in column B the amount of recycling income included in the amount on line 8z, column A.

**Rebates or vouchers from a local water agency, energy agency, or energy supplier** – California law allows an income exclusion for rebates or vouchers from a local water agency, energy agency, or energy supplier for the purchase and installation of water conservation appliances and devices. Enter in column B the amount of this type of income included in the amount on line 8z, column A.

**Financial incentive for seismic improvement** – California law allows an income exclusion for loan forgiveness, grant, credit, rebate, voucher, or other financial incentive issued by the California Residential Mitigation Program or California Earthquake Authority to assist a residential property owner or occupant with expenses paid, or obligation incurred for earthquake loss mitigation. Enter in column B the amount of this type of income included in the amount on line 8z, column A.

Original issue discount (OID) for debt instruments issued in 1985 and 1986 – In the year of sale or other disposition, you must recognize the difference between the amount reported on your federal tax return and the amount reported for California purposes. Issuers: Enter the difference between the federal deductible amount and the California deductible amount on line 8z, column B. Holders: Enter the difference between the amount included in federal gross income and the amount included for California purposes on line 8z, column C.

**Foreign income of nonresident aliens** – Adjust federal income to reflect worldwide income computed under California law. Enter losses from foreign sources in column B. Enter foreign source income in column C.

**Cost-share payments received by forest landowners** – Enter in column B the cost-share payments received from the Department of Forestry and Fire Protection under the California Forest Improvement Act of 1978 or from the United States Department of Agriculture, Forest Service, under the Forest Stewardship Program and the Stewardship Incentives Program, pursuant to the Cooperative Forestry Assistance Act.

**Coverdell ESA distributions** – If you received a distribution from a Coverdell ESA, report the difference between the federal taxable amount and the California taxable amount in column B or column C.

Grants paid to low-income individuals – California excludes grants paid to low-income individuals to construct or retrofit buildings to make them

more energy efficient. Federal has no similar exclusion. Enter on line 8z, column B the amount of this type of income.

#### **California National Guard Surviving Spouse & Children Relief Act of 2004** – Death benefits received from the State of California by a surviving spouse/RDP or member-designated beneficiary of certain military personnel killed in the performance of duty are excluded from gross income. Military personnel include the California National Guard, State Military Reserve, or the Naval Militia. If you reported a death benefit on line 8z, column A, enter the death benefit amount in column B.

**Ottoman Turkish Empire settlement payments** – If you received settlement payments as a person persecuted by the regime that was in control of the Ottoman Turkish Empire from 1915 until 1923 your gross income does not include those excludable settlement payments, or interest, received by you, your heirs, or your estate for payments received on or after January 1, 2005. If you reported settlement payments on line 8z, column A, enter the amount of settlement payments in column B.

### Line 9b1 – Disaster Loss Deduction from Form FTB 3805V

If you have a California disaster loss carryover deduction and there is income in the current taxable year, enter the total amount from your 2021 form FTB 3805V, Part III, line 2 and/or line 3, column (f), as a positive number in column B.

**NOL Attributable to a Qualified Disaster** – If you deduct a 2021 disaster loss in the 2021 taxable year and have remaining disaster loss that results in an NOL, the NOL can be carried forward. Get form FTB 3805V for more information.

#### Line 9b2 – NOL Deduction from Form FTB 3805V

The allowable NOL carryover under California law is different from the allowable NOL carryover under federal law. If you have a California NOL carryover from prior years, enter the total allowable California NOL carryover deduction for the current year from form FTB 3805V, Part III, line 2, column (f), as a positive number in column B.

# Line 9b3 – NOL from Forms FTB 3805Z, FTB 3807, or FTB 3809

Enter in column B the total NOL figured on the following forms:

- FTB 3805Z, Enterprise Zone Deduction and Credit Summary, line 3b
   FTB 3807, Local Agency Military Base Recovery Area Deduction and
- Credit Summary, line 3b
  FTB 3809, Targeted Tax Area Deduction and Credit Summary, line 3b

Line 9b4 – Student Loan Discharged Due to Closure of a For-Profit School California law allows an income exclusion for income that would result from the discharge of any student loan of an eligible individual. An individual is eligible for the exclusion if **any** of the following apply during the taxable year.

- 1. The individual is granted a discharge of any student loan because:
  - a. The individual successfully asserts that the school did something wrong or failed to do something that it should have done.
  - b. The individual could not complete a program of study due to the school closing.
- The individual attended a Brightwood College school on or before December 5, 2018, and is granted a discharge of any student loan made in connection with attending that school, and that discharge is not covered under item 1.
- 3. The individual attended a location of The Art Institute of California and is granted a discharge of any student loan made in connection with attending that school, and that discharge is not covered under item 1.

Enter in column B the amount of this type of income if it was included on Part II, line 8c, column A, as income for federal purposes.

### Line 10 - Total

Add Section A, line 1 through line 7, and Section B, line 1 through line 7, line 9a and line 9b1 through line 9b4 in column B, and line 1 through line 7 and line 9a, in column C. Enter the totals on line 10.

### Section C – Adjustments to Income

Line 11 through Line 19a and Line 20 through Line 23 and Line 25 California law is the same as federal with the exception of the following:

- Line 11 Educator Expenses California does not conform to federal law regarding educator expenses. Enter the amount from column A, line 11, in column B, line 11.
- Line 12 Certain Business Expenses of Reservists, Performing Artists, and Fee-Basis Government Officials – If claiming a depreciation deduction as an unreimbursed employee business expense on federal Form 2106, Employee Business Expenses, you may have an adjustment in column B or column C. For more information, get Pub. 1001.

Federal law eliminated the \$3,000 deduction for living expenses for members of Congress while away from home. California does not conform. Enter the amount of living expenses on line 12, column C.

- Line 13 Health Savings Account (HSA) Deduction Federal law allows the taxpayer a deduction for contributions to an HSA account. California does not conform. Transfer the amount from column A, line 13 to column B, line 13.
- Line 14 Moving Expenses California does not conform to federal law regarding the suspension of the deduction for moving expenses, except for members of the Armed Forces on active duty.

Non-military and military taxpayers prepare form FTB 3913. After completing form FTB 3913, if you are a non-military taxpayer and checked the No box on line 5 of form FTB 3913, enter the amount from line 5 of form FTB 3913 on Schedule CA (540NR), Part II, Section A, line 1, column C.

If you are a non-military taxpayer and checked the Yes box on line 5 of form FTB 3913, enter the amount from line 5 of form FTB 3913 on Schedule CA (540NR), Part II, line 14, column C.

- Line 15 Deductible Part of Self-Employment Tax A taxpayer may be classified as an independent contractor for federal purposes and as an employee for California purposes. This deduction is not allowed to an employee. If for California purposes, the taxpayer is classified as an employee, an adjustment is needed in column B. Enter the amount from column A, line 15, in column B, line 15.
- Line 17 Self-employed Health Insurance Deduction A taxpayer may be classified as an independent contractor for federal purposes and as an employee for California purposes. This deduction is not allowed to an employee. If for California purposes, the taxpayer is classified as an employee, an adjustment is needed in column B. Enter the amount from column A, line 17, in column B, line 17.

**Note:** A taxpayer classified as an employee for California purposes who makes an adjustment on this line may be able to claim this amount as a deduction for medical and dental expenses. For more information, see instructions for Part III, line 4.

Line 19a Alimony Paid – Under federal law (TCJA), alimony and separate maintenance payments are not deductible by the payor spouse, if made under any divorce or separation agreement executed after December 31, 2018, or executed on or before December 31, 2018, and modified after that date (if the modification expressly provides that the amendments apply). California does not conform. If you paid alimony and did not deduct it on your federal tax return, enter the alimony paid in column C.

If you are a nonresident alien and did not deduct alimony on your federal tax return, enter the amount you paid in column C.

Line 19b (Recipient's SSN/Last Name) – Enter the SSN or ITIN and last name of the person to whom you paid alimony.

#### Line 20 IRA Deduction

If you are active duty military and not domiciled in California and your IRA deduction was limited because of a federal AGI limitation, recalculate your deduction excluding your active duty military pay. If the recalculated amount is larger than the amount on line 20, column A, enter the difference between the two amounts in column C, line 20.

**408 election** – To take the election, the federal deduction is taken on line 20, column A. The election for California will be on line 20, column B or C. See Pub. 1005 for more information.

**IRA age** – If you report an IRA deduction on line 20, column A at age  $70\frac{1}{2}$  or older, include that amount deducted for federal in the total you enter on line 20, column B. See Pub. 1005 for more information.

- Line 21 Student Loan Interest Deduction California conforms to federal law regarding student loan interest deduction except for non-California domiciled military taxpayers. Military taxpayers use the Student Loan Interest Deduction Worksheet in the next column to compute the amount to enter on line 21. For more information, get FTB Pub. 1032.
- Line 22 (Reserved) For taxable years beginning after December 31, 2020, the tuition and fees deduction was repealed.
- Line 24 Other Adjustments
- b. Deductible expenses related to income reported on line 8k from the rental of personal property engaged in for profit Generally, California law conforms with federal law and no adjustment is needed. However, if differences exist, enter the difference between the federal and California amount in column B or column C.
- c. Nontaxable amount of the value of Olympic and Paralympic medals and USOC prize money reported on line 81 Federal law allows an exclusion from gross income for the value of any medal awarded or prize money received from the U.S. Olympic Committee on account of competition in the Olympic Games or Paralympic Games. The exclusion does not apply to a taxpayer for any year in which the taxpayer's AGI exceeds \$1 million, or half of that amount in the case of a married individual filing a separate return. California does not conform. If you deducted the amount for federal purposes, enter that amount in column B.

#### Student Loan Interest Deduction Worksheet 1. Enter the total amount from Schedule CA (540NR). line 21, column A. If the amount on line 1 is zero, STOP. You are not allowed a deduction for California . . . . . . 2. Enter the total interest you paid in 2021 on qualified student loans but not more than \$2,500 here . . . . 2 3. Add federal Schedule 1 (Form 1040), line 21 (student loan interest deduction) to federal Form 1040 or 1040-SR, line 11 (AGI). Enter the result here . . 3 $\_$ 4. Enter the total military income included in federal AGI (get FTB Pub. 1032) . . 4 \_ 5. Subtract line 4 from line 3. . . . . . . . . . . . 5 \_ 6. Enter the amount shown below for your filing status. Single, head of household, or qualifying widow(er) - \$60,000 Married/RDP filing jointly – \$120,000....6 7. Is the amount on line 5 more than the amount on line 6? □ No. Skip lines 7 and 8, enter -0- on

line 9, and go to line 10.
Yes. Subtract line 6 from line 5 7
8. Divide line 7 by \$15,000 (\$30,000 if married/RDP filing jointly).
Enter the result as a decimal (rounded to at least three
places). If the result is 1.000 or more, enter 1.000
9. Multiply line 2 by line 8
10. Student loan interest deduction. Subtract line 9
from line 2. Enter the result here and on
Schedule CA (540NR), line 21, column D 10
11. Student loan interest adjustment.
If line 1 is less than line $10^{\circ}$ enter the difference here and on

- d. Reforestation amortization and expenses California law allows a deduction for reforestation amortization and expenses with respect to qualified timber property located in California. Enter the amount from column A that is for non-California qualified timber property in column B.
- f. Contributions to IRC Section 501(c)(18)(D) pension plans If the contribution amount for California is different than the federal amount, you will need to make an adjustment in column B or column C. For more information, get FTB Pub. 1005.
- g. Contributions by certain chaplains to IRC Section 403(b) plans If the contribution amount for California is different than the federal amount, you will need to make an adjustment in column B or column C. For more information, get FTB Pub. 1005.
- i. Attorney fees and court costs you paid in connection with an award from the IRS for information you provided that helped the IRS detect tax law violations – California does not conform to federal law regarding the deduction of these attorney fees and court costs. Enter the amount from column A in column B.
- j. Housing deduction from federal Form 2555 If you claimed the foreign housing deduction for federal purposes, enter the amount from column A in column B.
- k. Excess deductions of IRC Section 67(e) expenses from federal Schedule K-1 (Form 1041) – If you claimed the excess deduction for federal purposes, enter the amount from column A in column B. For California purposes, this amount is claimed as a miscellaneous itemized deduction. For more information, see instructions in Part III for line 21.

**Line 26** – Add line 11 through line 23 and line 25 in column B and column C. Enter the totals on this line in the appropriate columns.

#### Line 27 - Total

Subtract line 26 from line 10 in column B and column C. Enter the totals on this line in the appropriate column. These amounts should be the same as Form 540NR, line 14 and line 16, respectively.

In some cases the total on line 27 in column B or column C will be a negative number.

# Column D — Total Amounts Using California Law

Use this column to show the amount remaining after adjustments (subtractions or additions).

For each line, Section A, line 1 through line 7, and Sections B and C, line 1 through line 27 (See separate line instructions for lines 9b1 through 9b4.):

- 1. Subtract the amounts in column B from the amounts in column A.
- 2. Add the amounts in column C to the result of the calculation made in 1 above.
- 3. Enter the total in column D.

## Lines 9b1–9b4

For each line, Section B, lines 9b1 through 9b4, enter the amount from column B in column D as a negative number.

The total on line 27, column D should be the same as the amount on Form 540NR, line 17.

# Column E — California Amounts

Column E is used to show how much of the amount of income reported on Schedule CA (540NR), column D is taxable by California. The taxable amount depends on your residency status.

- Full-year California resident: A resident is taxed on all income from all sources, including income from sources outside California. Follow the "California Resident Amounts" instructions for each line below. Full-year residents use Form 540NR if filing jointly with a spouse/RDP who is a nonresident or a part-year resident.
- Full-year nonresident: A nonresident is only taxed on income derived from California sources. Follow the "California Nonresident Amounts" instructions for each line below.
- Part-year resident: A part-year resident is taxed on all income from all sources while a resident and only on income derived from California sources while a nonresident. Follow the instructions as stated in the Part-Year Resident Worksheet instructions.

Refer to instructions for each line below to be sure you are including the correct amounts.

### Section A – Income

#### Line 1 - Wages, Salaries, Tips, Etc.

**California resident amounts** – Enter the wages, salaries, tips, or other compensation that you received while a California resident. Active duty military personnel, who are domiciled in California and stationed in California, report their military income here. Get FTB Pub. 1032 for more information.

**California nonresident amounts** – If you worked in California while a nonresident, enter the wages, salaries, tips, or other compensation received for those California services.

#### Line 2 - Taxable Interest

**California resident amounts –** Enter the interest income received while a California resident.

**California nonresident amounts** – Enter the interest income received while a nonresident from an account or security that was used in a trade or business or was pledged as security for a loan, the proceeds of which were used in a trade or business located in California.

#### Line 3 - Ordinary Dividends

**California resident amounts –** Enter the ordinary dividends received while a California resident.

**California nonresident amounts** – Enter the ordinary dividends received while a nonresident from an account or security that was used in a trade or business or was pledged as security for a loan, the proceeds of which were used in a trade or business located in California.

#### Line 4a and b - IRA Distributions

**California resident amounts** – Enter the taxable portion of the IRA distributions received while a California resident. Include regular distributions, premature distributions, and any other money or property received from your IRA account or annuity.

For more information on traditional, Coverdell ESA, and Roth IRAs, get FTB Pub. 1005.

If this amount is a premature distribution and you owed the early distribution tax on your federal tax return, you generally owe this tax to California. Get form FTB 3805P, to figure any additional tax due on this amount.

**California nonresident amounts** – IRA distributions received by a nonresident are not taxable.

#### Line 5a and b - Pensions and Annuities (Taxable Amount)

**California resident amounts** – Enter the portion of taxable pension and annuity income received while a resident of California.

If this amount is a premature distribution and you owed the early distribution tax on your federal tax return, you generally owe this tax to California. Get form FTB 3805P to figure any additional tax due on this amount.

**California nonresident amounts** – Qualified retirement distributions received by a nonresident are not taxable.

For more information, get FTB Pub. 1005.

## Line 7 – Capital Gain or (Loss)

**California resident amounts** – Enter capital gains and losses from all sources while a California resident.

**California nonresident amounts** – Enter capital gains and losses from sources within California while a nonresident. Complete Schedule D (540NR) Worksheet for Nonresidents and Part-Year Residents, to compute this amount.

**Part-year resident amounts –** Complete Schedule D (540NR) Worksheet for Nonresidents and Part-Year Residents. Enter the amount from column E, line 4 (if there is an overall gain) or line 5 (if there is a loss) of that worksheet on the Part-Year Resident Worksheet, Section A, line 7, column C, that is located at the end of the Schedule CA (540NR) instructions.

#### Section B – Additional Income

#### Line 2a - Alimony Received

**California resident amounts –** Enter the alimony received while a California resident.

**California nonresident amounts –** Alimony received by a nonresident is not taxable.

#### Line 3 – Business Income or (Loss)

**California resident amounts** – Enter the total profits or losses (including losses allowed from passive activities) from all businesses conducted while a California resident.

**California nonresident amounts** – Enter the total amount of profits or losses (including losses allowed from passive activities) from all businesses sourced to California while a nonresident of California. California uses a mandatory market assignment method and single-sales factor apportionment to apportion business income to California. A nonresident may have California sourced income or apportionable business income if receiving income from intangibles or services from California sources.

If, as a nonresident, you derived income from a business, trade, or profession conducted partly within California and partly outside California, only income from the part conducted within California is considered California source income that you must report in column E. If there is any business relationship between the parts within and outside California (flow of goods, etc.), apportion the gross income or loss from the entire business. To determine the portion of income or loss from businesses engaged in multistate activities that you must report, use the apportionment formula described in Schedule R, Apportionment and Allocation of Income.

#### Line 4 – Other Gains or (Losses)

**California resident amounts** – Enter gains and losses (including losses allowed from passive activities) from all sources while a resident.

**California nonresident amounts** – Enter gains and losses from sources within California while a nonresident.

# Line 5 – Rental Real Estate, Royalties, Partnerships, S Corporations, Trusts, Etc.

**California resident amounts** – Enter your profit or loss (including losses allowed from passive activities) from all rents, royalties, partnerships, S corporations, LLCs, estates, and trusts that accrued while a California resident.

**California nonresident amounts** – Enter your profit or loss related to property or business located in California while a nonresident of California. Your Schedule K-1 (100S, 541, 565, or 568) will indicate the amount of S corporation, estate, trust, partnership, or LLC profit or loss derived from California sources.

**Part-year resident amounts** – Allocate income between the period of residency and the period of non residency in a manner that reflects the actual date of realization of partnership, S corporation, and certain trust income. In the absence of information that reflects the actual date of realization, the taxpayer allocates an annual amount on a proportional basis between the two periods, using a daily pro-rata methodology. For more information, get FTB Pub. 1100.

#### Line 6 - Farm Income or (Loss)

**California resident amounts** – Énter profit or loss (including losses allowed from passive activities) from all farming activity while a California resident.

**California nonresident amounts** – Enter profit or loss (including losses allowed from passive activities) for farming activity conducted in California while a nonresident of California.

#### Line 8z – Other Income

Identify the type of income reported in the space provided. If there is more than one item to report on line 8z, attach a statement that lists each item and enter the total of all individual items in column E.

#### Line 10 – Total

Add Section A, line 1 through line 7, and Section B, line 1 through line 7, line 9a, and line 9b1 through line 9b4, in column E. Enter the result on this line.

## Section C – Adjustments to Income

#### Line 14 - Moving Expenses

California law and federal law are no longer the same for moving expenses. If you moved:

- Into California in connection with your new job, enter the amount from line 14, column D, in line 14, column E.
- Out of California in connection with your new job, enter -0- on line 14, column E.

If you moved out of California in connection with your new job and received compensation from that job attributable to a California source, your moving expense adjustment will be limited by the ratio of California source compensation from the new job to total compensation from the new job.

#### Line 15 - Deductible Part Of Self-Employment Tax

If you claimed a deduction in column Å for self-employment tax paid, your California deduction is limited to a percentage of the total California deduction, line 15, column D. That percentage is the ratio of:

Self-employment income	Self-employment
reported	income reported
in column A	in column A
from all sources +	from CA sources
while a CA resident	while a nonresident = California ratio
Total self-employm	ient income
reported in column	A

Multiply your total California deduction, line 15, column D by the California ratio described above and enter the result on line 15, column E. If the California ratio is greater than 1.00, enter the amount from line 15, column D on line 15, column E. If the California ratio is less than zero, enter -0- on line 15, column E.

#### Line 16 and Line 20 - IRA, Keogh, SEP, and SIMPLE Deduction

The amount of the California deduction for IRA, Keogh, SEP, and SIMPLE contributions is generally the same as the federal deduction. However, the California deduction may be limited by California compensation or by California self-employment income. The amount of the California deduction for IRA contributions may not be the same as the federal deduction due to the SECURE Act repeal of maximum age 70 ½ for traditional IRA contributions to which California does **not** conform. See Section C, line 20, instructions for more information.

**Example:** Susan moved into California on December 1. She made contributions to her IRA and claimed a deduction of \$2,000 on her federal tax return. Her California wages were \$500. Her allowable deduction is the lesser of:

- The federal deduction of \$2,000.
- The California compensation of \$500.

Therefore, she enters \$500 on line 16, column E. She will make no entry in column B or column C.

Keogh, SEP, and SIMPLE deductions are limited to a percentage of the federal deduction.

Self-employment income reported in column E = California ratio Total self-employment income reported in column D

Multiply federal deductions by the California ratio described above and enter the result on line 16, column E. If the California ratio is greater than 1.00, enter the amount from line 16, column D on line 16, column E. If the California ratio is less than zero, enter -0- on line 16, column E. Get FTB Pub. 1005 for more information.

### Line 17 – Self-Employed Health Insurance Deduction

If you claimed a deduction in column A for payments you made to a health insurance plan while you were self-employed, your California deduction is limited to a percentage of the federal deduction. That percentage is the ratio of:

Total self-employment income reported in column E	=	California ratio
Total self-employment income reported in column D		

Multiply your federal deduction on line 17, by the California ratio described above and enter the result on line 17, column E. If the California ratio is greater than 1.00, enter the amount from line 16, column D on line 17, column E. If the California ratio is less than zero, enter -0- on line 17, column E.

#### Line 18 – Penalty on Early Withdrawal of Savings

Enter the interest penalties charged while a California resident.

## Line 19a – Alimony Paid

If you claimed a deduction in column D for alimony payments, first compute your California ratio:

California AGI (line 27, column E) (without the alimony deduction) = California ratio Total AGI (line 27, column D) (without the alimony deduction)

**California nonresident amounts** – Multiply the deduction (line 19a, column D) by the California ratio (see above) and enter the amount in line 19a, column E. If the California ratio is greater than 1.00, enter the amount from line 19a, column D on line 19a, column E. If the California ratio is less than zero, enter -0- on line 19a, column E.

**Part-year resident amounts** – Multiply the alimony paid while a nonresident by the California ratio (see above) to determine the nonresident portion. If the California ratio is greater than 1.00, use 1.00 for the California ratio. If the California ratio is less than zero, your nonresident portion of alimony paid is zero. Add the nonresident portion of alimony paid to the alimony paid while a resident. Enter the total in line 19a, column E.

#### Line 26

Add line 11 through line 23 and line 25 in column E. Enter the result on this line. Line 27 – Total Subtract line 26 from Section B, line 10 in column E. This is your California

AGI. Enter the result on this line. Also, enter this amount on Part IV, line 1. Also, transfer the amount from:

 Line 27, column B to Form 540NR, line 14. If column B is a negative number, transfer the amount as a positive

- number to Form 540NR, line 16.
  Line 27, column C to Form 540NR, line 16. If column C is a negative number, transfer the amount as a positive number to Form 540NR, line 14.
- Line 27, column E to Form 540NR, line 32. If you plan to itemize deductions, go to Part III.

# Part III Adjustments to Federal Itemized Deductions

**Important:** If you did not itemize deductions on your federal tax return but will itemize deductions on your California tax return, first complete federal Schedule A (Form 1040), Itemized Deductions. Then check the box at the top of Schedule CA (540NR), Part III and complete line 1 through line 30. Attach a copy of federal Schedule A (Form 1040) to your Form 540NR.

# Column A — Federal Amounts

### Line 1 through Line 16

Enter on line 1 through line 16 the same amounts you entered on your federal Schedule A (Form 1040), line 1 through line 16.

# Column B and Column C — Subtractions and Additions

Use these columns to enter subtractions and additions to the federal amounts in column A that are necessary because of differences between California and federal law. Enter all amounts as positive numbers unless instructed otherwise.

#### Line 1 through Line 4

**Employees and independent contractors** – Taxpayers classified as independent contractors for federal purposes and classified as employees for California purposes may claim the amount of self-employed health insurance deduction for federal purposes as a medical and dental expense deduction for California purposes. Combine the amount paid for self-employed health insurance with other medical and dental expenses (as applicable). The total amount of the medical and dental expenses is subject to the 7.5% of federal AGI threshold. Enter the difference between the medical and dental expense deduction allowed for California and federal on line 4, column C.

**Health Savings Account (HSA) Distributions –** If you received a tax-free HSA distribution for qualified medical expenses, enter the qualified expenses paid that exceed 7.5% of federal AGI on line 4, column C.

#### Line 5a – State and Local Taxes

California does not allow a deduction for state and local income tax (including limited partnership tax and income or franchise tax paid by corporations) and State Disability Insurance (SDI) or state and local general sales tax. Enter that amount on line 5a, column B.

**Line 5e** – The federal deduction for state and local tax is limited to \$10,000 (\$5,000 for married filing separate) for the aggregate of state and local

income taxes and property taxes. California does not conform. If your deduction was limited under federal law, enter an adjustment on line 5e, column C for the amount over the federal limit.

#### Line 6 – Other Taxes

California does not allow a deduction for foreign income taxes. Enter that amount on line 6, column B.

Federal law suspended the deduction for foreign property taxes. California does not conform. Enter the amount on line 6, column C.

**Generation skipping transfer tax** – Tax paid on generation skipping transfers is not deductible under California law. Enter the amount of generation skipping tax included in line 6, column A on line 6, column B.

#### Line 8 – Home Mortgage Interest

Federal law limited the mortgage interest deduction acquisition debt maximum from \$1,000,000 (\$500,000 for married filing separately) to \$750,000 (\$375,000 for married filing separately). California does not conform. If your deduction was limited under federal law, enter an adjustment on line 8, column C for the amount over the federal limit.

Federal law suspended the deduction on up to \$100,000 (\$50,000 for married filing separately) for interest on home equity indebtedness, unless the loan is used to buy, build, or substantially improve the taxpayer's home that secures the loan. California does not conform. If your deduction was limited under the federal law, enter an adjustment on line 8, column C for the amount over the federal limit.

**Mortgage interest credit** – If you reduced your federal mortgage interest deduction by the amount of your mortgage interest credit (from federal Form 8396, Mortgage Interest Credit), increase your California itemized deductions by the same amount. Enter the amount of your federal mortgage interest credit on line 8, column C.

## Line 8d – Mortgage Insurance Premiums

California does not allow a deduction for mortgage insurance premiums. Enter the amount from column A, line 8d on column B, line 8d.

#### Line 9 – Investment Interest Expense

Your California deduction for investment interest expense may be different from your federal deduction. Use form FTB 3526, Investment Interest Expense Deduction, to figure the amount to enter on line 9, column B or column C.

#### Line 11 – Gifts By Cash Or Check

**Qualified charitable contributions** – Your California deduction may be different from your federal deduction. California limits the amount of your deduction to 50% of your federal AGI. Figure the difference between the amount allowed using federal law and the amount allowed using California law. Enter the difference on line 11, column B.

**College athletic seating rights** – Federal law no longer allows for a charitable deduction for amounts paid to an institution of higher education in exchange for college athletic seating rights. California does not conform. Enter the amount on line 11, column C.

**College access tax credit** – If you deducted a charitable contribution amount for the College Access Tax Credit Fund on your federal Schedule A (Form 1040) and are claiming the College Access Tax Credit on your Form 540NR, enter the amount used to calculate the College Access Tax Credit on line 11, column B.

**Charitable contribution deduction disallowance** – California disallows a charitable contribution deduction to an educational organization that is a postsecondary institution or to the Key Worldwide Foundation to a taxpayer who meets all of the following:

- They are charged as a defendant in any of several specified criminal complaints as listed in R&TC Section 17275.4.
- There is a final determination of their guilt with regard to a violation of any offense arising out of that criminal complaint.
- There is a finding that they took the deduction unlawfully.

For more information, see R&TC Section 17275.4. Enter the amount of this deduction on line 11, column B.

# Line 12 – Other Than By Cash Or Check

**Qualified charitable contributions** – Your California deduction may be different from your federal deduction. California limits the amount of your deduction to 50% of your federal AGI. Figure the difference between the amount allowed using federal law and the amount allowed using California law. Enter the difference on line 12, column B.

**Charitable contribution deduction disallowance -** California disallows a charitable contribution deduction to an educational organization that is a postsecondary institution or to the Key Worldwide Foundation to a taxpayer who meets all of the following:

- They are charged as a defendant in any of several specified criminal complaints as listed in R&TC Section 17275.4.
- There is a final determination of their guilt with regard to a violation of any offense arising out of that criminal complaint.
- There is a finding that they took the deduction unlawfully.

For more information, see R&TC Section 17275.4. Enter the amount of this deduction on line 12, column B.

# Line 13 – Carryover From Prior Year

**Charitable contribution carryover deduction** – If deducting a prior year charitable contribution carryover, and the California carryover is larger than the federal carryover, enter the additional amount on line 13, column C.

# Carryover deduction of appreciated stock contributed to a private

foundation prior to January 1, 2002 – If deducting a charitable contribution carryover of appreciated stock donated to a private operating foundation prior to January 1, 2002, and the fair market value allowed for federal purposes is larger than the basis allowed for California purposes, enter the difference on line 13, column B.

# Line 15 - Casualty or Theft Loss(es)

Under federal law, the personal casualty and theft loss deduction is suspended, with exception for personal casualty gains. Federal allows a deduction for personal casualty and theft loss incurred in a federally declared disaster. California does not conform.

California allows personal casualty and theft loss and disaster loss deductions. If you have personal casualty and theft loss and/or disaster loss, complete another federal Form 4684, Casualties and Thefts, using California amounts. Enter the difference between the federal and California amount in column B or column C.

#### Line 16 – Other Itemized Deductions

**Unreimbursed impairment-related work expenses** – If you completed federal Form 2106, prepare a second set of forms reflecting your employee business expense using California amounts (i.e., following California law). Include your entertainment expenses, if any, on line 5 of federal Form 2106 for California purposes.

Generally, California law conforms with federal law and no adjustment is needed. However, differences occur when:

- Assets (requiring depreciation) were placed in service before January 1, 1987. Figure the depreciation based on California law.
- Federal employees who were on temporary duty status. California does not conform to the federal provision that expanded temporary duties to include prosecution duties, in addition to investigative duties. Therefore, travel expenses paid or incurred in connection with temporary duty status (exceeding one year), involving the prosecution (or support of the prosecution) of a federal crime, should not be included in the California amount.

Compare federal Form 2106, line 10 and the form completed using California amounts. Enter the difference between the federal and California amount in column B or column C.

**Gambling Losses** – California lottery losses are not deductible for California. Enter the amount of California lottery losses included in line 16, column A on line 16, column B.

**Federal estate tax** – Federal estate tax paid on income in respect of a decedent is not deductible for California. Enter the amount of federal estate tax included in line 16, column A on line 16, column B.

**Claim of right** – If you had to repay an amount that you included in your income in an earlier year, because at the time you thought you had an unrestricted right to it, you may be able to deduct the amount repaid from your income for the year in which you repaid it. Or, if the amount you repaid is more than \$3,000, you may take a credit against your tax for the year in which you repaid it, whichever results in the least tax.

If the amount repaid was not taxed by California, no deduction or credit is allowed.

Social security benefits are not taxable by California and the repayment would not qualify for claim of right deduction or credit. If you deducted the repayment of Social Security benefits on your federal tax return, enter the amount of the federal deduction on line 16, column B.

If you claimed a credit for the repayment on your federal tax return and are deducting the repayment for California, enter the allowable deduction on line 16, column C.

If you deducted the repayment on your federal tax return and are taking a credit for California, enter the amount of the federal deduction on line 16, column B. To help you determine whether to take a credit or deduction, see the Repayment section of federal Publication 525, Taxable and Nontaxable Income. Remember to use the California tax rate in your computations. If you choose to take the credit instead of the deduction for California, add the credit

amount on line 88, the total payment line, of the Form 540NR. To the left of the total, write "IRC 1341" and the amount of the credit.

#### Line 19 through Line 22 – Job Expenses and Certain Miscellaneous Deductions

Under federal law, the federal deduction for miscellaneous itemized deductions subject to the 2% floor is suspended. California does not conform.

#### Line 19 – Unreimbursed Employee Expenses

Prepare federal Form 2106 reflecting your employee business expense using California amounts (i.e., following California law). Include your entertainment expenses, if any, on line 5 of federal Form 2106 for California purposes.

Enter the amount from line 10 of federal Form 2106 on line 19.

#### Line 20 – Tax Preparation Fees

Enter the fees you paid for preparation of your tax return, including fees paid for filing your return electronically. If you paid your tax by credit or debit card, include the convenience fee you were charged on line 21 instead of this line.

#### Line 21 – Other Expenses

Enter the total amount you paid to produce or collect taxable income and manage or protect property held for earning income.

List the type of each expense next to line 21 and enter the total of these expenses on line 21. If you are filing a paper return and you can't fit all your expenses on the line next to line 21, attach a statement showing the type and amount of each expense.

Examples of expenses to include on line 21 are:

- Certain legal and accounting fees.
- Custodial fees (for example, trust account).
- Casualty and theft losses of property used in performing services as an employee from federal Form 4684, lines 32 and 38b, or federal Form 4797, line 18a.
- Deduction for repayment of amounts under a claim of right if \$3,000 or less
- Excess deduction on termination of an estate or trust.

Claim of right - If you had to repay an amount that you included in your income in an earlier year, because at the time you thought you had an unrestricted right to it, you may be able to deduct the amount repaid from your income for the year in which you repaid it. If the amount you repaid is less than \$3,000, the deduction is subject to the 2% AGI limit for California purposes. If you are deducting the repayment for California, enter the allowable deduction on line 21.

If the amount repaid was not taxed by California, no deduction is allowed.

## Line 27 – Other Adjustments

Adoption-related expenses – If you deducted adoption-related expenses on your federal Schedule A (Form 1040) and are claiming the adoption cost credit on your Form 540NR, enter the amount of the adoption cost credit claimed as a negative number on line 27.

Nontaxable income expenses - If, on federal Schedule A (Form 1040), you claim expenses related to producing income taxed under federal law but not taxed by California, enter the amount as a negative number on line 27.

You may claim expenses related to producing income taxed by California law but not taxed under federal law by entering the amount as a positive number on line 27.

State legislator's travel expenses – Under California law, deductible travel expenses for state legislators include only those incurred while away from their places of residence overnight. Figure the difference between the amount allowed using federal law and the amount allowed using California law. Enter the difference as a negative number on line 27.

Interest on loans from utility companies - Taxpayers are allowed a tax deduction for interest paid or incurred on a public utility company financed loan that is used to purchase and install energy efficient equipment or products, including zone-heating products for a qualified residence located in California. Federal law has no equivalent deduction. Enter the difference as a positive number on line 27.

### Line 29 – California Itemized Deductions

Is the amount on Form 540NR, line 13 more than the amount shown below for your filing status?

- ) -	5
	or married/RDP filing separately\$212,288
Head of	of household
Marrie	d/RDP filing jointly or qualifying widow(er)\$424,581
NO	Transfer the amount from line 28 to line 29. Do not complete the
	Itemized Deductions Worksheet.
YFS	Complete the Itemized Deductions Worksheet in the next column.

#### Note:

- If you are married/RDP and file a separate tax return, you and your ٠ spouse/RDP must either both itemize your deductions or both take the standard deduction.
- Also, if someone else can claim you as a dependent, claim the greater of the standard deduction or your itemized deductions. See the "California Standard Deduction Worksheet for Dependents" in your California 540NR Booklet to figure your standard deduction.
- Military pay of a servicemember domiciled outside of California cannot be used to reduce the amount of this deduction. Modify your federal AGI used to compute this limitation by subtracting your military pay from federal AGI. Get FTB Pub. 1032 for more information.

	Itemized Deductions Worksheet
1.	Amount from Schedule CA (540NR), Part III, line 28 1
2.	Add the amounts on federal Schedule A (Form 1040),
	line 4, line 9, and line 15 plus any gambling losses
	included on line 16, if applicable (or on Schedule A (Form 1040NR),
	line 6 plus any investment interest expense and gambling
	losses included on line 7, as applicable) 2
3.	Subtract line 2 from line 1. If the result is -0-, stop.
	Enter the amount from line 1 above on Schedule
	CA (540NR), Part III, line 29 3
4.	Multiply line 3 by 80% (.80) 4
5.	Enter the amount from Form 540NR, line 13 5
6.	Enter the amount from line 29 instructions in the previous
	column for your filing status
7.	Subtract line 6 from line 5
	If the result is -0- or less <b>stop</b> . Enter the amount from
	line 1 above on Schedule CA (540NR), Part III, line 29
8.	Multiply line 7 by 6% (.06)
9.	Compare the amounts on line 4 and line 8.
	Enter the smaller amount here
10.	Total itemized deductions. Subtract line 9 from line 1.
	Enter the result here and on Schedule CA (540NR),
	Part III, line 29 10

### Line 30 – Amount from Line 29 or Standard Deduction

If your filing status is Married/RDP filing separately and your spouse itemizes, enter the amount from line 29 (even if the standard deduction is larger).

# Part IV California Taxable Income

### Line 1 – California AGI

Enter your California AGI from Part II, line 27, column E.

#### Line 3 – Deduction Percentage

Divide Part II, line 27, column E by Part II, line 27, column D. Carry the decimal to four places. This number may not be greater than 1.0000. If the result is greater than 1.0000, enter 1.0000.

#### Line 5 - California Taxable Income

Subtract line 4 from line 1. If less than zero, enter -0-. Enter this amount on Form 540NR, line 35.

# Franchise Tax Board Privacy Notice on Collection

Our privacy notice can be found in annual tax booklets or online. Go to ftb.ca.gov/privacy to learn about our privacy policy statement, or go to ftb.ca.gov/forms and search for 1131 to locate FTB 1131 EN-SP, Franchise Tax Board Privacy Notice on Collection. To request this notice by mail, call 800.338.0505 and enter form code 948 when instructed.

(continued on next page)

Part-Year Resident Worksheet	A	В	C
<b>nportant:</b> Part-year residents use this worksheet to determine the amounts to enter n Schedule CA (540NR), column E, Part II, Section A, line 1 through line 7, and ection B, line 1 through line 10.	California Resident Amounts	California Nonresident Amounts	<b>Total</b> Combine column <i>A</i> and column B
	Amounts reported on Schedule CA (540NR) column D earned or received while you were a CA resident	Amounts reported on Schedule CA (540NR) column D earned or received from CA sources while you were a nonresident	Transfer amounts to Schedule CA (540NR), column E
ection A – Income			
1 Wages, salaries, tips, etc 1			
2 b Taxable interest			
<b>b</b> Ordinary dividends. See instructions			
4 b IRA distributions. See instructions			
<b>5 b</b> Pensions and annuities. See instructions			
<b>b</b> Social security benefits			
7 Capital gain or (loss). See instructions			
ection B – Additional Income			
I Taxable refunds, credits, or offsets of state and local income taxes 1			
2 a Alimony received. See instructions 2a			
Business income or (loss). See instructions			
Conter gains or (losses) 4			
6 Rental real estate, royalties, partnerships, S corporations, trusts, etc.			
See instructions			
<b>6</b> Farm income or (loss) <b>6</b>			
Unemployment compensation   7			
3 Other income.			
a Federal net operating loss			
b Gambling income			
c Cancellation of debt 8c			
d Foreign earned income exclusion from federal Form 2555			
e Taxable Health Savings Account distribution			
f Alaska Permanent Fund dividends 8f			
g Jury duty pay			
h Prizes and awards			
i Activity not engaged in for profit income			
j Stock options			
<ul> <li>k Income from the rental of personal property if you engaged in the rental for profit but were not in the business of renting such property</li></ul>			
I Olympic and Paralympic medals and USOC prize money			
m IRC Section 951(a) inclusion			
n IRC Section 951A(a) inclusion			
o IRC Section 461(I) excess business loss adjustment 80			
<b>p</b> Taxable distributions from an ABLE account			
z Other income. List type and amount.			
▶ 8z			
<b>a</b> Total other income. Add lines 8a through 8z			
b1 Disaster loss deduction from form FTB 3805V 9b1			
b2 NOL deduction from form FTB 3805V9b2			
<b>b3</b> NOL from form FTB 3805Z, 3807, or 3809			
<b>b4</b> Student loan discharged due to closure of a for-profit school			
<ul> <li>Totals: Combine Section A, line 1 through line 7, and Section B, line 1 through line 7, and line 9a through line 9b4 in column C. Transfer the amounts from column C, Section A, line 1 through line 7, and Section B, line 1 through line 10, to Schedule CA (540NR), column E, Section A, line 1 through line 7, and Section B, line 1 through line 10.</li> </ul>			
art-Year Resident Worksheet – Part-year residents use this worksheet to determine the rough line 7, and Section B, line 1 through line 10.			
<ul> <li>olumn A: For the part of the year you were a resident, follow the "California Reside olumn B: For the part of the year you were a nonresident, follow the "California Nonio olumn C: For each line, combine column A and column B of the worksheet. Transfer column E, Part II, Section A, line 1 through line 7, and Section B, line 1 thr</li> </ul>	esident Amounts" instruct the amounts in column C (	ions. Enter the result in co	olumn B of the worksh

column E, Part II, Section A, line 1 through line 7, and Section B, line 1 through line 10. Important: If completing Section A, line 7 or Section B, line 5, see the column E, part-year resident instructions for those lines.

# Visit our website:

# Visit our website:

# Visit our website:

# 2021 Instructions for California Schedule D (540NR)

California Capital Gain or Loss Adjustment

References in these instructions are to the Internal Revenue Code (IRC) as of January 1, 2015, and to the California Revenue and Taxation Code (R&TC).

# What's New

**Gross Income Exclusion for Bruce's Beach** – Effective September 30, 2021, California law allows an exclusion from gross income for the first time sale in the taxable year in which the land within Manhattan State Beach, known as "Peck's Manhattan Beach Tract Block 5" and commonly referred to as "Bruce's Beach" is sold, transferred, or encumbered. A recipient's gross income does not include the following:

- Any sale, transfer, or encumbrance of Bruce's Beach;
- Any gain, income, or proceeds received that is directly derived from the sale, transfer, or encumbrance of Bruce's Beach.

# **General Information**

In general, for taxable years beginning on or after January 1, 2015, California law conforms to the Internal Revenue Code (IRC) as of January 1, 2015. However, there are continuing differences between California and federal law. When California conforms to federal tax law changes, we do not always adopt all of the changes made at the federal level. For more information, go to **ftb.ca.gov** and search for **conformity**. Additional information can be found in FTB Pub. 1001, Supplemental Guidelines to California Adjustments, the instructions for California Schedule CA (540), California Adjustments - Residents, or Schedule CA (540NR), California Adjustments - Nonresidents or Part-Year Residents, and the Business Entity tax booklets.

The instructions provided with California tax forms are a summary of California tax law and are only intended to aid taxpayers in preparing their state income tax returns. We include information that is most useful to the greatest number of taxpayers in the limited space available. It is not possible to include all requirements of the California Revenue and Taxation Code (R&TC) in the instructions. Taxpayers should not consider the instructions as authoritative law.

For purposes of California income tax, references to a spouse, husband, or wife also refer to a California registered domestic partner (RDP), unless otherwise specified. When we use the initials RDP they refer to both a California registered domestic "partner" and a California registered domestic "partnership," as applicable. For more information on RDPs, get FTB Pub. 737, Tax Information for Registered Domestic Partners.

# **Purpose**

Full-year nonresidents or part-year residents report gains and losses as if they were full-year residents for the entire year using California amounts. Therefore, all gains and losses must be reported. Full-year nonresidents or part-year residents complete Schedule D (540NR), California Capital Gain or Loss Adjustment, and the Schedule D (540NR) Worksheet for Nonresident and Part-Year Residents, in order to complete column E on Schedule CA (540NR).

For nonresidents, the computation of California taxable income, capital loss carryovers, and capital loss limitations are determined based upon California source income and loss items only. For purposes of calculating California taxable income, the character of gains and losses on the sale or exchange of property used in the trade or business or certain involuntary conversions (IRC Section 1231) are determined by netting California source IRC Section 1231 gains and losses only.

If you moved in or out of California during the year, get FTB Pub.1100, Taxation of Nonresidents and Individuals Who Change Residency.

Get FTB Pub. 1001, for more information about the following:

- Disposition of property inherited before 1987.
- Gain on the sale or disposition of a qualified assisted housing development to low-income residents or to specific entities maintaining housing for low-income residents.
- · Capital loss carryback.

# **Important Information**

#### Installment Sales.

If you sold property at a gain (other than publicly traded stocks or securities) and you will receive a payment in a tax year after the year of sale, report the sale on the installment method unless you elect not to do so. Get form FTB 3805E, Installment Sale Income. Also, use that form if you received a payment in 2021, for an installment sale made in an earlier year.

You may elect to not use the installment sale method for California by reporting the entire gain on Schedule D (540NR) (or Schedule D-1, Sales of Business Property, for business assets) in the year of the sale and filing your return on or before the due date.

## At-Risk Rules and Passive Activity Limitations.

If you dispose of (1) an asset used in an activity to which the at-risk rules apply, or (2) any part of your interest in an activity to which the at-risk rules apply, and you have amounts in the activity for which you are not at risk, get and complete federal Form 6198, At-Risk Limitations, using California amounts to figure your California deductible loss under the at-risk rules. Once a loss becomes allowable under the at-risk rules, it becomes subject to the passive activity rules. Get form FTB 3801, Passive Activity Loss Limitations.

## Capital Assets.

The Tax Cuts and Jobs Act (TCJA) amended IRC Section 1221 excluding a patent, invention, model or design (whether or not patented), and a secret formula or process held by the taxpayer who created the property (and certain other taxpayers) from the definition of a capital asset. California does not conform. Report your capital assets on Schedule D (540NR).

# **Specific Line Instructions**

# Line 1 – List each capital asset transaction.

**Column (a) – Description of property.** Describe the asset you sold or exchanged.

**Column (b) – Sales price.** Enter in this column either the gross sales price or the net sales price. If you received federal Form 1099-B, Proceeds From Broker and Barter Exchange Transactions; federal Form 1099-S, Proceeds From Real Estate Transactions; or similar statement showing the gross sales price, enter that amount in column (b). However, if box 6 of federal Form 1099-B indicates that net proceeds were reported to the Internal Revenue Service, enter that net amount in column (b). If you entered the net amount in column (b), **do not** include the commissions and option premiums in column (c).

**Column (c) – Cost or other basis.** In general, the cost or other basis is the cost of the property plus purchase commissions and improvements, minus depreciation, amortization, and depletion. Enter the cost or adjusted basis of the asset for California purposes. Use your records and California tax returns for years before 1987 to determine the California amount to enter in column (c). If you used an amount other than cost as the original basis, your federal basis may be different from your California basis. Other reasons for differences include:

• Depreciation Methods and Property Expensing – Before 1987, California law disallowed the use of accelerated cost recovery system (ACRS) and disallowed the use of an asset depreciation range 20% above or below the standard rate. Before 1999, California had different limits on the expensing of property under IRC Section 179. California law permits rapid write-off of certain property such as solar energy systems, pollution control devices, and property used in an Enterprise Zone, Local Agency Military Base Recovery Area, Targeted Tax Area, or Los Angeles Revitalization Zone.

- S Corporation Stock Prior to 1987, California law did not recognize S corporations and your California basis in S corporation stock may differ from your federal basis. In general, your California basis will be cost-adjusted for income, loss, and distributions received after 1986, while your stock was California S corporation stock. Your federal basis will be cost-adjusted for income, loss, and distributions received during the time your stock qualified for federal S corporation treatment. Effective for taxable years beginning on or after January 1, 2002, any corporation with a valid federal S corporation election is considered an S corporation for California purposes. Existing law already requires federal C corporations to be treated as C corporations for California purposes.
- **Special Credits** California law authorizes special tax credits not allowed under federal law or computed differently under federal law. If you claimed special credits related to capital assets, reduce your basis in the assets by the amount of credit.

Other adjustments may apply differently to the federal and California basis of your capital assets. Figure the original basis of your asset using the California law in effect when the asset was acquired, and adjust it according to provisions of California law in effect during the period of your ownership.

# Column (e) - Gain.

- Qualified Small Business Stock California does not conform to the qualified small business stock deferral and gain exclusion under IRC Sections 1045 and 1202. Enter the entire gain realized in column (e).
- Qualified Opportunity Zone Funds California does not conform to the deferral and exclusion of capital gains reinvested or invested in qualified opportunity zone funds under IRC Sections 1400Z-1 and 1400Z-2. Enter the entire gain amount in column (e). If, for California purposes, gains from investment in qualified opportunity zone property had been included in income during previous taxable years, do not include the gain in the current year income.

# Line 2 – Net gain or (loss) shown on California Schedule(s) K-1 (100S, 541, 565, and 568).

Combine gain(s) and loss(es) from all California Schedule(s) K-1 (100S, 541, 565, and 568), Share of Income, Deductions, Credits, etc. See California Schedule K-1 (100S, 541, 565, and 568) instructions for more information on capital gains and losses. Enter the net loss on line 2, column (d) or the net gain on line 2, column (e).

# Line 3 - Capital gain distributions.

If you receive federal Form 2439, Notice to Shareholder of Undistributed Long-Term Capital Gains, from a mutual fund, do not include the **undistributed** capital gain dividends on Schedule D (540NR). If you receive federal Form 1099-DIV, Dividends and Distributions, enter the amount of **distributed** capital gain dividends.

# Line 6 – 2020 California capital loss carryover.

If you had California capital loss carryover from 2020, recalculate those losses as if you had been a resident for all prior years. Enter this amount on line 6. Get FTB Pub. 1100 for more information.

# Line 8 – Net gain or loss.

If the amount on line 4 is more than the amount on line 7, subtract line 7 from line 4. Enter the difference as a gain on line 8.

If the amount on line 7 is more than the amount on line 4, subtract line 4 from line 7 and enter the difference as a negative amount on line 8.

Use the worksheet on the next page to figure your capital loss carryover to 2022.

## Line 9

If line 8 is a net capital loss, enter the smaller of the loss on line 8 or \$3,000 (\$1,500 if married or an RDP filing a separate return).

## Line 12a

Compare the amounts entered on line 10 and line 11 to figure the adjustment to enter on Schedule CA (540NR), Part II, Section A, line 7, column B.

## For example:

#### Loss on line 10 is less than loss on line 11.

	Federal loss on line 10 is	(\$1,000)
	California loss on line 11 is	
	Difference between line 10 and line 11	.\$1,000
_		

## Gain on line 10 and loss on line 11.

Federal gain on line 10 is	.\$3,000
California loss on line 11 is.	
Difference between line 10 and line 11	.\$6,000

### Line 12b

Compare the amounts entered on line 10 and line 11 to figure the adjustment to enter on Schedule CA (540NR), Part II, Section A, line 7, column C.

## For example:

Loss on line 10 is more than loss on line 11.	
Enderal loss on line 10 is	

Loss on line 10 and gain on line 11.	
Difference between line 11 and line 10	
California loss on line 11 is (\$1,000)	
Federal loss on line 10 is	

-----

Federal loss on line 10 is	(\$2,000)
California gain on line 11 is	\$5,000
Difference between line 10 and line 11	\$7,000

# Franchise Tax Board Privacy Notice on Collection

Our privacy notice can be found in annual tax booklets or online. Go to **ftb.ca.gov/privacy** to learn about our privacy policy statement, or go to **ftb.ca.gov/forms** and search for **1131** to locate FTB 1131 EN-SP, Franchise Tax Board Privacy Notice on Collection. To request this notice by mail, call 800.338.0505 and enter form code **948** when instructed.

	California Capital Loss Carryover Worksheet For Full-Year Residents
1.	Loss from Schedule D (540NR), line 11, stated as a positive number
2.	Amount from Form 540NR, line 17
3.	Amount from Form 540NR, line 18
4.	Subtract line 3 from line 2. If less than zero, enter as a negative amount
5.	Combine line 1 and line 4. If less than zero, enter -0
6.	Enter loss from Schedule D (540NR), line 8 as a positive number
7.	Enter the smaller of line 1 or line 5
8.	Subtract line 7 from line 6. This is your capital loss carryover to 2022

# Schedule D (540NR) Worksheet for Nonresidents and Part-Year Residents

Complete Schedule D (540NR) first.

Full-year Nonresidents: Complete column A and column B only. Enter the amount shown in column B, line 4 (if there is an overall gain) or line 5 (if there is a loss), on Schedule CA (540NR), Part II, Section A, line 7, column E.

## Part-year Residents:

1

2

3

4

lin 5

Enter the number of days during the year you were a CA resident:

Enter the number of days during the year you were a nonresident: \_

Column A, line 1 through line 5 should be the same as the amounts shown on Schedule D (540NR), lines 4, 5, 6, 8, and 9 respectively.

Columns A and B, line 3, should show a carryover amount that has been computed as if you had been a resident in all prior years for column A and as if you had been a nonresident for all prior years for column B.

**Columns C and D** should be completed taking into account the dates of the transactions. For column C, multiply the amount in column A by the number of days you were a resident divided by 365 days. For column D, multiply the amount in column B by the number of days you were a nonresident divided by 365 days. However, if it's a leap year, use 366 days instead of 365 days.

Line 4 If the amount shown in column E is a gain, enter that amount on Schedule CA (540NR) Part-Year Resident Worksheet, Section A, line 7, column C. If a loss, go to line 5.

Line 5 Enter the amount shown in column E on Schedule CA (540NR) Part-Year Resident Worksheet, Section A, line 7, column C.

	A	В	С	D	E
	Enter total as if you were a CA resident for the entire year.	Enter amounts earned or received from CA sources as if you were a nonresident for the entire year.	Enter amounts earned or received during the portion of the year you were a <b>CA resident</b> .	Enter amounts earned or received from CA sources during the portion of the year you were a <b>nonresident</b> .	<b>Total</b> Combine column C and column D.
Gains					
Losses					
Prior year loss carryover.					
Combine line 1 through line 3.					
Enter the smaller of the loss on line 4 or \$3,000 (\$1,500 if married/RDP filing separately).					

### Capital Loss Carryover Worksheet

Complete this worksheet only if at the end of the year you were a resident and line 4, column A above shows a loss or at the end of the year you were a nonresident and line 4, column B above shows a loss. In completing this worksheet, if you were a resident at the end of the year, use the column A amounts shown above; if you were a nonresident, use the column B amounts.

1	Enter the total loss from the Schedule D (540NR) Worksheet, line 5, as a positive number
2	Amount from Form 540NR, line 17
3	Amount from Form 540NR, line 18
4	Subtract line 3 from line 2. If less than zero, enter as a negative amount
5	Combine line 1 and line 4. If less than zero, enter -0-
6	Enter the total loss from Schedule D (540NR) Worksheet, line 4, as a positive number
7	Enter the smaller of line 1 or line 5
8	Subtract line 7 from line 6. This is your capital loss carryover to 2022

# Visit our website:

_			
	Total tax you expect to owe. This is the amount you expect to enter on Form 540, line 65; or Form 540NR, line 75 Payments and credits:	1	00
	a California income tax withheld (including real estate and nonresident withholding) 2a	00	
	<ul> <li>b California estimated tax payments and amount applied from your 2020 tax return 2b</li></ul>	00	
	c Other payments and credits (including any tax payments made with any previous form FTB 3519)	00	
3	Total tax payments and credits. Add line 2a, line 2b, and line 2c	3	00
4	<ul> <li>Tax due. Is line 1 more than line 3?</li> <li>No. Stop here. You have no tax due. Do not mail form FTB 3519. If you file your tax return by October 17, 202 instructions), the automatic extension will apply.</li> <li>Yes. Subtract line 3 from line 1 and enter on line 4. This is your tax due. For online payments, do not mail the for information. If you meet the requirements of the Mandatory e-Pay program, you must make all payments electror year or amount. Go to ftb.ca.gov/e-pay. For check or money order payments, using black or blue ink, complete year.</li> </ul>	2 (fiscal year filer – see rm, go to <b>ftb.ca.gov/pay</b> for mor nically, regardless of the taxable	
	your of allound do to have gove pup for chock of money of do paymonto, doing black of blac hit, complete		

FTB 3519. Enter the tax due amount from line 4 as the "Amount of payment." Make your check or money order payable to the "Franchise Tax Board," and write your SSN or ITIN and "2021 FTB 3519" in the "For" section. Enclose, but **do not** staple your payment to form FTB 3519 and mail to: **FRANCHISE TAX BOARD, PO BOX 942867, SACRAMENTO CA 94267-0008.** 

# Visit our website:

# **2021 Instructions for Form FTB 3514**

# **California Earned Income Tax Credit**

References in these instructions are to the Internal Revenue Code (IRC) as of January 1, 2015, and to the California Revenue and Taxation Code (R&TC).

# **General Information**

In general, for taxable years beginning on or after January 1, 2015, California law conforms to the Internal Revenue Code (IRC) as of January 1, 2015. However, there are continuing differences between California and federal law. When California conforms to federal tax law changes, we do not always adopt all of the changes made at the federal level. For more information, go to **ftb.ca.gov** and search for **conformity**. Additional information can be found in FTB Pub. 1001, Supplemental Guidelines to California Adjustments, the instructions for California Schedule CA (540), California Adjustments - Residents, or Schedule CA (540NR), California Adjustments - Nonresidents or Part-Year Residents, and the Business Entity tax booklets.

The instructions provided with California tax forms are a summary of California tax law and are only intended to aid taxpayers in preparing their state income tax returns. We include information that is most useful to the greatest number of taxpayers in the limited space available. It is not possible to include all requirements of the California Revenue and Taxation Code (R&TC) in the instructions. Taxpayers should not consider the instructions as authoritative law.

## **Registered Domestic Partners (RDPs)**

For purposes of California income tax, references to a spouse, husband, or wife also refer to a California RDP, unless otherwise specified. When we use the initials RDP they refer to both a California registered domestic "partner" and a California registered domestic "partnership," as applicable. For more information on RDPs, get FTB Pub. 737, Tax Information for Registered Domestic Partners.

## California Earned Income Tax Credit (EITC)

The refundable California EITC is available to taxpayers who earned wage income subject to California withholding and/or have net earnings from self-employment. This credit is similar to the federal Earned Income Credit (EIC) but with different income limitations. The CA EITC reduces your California tax obligation, or allows a refund if no California tax is due. You do not need a child to qualify, but must file a California income tax return to claim the credit and attach a completed form FTB 3514, California Earned Income Tax Credit.

# Young Child Tax Credit (YCTC)

For taxable years beginning on or after January 1, 2019, the refundable YCTC is available to taxpayers who also qualify for the CA EITC and who have at least one qualifying child who is younger than six years old as of the last day of the taxable year. The maximum amount of credit allowable for a qualified taxpayer is \$1,000. The credit amount phases out as earned income exceeds the threshold amount of \$25,000, and completely phases out at \$30,000. For more information, see Step 8, Qualifications for Young Child Tax Credit (YCTC) in the instructions.

# **Expansion for Credits Eligibility**

For taxable years beginning on or after January 1, 2020, California expanded EITC and YCTC eligibility to allow either the federal Individual Tax Identification Number (ITIN) or the Social Security Number (SSN) to be used by all eligible individuals, their spouses, and qualifying children. If an ITIN is used, eligible individuals should provide identifying documents upon request of the Franchise Tax Board (FTB). Any valid SSN can be used, not only those that are valid for work. Additionally, upon receiving a valid SSN, the individual should notify the FTB in the time and manner prescribed by the FTB. The YCTC is available if the eligible individual or spouse has a qualifying child younger than six years old. For more information, see General Information B, Differences in California and Federal Law, Specific Instructions for line 7, and go to **ftb.ca.gov** and search for **eitc**.

### Worker Status: Employees and Independent Contractors

Some individuals may be classified as independent contractors for federal purposes and employees for California purposes, which may also cause changes in how their income and deductions are classified. For more information, see Specific Instructions, Step 5, line 13 and line 18.

# **A** Purpose

Use form FTB 3514 to determine whether you qualify to claim the EITC and YCTC credits, provide information about your qualifying children, if applicable, and to figure the amount of your credits.

# **B** Differences in California and Federal Law

The differences between California and federal law for the Earned Income Tax Credit are as follows:

- California allows this credit for wage income (wages, salaries, tips and other employee compensation) that is subject to California withholding.
- If you were a nonresident, you must have earned wage income that is subject to California withholding.
- Both your earned income and federal adjusted gross income (AGI) must be less than \$30,001 to qualify for the California credit.
- An eligible individual without a qualifying child is 18 years or older for the California credit.
- You may elect to include all of your (and/or all of your spouse's/RDP's if filing jointly) nontaxable military combat pay in earned income for California purposes, whether or not you elect to include it for federal purposes. Get FTB Pub. 1032, Tax Information for Military Personnel, for special rules that apply to military personnel claiming the EITC.
- You may elect to include or exclude Medicaid waiver payments or In Home Supportive Services (IHSS) payment from earned income for the California credit, whether or not you elect to include or exclude them for the federal credit.
- California allows this credit to eligible individuals and their spouses who have a valid federal ITIN or who have qualifying children who have a valid federal ITIN.
- California law **does not** conform to the following federal law changes under the American Rescue Plan Act of 2021:
  - Application of earned income tax credit in possessions of the U.S.
  - Election to use earned income from taxable year 2019 for the federal credit
  - Strengthening the EITC for individuals with no qualifying children

# **Specific Instructions**

If certain requirements are met, you or your eligible spouse may claim the EITC even if you do not have a valid SSN and instead have a valid federal ITIN. This also applies for the YCTC. If you have a valid federal ITIN, enter it in the Your SSN or ITIN field at the top of the form. For more information, see the General Information Section and Specific Instructions for line 7.

If certain requirements are met, you may claim the EITC even if you do not have a qualifying child. The amount of the credit is greater if you have a qualifying child, and increases with each child that qualifies, up to a maximum of three children. Follow Step 1 through Step 7 to determine if you qualify for the credit and to figure the amount of the credit.

If your EITC was reduced or disallowed for any reason other than a math or clerical error and you now want to take the EITC, then answer "Yes" on line 1b within the form and follow Step 1 through Step 7 to determine if you qualify for the credit.

Attach the completed form FTB 3514 to your Form 540 or 540 2EZ, California Resident Income Tax Return, or Form 540NR, California Nonresident or Part-Year Resident Income Tax Return, if you claim the California EITC.

# **Step 1 Qualifications for All Filers**

- a. In taxable year 2021, is the amount on federal Form 1040, U.S. Individual Income Tax Return, or Form 1040-SR, U.S. Tax Return for Seniors, line 11 (federal AGI) less than \$30,001?
  - Yes Continue.
  - No Stop here, you cannot take the credit.

- b. Do you, and your spouse/RDP if filing a joint return, have a valid SSN or federal ITIN? See line 7, "Valid SSN" or "Valid ITIN" within Step 3, Qualifying Child, for a full definition.
  - Yes If you have a qualifying child continue to question c. If you do not have a qualifying child, continue to question d.
  - No Stop here, you cannot take the EITC.
- **c.** Do you, and your spouse/RDP if filing a joint return, have a qualifying child who has a valid SSN or federal ITIN?
  - Yes Continue to question d.
  - **No** You may qualify for the EITC as a filer without a qualifying child, continue to question d.
- d. Is your filing status married filing separately? See note below.
  - Yes Stop here, you cannot take the credit.
  - No Continue.

**Note:** Special rule for separated spouses. You can claim the EITC if you are married, not filing a joint return for the taxable year, had a qualifying child who lived with you for more than half of 2021, **and either** of the following apply:

# Step 2 Investment Income

If you are filing Form 540 or Form 540NR complete Worksheet 1. If you are filing Form 540 2EZ complete Worksheet 2.

# Worksheet 1 – Investment Income Form 540 and Form 540NR Filers

## Interest and Dividends

much		
1	Add and enter the amounts from federal Form 1040 or 1040-SR, line 2a and line 2b .	1
2	Enter the amount from federal Form 8814, Parents' Election to Report Child's Interest and Dividends, line 1b	2
3	Enter the amount from federal Form 1040 or 1040-SR, line 3b	3
4	Enter any amounts from federal Form 8814, line 12 for child's interest and dividends	4
Capit	al Gain Net Income	
5	Enter the amount from federal Form 1040 or 1040-SR, line 7. If the result is less than zero, enter -0-	5
6	Enter the gain from federal Form 4797 Sales of Business Property, line 7. If the amount on that line is a loss, enter -0 (But, if you completed federal Form 4797, line 8 and line 9, enter the amount from	
7	line 9 instead)	6
	(If the result is less than zero, enter -0-)	7
Pass	ive Activities	
8	Enter the total of net income from passive activities included on federal Schedule 1 (Form 1040), Additional Income and Adjustments to Income, line 5	8
Othe	r Activities	
9	Enter any income from the rental of personal property included on federal Schedule 1 (Form 1040), line 8k. If the result is zero or less, enter -0	9
10	Enter any expenses related to the rental of personal property included on federal Schedule 1 (Form 1040), line 24b	
11	Subtract line 10 from line 9.	10
	(If the result is less than zero, enter -0-)	11

- You lived apart from your spouse for the last 6 months of 2021, or
- You are legally separated according to your state law under a written separation agreement or a decree of separate maintenance and you did not live in the same household as your spouse at the end of 2021.

If you meet the requirements above, you may continue on to question e.

- e. Are you filing federal Form 2555, Foreign Earned Income?
  - Yes Stop here, you cannot take the credit.
  - No Continue.
- f. Were you or your spouse/RDP a nonresident alien for any part of 2021?
  You a filing status is married filing initial sections. Offer the section of the section of the section of the section of the section.
  - Yes If your filing status is married filing jointly, continue. Otherwise, stop here; you cannot take the EITC.
  - No Continue.
- **g.** If you are filing Form 540NR, did you and your spouse/RDP live in California for at least 183 days?
  - Yes Continue.
  - No Stop here, you cannot take the credit.
- h. Complete line 1, line 2, and line 3 on the form. Then go to Step 2.

	Worksheet 1 – Investment Income Form 540 and Form 540NR Filers	(continued)
Inves	stment Income	
12 13	Add the amounts on lines 1, 2, 3, 4, 7, 8, and 11. Enter the total. <b>This is your investment income</b> Is the amount on line 12 more than <b>\$4,053</b> ? <b>Yes</b> Stop here, you cannot take the credit.	12
	No Enter the amount from line 12 on form FTB 3514, line 4. Go to Step 3.	
	Worksheet 2 – Investment Income	}
	Form 540 2EZ Filer	
1	Taxable interest. Enter the amount from           Form 540 2EZ, line 10.	1
2	<b>Nontaxable interest.</b> Add and enter the amounts from federal Form 1099-INT, box 3 and box 8, and the amount from federal Form 1099-DIV, box 11	2
3	Dividends. Enter the amount from Form 540 2EZ, line 11	3
4	<b>Capital gain net income.</b> Enter the amount from Form 540 2EZ, line 13	4
5	<b>Investment Income.</b> Add line 1, line 2, line 3 and line 4. Enter the amount here	5
6	Is the amount on line 5 more than <b>\$4,053</b> ?	
	Yes Stop here, you cannot take the credit. No Enter the amount from line 5 on form FTB 3514, line 4. Go to Step 3.	

# Step 3 Qualifying Child

# **Qualifying Child Definition**

A qualifying child for the EITC is a child who meets the following conditions:

- Is your son, daughter, stepchild, foster child, brother, sister, stepbrother, stepsister, half brother, half sister, or a descendant of any of them (for example, your grandchild, niece, or nephew).
- Is under age 19 at the end of 2021 and younger than you (or your spouse/RDP, if filing jointly), or under age 24 at the end of 2021, a student, and younger than you (or your spouse/RDP, if filing jointly), or any age and permanently and totally disabled.

- Is not filing a joint return for 2021 or is filing a joint return for 2021 only to claim a refund of withheld income tax or estimated tax paid. Get federal Publication 596, Earned Income Credit, for examples.
- Lived with you in California for more than half of 2021. If the child did not live with you for the required time, see exceptions in the instructions for line 11.

**Note:** If the child was married or meets the conditions to be a qualifying child of another person (other than your spouse/RDP if filing a joint return), special rules apply. Get federal Publication 596 for more information.

# **Qualifying Child Questionnaire**

- a. Do you have at least one child who meets the conditions to be your qualifying child?
  - Yes Continue.
  - No Go to Step 4.
- b. Are you filing a joint return for 2021?
  - Yes Complete form FTB 3514, Part III, line 5 through line 12. Go to Step 5.
  - No Continue.
- c. Could you be a qualifying child of another person for 2021? (Answer "No" if the other person is not required to file, and is not filing, a 2021 tax return or is filing a 2021 return only to claim a refund of withheld income tax or estimated tax paid. Get federal Publication 596 for examples.)
  - Yes Stop here, you cannot take the credit.
  - No Complete form FTB 3514, Part III, line 5 through line 12. Go to Step 5.

**Note:** If your qualifying child is younger than six years old as of the last day of the taxable year, you must list that child information under Child 1, Child 2 or Child 3 column. **Do not** include any child younger than six years old as an attachment to the form FTB 3514. See Step 8 and Step 9 in the instructions to see if you qualify for the Young Child Tax Credit.

# Line 7 – SSN or ITIN

The child must have a valid SSN or ITIN, as defined below, unless the child was born and died in 2021. If your child was born alive and died in 2021 and did not have an SSN or an ITIN, write "Died" on this line and attach a copy of the child's birth certificate, death certificate, or hospital medical records or include it according to your software's instructions.

**Valid SSN** – A valid SSN is a number issued by the Social Security Administration without regard to whether it was issued for employment or issued solely for the purpose of receiving federally funded benefits.

**Valid ITIN** – A valid ITIN is a federal tax processing number issued by the Internal Revenue Service that is not expired or revoked. For taxable years beginning on or after January 1, 2020, a valid federal ITIN can be used to claim the EITC and YCTC. If an ITIN is used, eligible individuals should provide the documents listed below upon request by FTB:

- Identifying documents acceptable for purposes of obtaining a California driver's license as authorized by the Vehicle code and related regulations for purposes of establishing documents acceptable to prove identity.
- Identifying documents used to report earned income for the taxable year.

Additionally, upon receiving a valid SSN, the individual should notify the FTB in the time and manner prescribed by the FTB. For more information, go to **ftb.ca.gov** and search for **eitc**.

An Adoption Taxpayer Identification Number (ATIN) cannot be used to claim EITC. If you or your child has an ATIN and later gets a valid SSN or a valid federal ITIN, you may be able to file an amended return. Use Form 540, 540 2EZ, or 540NR to amend your original or previously filed tax return with Schedule X, California Explanation of Amended Return Changes, attached to the amended return.

If you did not have an SSN or federal ITIN by the due date of your 2021 return (including extensions), you cannot claim the EITC (or YCTC) on

either your original or an amended 2021 return, even if you later get an SSN or federal ITIN. Also, if a child did not have an SSN or federal ITIN by the due date of your return (including extensions), you cannot count that child as a qualifying child in figuring the EITC (or YCTC) on either your original or an amended 2021 return, even if that child later gets an SSN or federal ITIN.

## Line 9a – Student

A student is a child who during any part of 5 calendar months of 2021 was enrolled as a full-time student at a school, or took a full-time, on-farm training course given by a school or a state, county, or local government agency. A school includes a technical, trade, or mechanical school. It does not include an on-the-job training course, correspondence school, or school offering courses only through the Internet.

# Line 9b - Permanently and totally disabled

A person is permanently and totally disabled if, at any time in 2021, the person could not engage in any substantial gainful activity because of a physical or mental condition and a doctor has determined that this condition (a) has lasted or can be expected to last continuously for at least a year, or (b) can be expected to lead to death.

# Line 10 - Child's relationship to you

For additional information see qualifying child definition.

## Line 11 - Number of days child lived with you

Enter the number of days the child lived with you in California during 2021. To qualify, the child must have the same principal place of residence in California as you for more than half of 2021, defined as 183 days or more (if a leap year, it is 184 days). If the child was born or died in 2021 and your home was the child's home for more than half the time he or she was alive during 2021, enter "365". Do not enter more than 365 days, unless it's a leap year, then enter 366 days. If the child did not live with you for the required time, temporary absences may count as time lived at home. For more information, get federal Publication 596.

## Line 12 - Child's physical address

Enter the physical address where the child resided during 2021. This should be the address of the principal place of residence in California where the child lived with you for more than half of 2021. If the child lived with you in California for more than half of 2021, but moved within California during this period, this should be the address of the principal place of residence that was shared the longest.

# Step 4 Filer Without a Qualifying Child

- a. Is the amount on federal Form 1040 or 1040-SR, line 11 (federal AGI), less than \$30,001?
  - Yes Continue.
  - No Stop here, you cannot take the credit.
- b. Were you (or your spouse/RDP if filing a joint return) at least age 18 at the end of 2021? (Answer "Yes" if you, or your spouse/RDP if filing a joint return, were born on or before January 1, 2004.) If your spouse/RDP died in 2021 (or if you are preparing a return for someone who died in 2021), get federal Publication 596 for more information before you answer.
  - Yes Continue.
  - No Stop here, you cannot take the credit.
- **c.** Was your main home, and your spouse's/RDP's if filing a joint return, in California for more than half of 2021?
  - Yes Continue.
  - No Stop here, you cannot take the credit.
- **d.** Are you filing a joint return for 2021? For more information, get federal Publication 596.
  - **Yes** Skip questions e and f; go to Step 5.
  - No Continue.

- e. Could you be a qualifying child of another person for 2021? (Answer "No" if the other person is not required to file, and is not filing, a 2021 tax return or is filing a 2021 return only to claim a refund of withheld income tax or estimated tax paid. Get federal Publication 596 for examples.)
  - Yes Stop here, you cannot take the credit. No Continue.
- f. Can you be claimed as a dependent on someone else's 2021 tax return?
  - Yes Stop here, you cannot take the credit.
  - No Go to Step 5.

# Step 5 California Earned Income

Complete lines 13 through 19 to figure your California earned income.

# Line 13 – Wages, salaries, tips, and other employee compensation, subject to California withholding

Enter the total amount of your California wages from your federal Form(s) W-2, Wage and Tax Statement. This amount appears on Form W-2, box 16. Include all of your Medicaid waiver payments or IHSS payments even if the payments are nontaxable for federal purposes.

**Note:** If you have clergy wages, subtract the self employment tax, if any, that was reported on federal Schedule SE (Form 1040), Self-Employment Tax, and enter the result on form FTB 3514, line 13.

**Employees and independent contractors** – If the taxpayer's classification for California and federal purposes is different, enter the earned income as wages on line 13 or as business income on line 18 based on the federal classification of income. For example, a taxpayer may be classified as an independent contractor for federal purposes, but as an employee for California purposes. Based on this example, this taxpayer would enter their income as business income on form FTB 3514, line 18. Use your federal classification for EITC purposes only and for all other purposes such as completing other tax forms, schedules, etc., use your California classification.

# Line 14 – IHSS payments

You may elect to include or exclude your Medicaid waiver payments or IHSS payments if the payments are nontaxable for federal purposes. If you elect to exclude such payments from your earned income for California EITC purposes, enter the amount you received as Medicaid waiver payments or IHSS payments that are nontaxable for federal purposes on line 14. If you elect to include such payments, leave line 14 blank. If you are filing a joint return, both you and/or your spouse/RDP can elect to include or exclude your own nontaxable Medicaid waiver payments or IHSS payments for California EITC purposes. Each must elect to include or exclude all such payments, not just a portion of it. You may elect to include or exclude such payments from earned income for California EITC purposes, whether or not you elect to include or exclude them for federal purposes.

# Line 15 – Prison inmate wages and/or pension or annuity from a nonqualified deferred compensation plan or a nongovernmental IRC Section 457 plan

Enter the amount included on line 13, that you received for work performed while an inmate in a penal institution.

Enter the amount included on line 13, that you received as a pension or annuity from a nonqualified deferred compensation plan or a nongovernmental IRC Section 457 plan. This amount may be shown on federal Form W-2, box 11. If you received such an amount and box 11 is blank, contact your employer for the amount received as a pension or annuity.

# Line 17 – Nontaxable combat pay

Enter the amount from federal Form  $\dot{W}$ -2, box 12, code Q, if you elect to include your nontaxable military combat pay in earned income for EITC purposes. If you are filing a joint return, both you and/or your spouse/RDP can elect to include your own nontaxable military combat pay for EITC purposes. Each must include all of their nontaxable military combat pay, not just a portion of it. You may elect to include nontaxable military combat pay in earned income for California purposes, whether or not you elect to include it for federal purposes.

# Line 18 – Business income or (loss)

If you are self-employed and have net earnings from self-employment, go to Worksheet 3 to figure your business income or loss. Attach a copy of your complete federal return, including any federal Schedule C (Form 1040), Profit or Loss From Business, Schedule F (Form 1040), Profit or Loss From Farming, Schedule SE (Form 1040), and any Schedule K-1 (Form 1065), Partner's Share of Income, Deductions, Credits, etc.

**Employees and independent contractors** – If the taxpayer's classification for California and federal purposes is different, enter the earned income as wages on line 13 or as business income on line 18 based on the federal classification of income. For example, a taxpayer may be classified as an independent contractor for federal purposes, but as an employee for California purposes. Based on this example, this taxpayer would enter their income as business income on form FTB 3514, line 18. Use your federal classification for EITC purposes only and for all other purposes such as completing other tax forms, schedules, etc., use your California classification.

	Worksheet 3 – Business Income or (Lo	ss)
1	<b>Business income or (loss).</b> Enter the amount from federal Schedule 1 (Form 1040), line 3	1
2	Farm income or (loss). Enter the amount from federal Schedule 1 (Form 1040), line 6	2
3	Self-employment earnings from partnerships reported on K-1s. Enter the net profit (or loss) from federal Schedule K-1 (Form 1065), box 14, code A	3
4	<b>Deductible part of self-employment tax.</b> Enter the amount from federal Schedule 1 (Form 1040), line 15	4
5	<b>Total business income or (loss).</b> Add line 1, line 2, line 3, and subtract line 4. Enter the amount here and on form FTB 3514, line 18	5

# Lines 18 a-e Business information

Enter your business information in the spaces provided. If you have multiple businesses, use the information from the schedule with the largest net profit (loss).

# Line b – Business address

Enter your business address. Show a street address instead of a box number. Include the suite or room number, if any.

# Line c – Business license number

Enter your business license number. A business license number is a reference number from a county, city, or state that allows you to engage in a specific business activity within the designated area. If you do not have a business license number, leave line c blank.

# Line d – SEIN

Enter your state employer identification number (SEIN) issued by the California Employment Development Department. If you do not have a SEIN, leave line d blank.

# Line e – Business code

Use the six-digit code from federal Schedule C (Form 1040) or Schedule F (Form 1040), box B.

After completing Step 5, line 18e, go to Step 6.

# Step 6 How to Figure the CA EITC

Complete the California Earned Income Tax Credit Worksheet below. If you file Form 540 or 540 2EZ, after completing Step 6, skip Step 7 and go to Step 8. If you file a Form 540NR, after completing Step 6, go to Step 7.

Ca	alifo	rnia Earned Income Tax Credit Worksheet	
Pa	rti A	II Filers	
1	Enter	your California earned income from form FTB 3514, line 19. If the amount is zero or less, stop here	1
2	colur	up the amount on line 1 in the EITC Table to find the credit. Be sure you use the correct nn for the number of qualifying children you have. Enter the credit here	2
3	Enter	the amount from federal Form 1040 or 1040-SR, line 11 (federal AGI)	
4	Are t	he amounts on lines 1 and 3 the same?	
	Yes No	Skip line 5; and enter the amount from line 2 on line 6. Go to line 5.	
Pa	rt II	Filers who Answered "No" on Line 4	
5	lf yo	ı have:	
	• 1 (	o qualifying children, is the amount on line 3 less than \$3,922? qualifying child, is the amount on line 3 less than \$5,890? or more qualifying children, is the amount on line 3 less than \$8,268?	
	Yes No	Leave line 5 blank; enter the amount from line 2 on line 6. Look up the amount on line 3 in the EITC Table to find the credit. Be sure you use the correct column for the number of qualifying children you have. Enter the credit here Compare the amounts on line 5 and line 2, enter the <b>smaller</b> amount on line 6.	5
Pa	rt III	Your Earned Income Tax Credit	
6		is your California earned income tax credit. • this amount on form FTB 3514, line 20	6

(continued on next page)

# Step 7 How to Figure the Nonresident or Part-Year Resident EITC

If you file Form 540 or 540 2EZ, skip Step 7 and go to Step 8.

# Line 21 – CA Exemption Credit Percentage

If you file a Form 540NR, enter your CA Exemption Credit Percentage from Form 540NR, line 38 on form FTB 3514, line 21. However, if your total taxable income was less than zero and you entered \$0 on Form 540NR, line 19, complete Worksheet 4 below to compute the correct CA Exemption Credit Percentage to enter on form FTB 3514, line 21.

## Worksheet 4 - CA Exemption Credit Percentage

Complete this worksheet only if you are a nonresident or part-year resident with negative total taxable income and you entered zero on Form 540NR, line 19.

# Part I Total Taxable Income

- Enter the amount from Form 540NR, line 17. If a negative amount, enter as negative ..... 1 \_
- 2 Enter the amount from Form 540NR, line 18 . 2
- **3** Total Taxable Income. Subtract line 2 from line 1. Enter the negative result here ...... **3**

# Part II California Taxable Income

rai	t II California laxable income	
4	Enter the amount from Schedule CA (540NR), Part IV, line 1. If a negative amount, enter as negative	
5	Enter the amount from Schedule CA (540NR), Part IV, line 4	
6	California Taxable Income. Subtract line 5 from line 4. If a negative amount, enter as negative	6
Pai	t III CA Exemption Credit Percentage	
7	Subtract line 6 from line 3. If a negative amount, enter as negative	7
8	Enter the amount from line 3 as a positive amount	8
9	Divide line 7 by line 8. Enter amount as a decimal	9
10	CA Exemption Credit Percentage. Subtract line 9 from 1.000. If more than 1, enter 1.000. If less than zero, enter 0. Enter the result as a decimal here and on form FTB 3514, line 21 or line 29.	
1		

# Line 22 – Nonresident or Part-Year Resident EITC

Multiply line 20 by line 21 and enter the result on form FTB 3514, line 22. This amount should also be entered on Form 540NR, line 85.

# Step 8 Qualifications for Young Child Tax Credit (YCTC)

To qualify for the YCTC, you must meet **all** of the following:

- You have been allowed the CA EITC on this form.
- You have at least one qualifying child for the CA EITC.
- Your qualifying child is younger than six years old as of the last day of the taxable year.

**Caution:** If you **do not** meet all of the above requirements, you cannot take this credit.

If you meet all of the above requirements, complete Part VII, Young Child Tax Credit. If you are a nonresident or part-year resident, also complete Part VIII, Nonresident or Part-Year Resident Young Child Tax Credit.

For taxable years beginning on or after January 1, 2020, California expanded YCTC eligibility to a qualifying child who is younger than 6 years old as of the last day of the taxable year, who has a valid federal ITIN. The child must be a qualifying child of an eligible individual, or the eligible individual's spouse (if married), who have a valid federal ITIN.

**Note:** If your qualifying child is younger than six years old as of the last day of the taxable year, you must list that child information under Part III, Qualifying Child Information, Child 1, Child 2 or Child 3 column. **Do not** include any child younger than six years old as an attachment to the form FTB 3514.

# Line 23 - California Earned Income

CA earned income for purposes of the YCTC is the same as for the CA EITC. Enter the amount from form FTB 3514, line 19.

# Line 25 – Excess Earned Income over threshold

Subtract the \$25,000 threshold amount from your CA earned income entered on line 23 and enter the excess amount on line 25.

# Line 26 and Line 27

For every 100 over the threshold amount, your credit is reduced by 20.

# Line 28

This is the amount of your allowable YCTC to claim on your tax return. This amount should also be entered on Form 540, line 76; or Form 540 2EZ, line 24. If you file Form 540 or 540 2EZ, stop here, do not go to Step 9.

# Step 9 Nonresident or Part-Year Resident Young Child Tax Credit

# Line 29

If you file a Form 540NR, enter your CA Exemption Credit Percentage from Form 540NR, line 38 on form FTB 3514, line 29. However, if you completed Worksheet 4, enter the CA Exemption Credit Percentage from Worksheet 4, line 10 on form FTB 3514, line 29.

# Line 30

Multiply line 28 by line 29 and enter the result on form FTB 3514, line 30. This amount should also be entered on Form 540NR, line 86.

# **Franchise Tax Board Privacy Notice on Collection**

Our privacy notice can be found in annual tax booklets or online. Go to **ftb.ca.gov/privacy** to learn about our privacy policy statement, or go to **ftb.ca.gov/forms** and search for **1131** to locate FTB 1131 EN-SP, Franchise Tax Board Privacy Notice on Collection. To request this notice by mail, call 800.338.0505 and enter form code **948** when instructed.

# **2021 Earned Income Tax Credit Table**

Caution: This is not a tax table.

- 1. To find your credit, read down the "At least But not over" columns and find the line that includes the amount you were told to look up from your California Earned Income Tax Credit Worksheet.
- 2. Then, go to the column that includes the number of qualifying children you have. Enter the credit from that column on your California Earned Income Tax Credit Worksheet.

If the amount you are looking up from					
the workshee		And your n	umber of qua	lifying childr	en is
At least	But Not Over	0	1 Your credit i	2 s	3
1	50	2	7	9	10
51	100	5	22	26	29
101	150	8	36	43	48
151	200	11	51	60	67
201	250	15	65	77	86
251	300	18	80	94	105
301	350	21	94	111	125
351	400	24	109	128	144
401	450	28	123	145	163
451	500	31	137	162	182
501	550	34	152	179	201
551	600	37	166	196	220
601	650	41	181	213	239
651	700	44	195	230	258
701	750	47	210	247	278
751	800	50	224	264	297
801	850	54	239	281	316
851	900	57	253	298	335
901	950	60	267	315	354
951	1000	63	282	332	373
1001	1050	67	296	349	392
1051	1100	70	311	366	411
1101	1150	73	325	383	431
1151	1200	76	340	400	450
1201	1250	80	354	417	469
1251	1300	83	369	434	488
1301	1350	86	383	451	507
1351	1400	89	398	468	526
1401	1450	93	412	485	545
1451	1500	96	426	502	564
1501	1550	99	441	519	584
1551	1600	102	455	536	603
1601	1650	106	470	553	622
1651	1700	109	484	570	641
1701	1750	112	499	587	660
1751	1800	115	513	604	679
1801	1850	119	528	621	698
1851	1900	122	542	638	717
1901	1950	125	556	655	737
1951	2000	128	571	672	756

If the amount looking up the workshee	from	And your n	umber of qua	alifying childr	en is
At least	But Not Over	0	1 Your credit	2 is	3
2001	2050	132	585	689	775
2051	2100	135	600	706	794
2101	2150	138	614	723	813
2151	2200	141	629	740	832
2201	2250	145	643	757	851
2251	2300	148	658	774	870
2301	2350	151	672	791	890
2351	2400	154	687	808	909
2401	2450	158	701	825	928
2451	2500	161	715	842	947
2501	2550	164	730	859	966
2551	2600	167	744	876	985
2601	2650	171	759	893	1004
2651	2700	174	773	910	1023
2701	2750	177	788	927	1043
2751	2800	180	802	944	1062
2801	2850	184	817	961	1081
2851	2900	187	831	978	1100
2901	2950	190	845	995	1119
2951	3000	193	860	1012	1138
3001	3050	197	874	1029	1157
3051	3100	200	889	1046	1176
3101	3150	203	903	1063	1196
3151	3200	206	918	1080	1215
3201	3250	210	932	1097	1234
3251	3300	213	947	1114	1253
3301	3350	216	961	1131	1272
3351	3400	219	976	1148	1291
3401	3450	223	990	1165	1310
3451	3500	226	1004	1182	1329
3501	3550	229	1019	1199	1349
3551	3600	232	1033	1216	1368
3601	3650	236	1048	1233	1387
3651	3700	239	1062	1250	1406
3701	3750	242	1077	1267	1425
3751	3800	246	1091	1284	1444
3801	3850	249	1106	1301	1463
3851	3900	252	1120	1318	1482
3901	3950	255	1134	1335	1502
3951	4000	252	1149	1352 tinued on n	1521

Caution: This is not a tax table.

- 1. To find your credit, read down the "At least But not over" columns and find the line that includes the amount you were told to look up from your California Earned Income Tax Credit Worksheet.
- 2. Then, go to the column that includes the number of qualifying children you have. Enter the credit from that column on your California Earned Income Tax Credit Worksheet.

If the amount you are looking up from					
the workshe	et is	And your n	umber of qua	alifying child	ren is
At least	But Not Over	0	1 Your credit	2 is	3
4001	4050	248	1163	1369	1540
4051	4100	245	1178	1386	1559
4101	4150	242	1192	1403	1578
4151	4200	239	1207	1420	1597
4201	4250	235	1221	1437	1616
4251	4300	232	1236	1454	1635
4301	4350	229	1250	1471	1655
4351	4400	226	1265	1488	1674
4401	4450	222	1279	1505	1693
4451	4500	219	1293	1522	1712
4501	4550	216	1308	1539	1731
4551	4600	213	1322	1556	1750
4601	4650	212	1337	1573	1769
4651	4700	211	1351	1590	1788
4701	4750	211	1366	1607	1808
4751	4800	211	1380	1624	1827
4801	4850	210	1395	1641	1846
4851	4900	210	1409	1658	1865
4901	4950	209	1423	1675	1884
4951	5000	209	1438	1692	1903
5001	5050	209	1452	1709	1922
5051	5100	208	1467	1726	1941
5101	5150	208	1481	1743	1961
5151	5200	207	1496	1760	1980
5201	5250	207	1510	1777	1999
5251	5300	206	1525	1794	2018
5301	5350	206	1539	1811	2037
5351	5400	206	1554	1828	2056
5401	5450	205	1568	1845	2075
5451	5500	205	1582	1862	2094
5501	5550	204	1597	1879	2114
5551	5600	204	1611	1896	2133
5601	5650	204	1626	1913	2152
5651	5700	203	1640	1930	2171
5701	5750	203	1655	1947	2190
5751	5800	202	1669	1964	2209
5801	5850	202	1684	1981	2228
5851	5900	201	1698	1998	2247
5901	5950	201	1692	2015	2267
5951	6000	201	1678	2032	2286

If the amoun looking up the workshe	from	And your n	umber of qua	alifving child	ren is
At	But Not	Ana your n O	1	2	3
least	Over	U	Your credit	_	5
6001	6050	200	1663	2049	2305
6051	6100	200	1649	2066	2324
6101	6150	199	1634	2083	2343
6151	6200	199	1620	2100	2362
6201	6250	199	1605	2117	2381
6251	6300	198	1591	2134	2400
6301	6350	198	1576	2151	2420
6351	6400	197	1562	2168	2439
6401	6450	197	1547	2185	2458
6451	6500	196	1533	2202	2477
6501	6550	196	1519	2219	2496
6551	6600	196	1504	2236	2515
6601	6650	195	1490	2253	2534
6651	6700	195	1475	2270	2553
6701	6750	194	1461	2287	2573
6751	6800	194	1446	2304	2592
6801	6850	194	1432	2321	2611
6851	6900	193	1417	2338	2630
6901	6950	193	1403	2355	2649
6951	7000	192	1389	2372	2668
7001	7050	192	1374	2389	2687
7051	7100	191	1360	2406	2706
7101	7150	191	1345	2423	2726
7151	7200	191	1331	2440	2745
7201	7250	190	1316	2457	2764
7251	7300	190	1302	2474	2783
7301	7350	189	1287	2491	2802
7351	7400	189	1273	2508	2821
7401	7450	189	1258	2525	2840
7451	7500	188	1244	2542	2859
7501	7550	188	1230	2559	2879
7551	7600	187	1215	2576	2898
7601	7650	187	1201	2593	2917
7651	7700	186	1186	2610	2936
7701	7750	186	1172	2627	2955
7751	7800	186	1157	2644	2974
7801	7850	185	1143	2661	2993
7851	7900	185	1128	2678	3012
7901	7950	184	1114	2695	3032
7951	8000	184	1100	2712	3051

Caution: This is not a tax table.

- 1. To find your credit, read down the "At least But not over" columns and find the line that includes the amount you were told to look up from your California Earned Income Tax Credit Worksheet.
- 2. Then, go to the column that includes the number of qualifying children you have. Enter the credit from that column on your California Earned Income Tax Credit Worksheet.

If the amoun looking up	from				
the workshe	et is	And your r	number of qua	alifying child	ren is
At least	But Not Over	0	1 Your credit	2 is	3
8001	8050	184	1085	2729	3070
8051	8100	183	1071	2746	3089
8101	8150	183	1056	2763	3108
8151	8200	182	1042	2780	3127
8201	8250	182	1027	2797	3146
8251	8300	181	1013	2809	3160
8301	8350	181	998	2792	3141
8351	8400	181	984	2775	3121
8401	8450	180	969	2758	3102
8451	8500	180	955	2741	3083
8501	8550	179	941	2724	3064
8551	8600	179	926	2707	3045
8601	8650	179	912	2690	3026
8651	8700	178	897	2673	3007
8701	8750	178	883	2656	2988
8751	8800	177	868	2639	2968
8801	8850	177	854	2622	2949
8851	8900	176	839	2605	2930
8901	8950	176	825	2588	2911
8951	9000	176	811	2571	2892
9001	9050	175	796	2554	2873
9051	9100	175	782	2537	2854
9101	9150	174	767	2520	2835
9151	9200	174	753	2503	2815
9201	9250	174	738	2486	2796
9251	9300	173	724	2469	2777
9301	9350	173	709	2452	2758
9351	9400	172	695	2435	2739
9401	9450	172	680	2418	2720
9451	9500	171	666	2401	2701
9501	9550	171	652	2384	2682
9551	9600	171	637	2367	2662
9601	9650	170	623	2350	2643
9651	9700	170	608	2333	2624
9701	9750	169	594	2316	2605
9751	9800	169	579	2299	2586
9801	9850	169	565	2282	2567
9851	9900	168	550	2265	2548
9901	9950	168	536	2248	2529
9951	10000	167	534	2231	2509

lf the amount looking up the workshed	from	And your r	number of qua	alifying child	ren is
At	But Not	0	1	2	3
least	Over	·	Your credit	_	•
10001	10050	167	533	2214	2490
10051	10100	166	531	2197	2471
10101	10150	166	530	2180	2452
10151	10200	166	529	2163	2433
10201	10250	165	527	2146	2414
10251	10300	165	526	2129	2395
10301	10350	164	525	2112	2376
10351	10400	164	523	2095	2356
10401	10450	164	522	2078	2337
10451	10500	163	521	2061	2318
10501	10550	163	519	2044	2299
10551	10600	162	518	2027	2280
10601	10650	162	517	2010	2261
10651	10700	161	515	1993	2242
10701	10750	161	514	1976	2223
10751	10800	161	513	1959	2203
10801	10850	160	511	1942	2184
10851	10900	160	510	1925	2165
10901	10950	159	509	1908	2146
10951	11000	159	507	1891	2127
11001	11050	159	506	1874	2108
11051	11100	158	505	1857	2089
11101	11150	158	503	1840	2070
11151	11200	157	502	1823	2050
11201	11250	157	501	1806	2031
11251	11300	156	499	1789	2012
11301	11350	156	498	1772	1993
11351	11400	156	497	1755	1974
11401	11450	155	495	1738	1955
11451	11500	155	494	1721	1936
11501	11550	154	493	1704	1917
11551	11600	154	491	1687	1897
11601	11650	154	490	1670	1878
11651	11700	153	489	1653	1859
11701	11750	153	487	1636	1840
11751	11800	152	486	1619	1821
11801	11850	152	485	1602	1802
11851	11900	151	483	1585	1783
11901	11950	151	482	1568	1764
11951	12000	151	481	1551 tinued on n	1744

Caution: This is not a tax table.

- 1. To find your credit, read down the "At least But not over" columns and find the line that includes the amount you were told to look up from your California Earned Income Tax Credit Worksheet.
- 2. Then, go to the column that includes the number of qualifying children you have. Enter the credit from that column on your California Earned Income Tax Credit Worksheet.

If the amoun looking up the workshe	o from	And your p	umber of au	alifying child	ran is
		Anu your n	1 univer of qua	2 2	
At least	But Not Over	U	Your credit	-	3
12001	12050	150	479	1534	1725
12051	12100	150	478	1517	1706
12101	12150	149	477	1500	1687
12151	12200	149	475	1483	1668
12201	12250	149	474	1466	1649
12251	12300	148	473	1449	1630
12301	12350	148	471	1432	1611
12351	12400	147	470	1415	1591
12401	12450	147	469	1398	1572
12451	12500	146	467	1381	1553
12501	12550	146	466	1364	1534
12551	12600	146	465	1347	1515
12601	12650	145	463	1330	1496
12651	12700	145	462	1313	1477
12701	12750	144	461	1296	1458
12751	12800	144	459	1279	1438
12801	12850	144	458	1262	1419
12851	12900	143	457	1245	1400
12901	12950	143	455	1228	1381
12951	13000	142	454	1211	1362
13001	13050	142	453	1194	1343
13051	13100	141	451	1177	1324
13101	13150	141	450	1160	1305
13151	13200	141	449	1143	1285
13201	13250	140	447	1126	1266
13251	13300	140	446	1109	1247
13301	13350	139	445	1092	1228
13351	13400	139	443	1075	1209
13401	13450	139	442	1058	1190
13451	13500	138	441	1041	1171
13501	13550	138	439	1024	1152
13551	13600	137	438	1007	1132
13601	13650	137	437	990	1113
13651	13700	136	435	973	1094
13701	13750	136	434	956	1075
13751	13800	136	433	939	1056
13801	13850	135	431	922	1037
13851	13900	135	430	905	1018
13901	13950	134	429	888	999
13951	14000	134	427	871	979

If the amoun looking up the workshe	from	And your n	umber of qua	lifying childr	en is
At least	But Not Over	0	1 Your credit i	2 is	3
14001	14050	134	426	854	960
14051	14100	133	425	837	941
14101	14150	133	423	820	922
14151	14200	132	422	803	903
14201	14250	132	421	786	884
14251	14300	131	419	769	865
14301	14350	131	418	752	846
14351	14400	131	417	735	826
14401	14450	130	415	718	807
14451	14500	130	414	701	788
14501	14550	129	413	684	769
14551	14600	129	411	667	750
14601	14650	129	410	650	731
14651	14700	128	409	633	712
14701	14750	128	407	616	693
14751	14800	127	406	599	673
14801	14850	127	405	582	654
14851	14900	126	403	565	635
14901	14950	126	402	548	616
14951	15000	126	401	535	597
15001	15050	125	399	533	578
15051	15100	125	398	532	559
15101	15150	124	397	530	540
15151	15200	124	395	528	534
15201	15250	124	394	526	532
15251	15300	123	393	525	530
15301	15350	123	391	523	529
15351	15400	122	390	521	527
15401	15450	122	389	519	525
15451	15500	121	387	517	523
15501	15550	121	386	516	521
15551	15600	121	385	514	520
15601	15650	120	383	512	518
15651	15700	120	382	510	516
15701	15750	119	381	509	514
15751	15800	119	379	507	512
15801	15850	119	378	505	511
15851	15900	118	377	503	509
15901	15950	118	375	501	507
15951	16000	117	374	500	505

Caution: This is not a tax table.

- 1. To find your credit, read down the "At least But not over" columns and find the line that includes the amount you were told to look up from your California Earned Income Tax Credit Worksheet.
- 2. Then, go to the column that includes the number of qualifying children you have. Enter the credit from that column on your California Earned Income Tax Credit Worksheet.

If the amoun looking up					
the workshe	et is	And your n	umber of qua	lifying childr	en is
At least	But Not Over	0	1 Your credit i	2 is	3
16001	16050	117	373	498	503
16051	16100	116	371	496	502
16101	16150	116	370	494	500
16151	16200	116	369	492	498
16201	16250	115	367	491	496
16251	16300	115	366	489	494
16301	16350	114	365	487	493
16351	16400	114	363	485	491
16401	16450	114	362	484	489
16451	16500	113	361	482	487
16501	16550	113	359	480	485
16551	16600	112	358	478	484
16601	16650	112	357	476	482
16651	16700	111	355	475	480
16701	16750	111	354	473	478
16751	16800	111	353	471	476
16801	16850	110	351	469	475
16851	16900	110	350	468	473
16901	16950	109	348	466	471
16951	17000	109	347	464	469
17001	17050	109	346	462	467
17051	17100	108	344	460	466
17101	17150	108	343	459	464
17151	17200	107	342	457	462
17201	17250	107	340	455	460
17251	17300	106	339	453	458
17301	17350	106	338	452	457
17351	17400	106	336	450	455
17401	17450	105	335	448	453
17451	17500	105	334	446	451
17501	17550	104	332	444	449
17551	17600	104	331	443	448
17601	17650	104	330	441	446
17651	17700	103	328	439	444
17701	17750	103	327	437	442
17751	17800	102	326	435	440
17801	17850	102	324	434	439
17851	17900	101	323	432	437
17901	17950	101	322	430	435
17951	18000	101	320	428	433

If the amoun looking up the workshe	from	And your n	umber of qua	lifying childı	ren is
At	But Not	0	1 Your credit i	2	3
least 18001	0ver 18050	100	319	427	431
18051	18100	100	319	427	431
18101	18150	99	316	423	430
18151	18200	99	315	423	420
18201	18250	99	313	419	424
18251	18300	98	314	418	422
18301	18350	98	311	416	421
18351	18400	97	310	414	419
18401	18450	97	308	412	417
18451	18500	96	307	411	415
18501	18550	96	306	409	413
18551	18600	96	304	407	412
18601	18650	95	303	405	410
18651	18700	95	302	403	408
18701	18750	94	300	402	406
18751	18800	94	299	400	404
18801	18850	94	298	398	403
18851	18900	93	296	396	401
18901	18950	93	295	395	399
18951	19000	92	294	393	397
19001	19050	92	292	391	395
19051	19100	91	291	389	394
19101	19150	91	290	387	392
19151	19200	91	288	386	390
19201	19250	90	287	384	388
19251	19300	90	286	382	386
19301	19350	89	284	380	385
19351	19400	89	283	379	383
19401	19450	89	282	377	381
19451	19500	88	280	375	379
19501	19550	88	279	373	377
19551	19600	87	278	371	375
19601	19650	87	276	370	374
19651	19700	86	275	368	372
19701	19750	86	274	366	370
19751	19800	86	272	364	368
19801	19850	85	271	362	366
19851	19900	85	270	361	365
19901	19950	84	268	359	363
19951	20000	84	267	357	361

Caution: This is not a tax table.

- 1. To find your credit, read down the "At least But not over" columns and find the line that includes the amount you were told to look up from your California Earned Income Tax Credit Worksheet.
- 2. Then, go to the column that includes the number of qualifying children you have. Enter the credit from that column on your California Earned Income Tax Credit Worksheet.

If the amoun looking u					
the workshe		And your n	umber of qua	lifying childr	en is
At least	But Not Over	0	1 Your credit i	2 is	3
20001	20050	84	266	355	359
20051	20100	83	264	354	357
20101	20150	83	263	352	356
20151	20200	82	262	350	354
20201	20250	82	260	348	352
20251	20300	81	259	346	350
20301	20350	81	258	345	348
20351	20400	81	256	343	347
20401	20450	80	255	341	345
20451	20500	80	254	339	343
20501	20550	79	252	338	341
20551	20600	79	251	336	339
20601	20650	79	250	334	338
20651	20700	78	248	332	336
20701	20750	78	247	330	334
20751	20800	77	246	329	332
20801	20850	77	244	327	330
20851	20900	76	243	325	329
20901	20950	76	242	323	327
20951	21000	76	240	322	325
21001	21050	75	239	320	323
21051	21100	75	238	318	321
21101	21150	74	236	316	320
21151	21200	74	235	314	318
21201	21250	74	234	313	316
21251	21300	73	232	311	314
21301	21350	73	231	309	312
21351	21400	72	230	307	311
21401	21450	72	228	306	309
21451	21500	71	227	304	307
21501	21550	71	226	302	305
21551	21600	71	224	300	303
21601	21650	70	223	298	302
21651	21700	70	222	297	300
21701	21750	69	220	295	298
21751	21800	69 60	219	293	296
21801	21850	69 68	218	291	294
21851 21901	21900 21950	68 68	216 215	289 288	293 291
21901	21950	67	215	200 286	291
21301	22000	07	214	200	209

If the amoun looking up the workshe	) from	And your n	umber of qua	lifving childr	en is
		O C	1 ann 201	2	3
At least	But Not Over	U	Your credit	_	3
22001	22050	67	212	284	287
22051	22100	66	211	282	285
22101	22150	66	210	281	284
22151	22200	66	208	279	282
22201	22250	65	207	277	280
22251	22300	65	206	275	278
22301	22350	64	204	273	276
22351	22400	64	203	272	275
22401	22450	64	202	270	273
22451	22500	63	200	268	271
22501	22550	63	199	266	269
22551	22600	62	198	265	267
22601	22650	62	196	263	266
22651	22700	61	195	261	264
22701	22750	61	194	259	262
22751	22800	61	192	257	260
22801	22850	60	191	256	258
22851	22900	60	190	254	257
22901	22950	59	188	252	255
22951	23000	59	187	250	253
23001	23050	59	186	249	251
23051	23100	58	184	247	249
23101	23150	58	183	245	248
23151	23200	57	182	243	246
23201	23250	57	180	241	244
23251	23300	56	179	240	242
23301	23350	56	178	238	240
23351	23400	56	176	236	239
23401	23450	55	175	234	237
23451	23500	55	174	232	235
23501	23550	54	172	231	233
23551	23600	54	171	229	231
23601	23650	54	170	227	230
23651	23700	53	168	225	228
23701	23750	53	167	224	226
23751	23800	52	166	222	224
23801	23850	52	164	220	222
23851	23900	51	163	218	221
23901	23950	51	162	216	219
23951	24000	51	160	215	217

Caution: This is not a tax table.

- 1. To find your credit, read down the "At least But not over" columns and find the line that includes the amount you were told to look up from your California Earned Income Tax Credit Worksheet.
- 2. Then, go to the column that includes the number of qualifying children you have. Enter the credit from that column on your California Earned Income Tax Credit Worksheet.

If the amoun looking up	o from				
the workshe	et is	And your n	umber of qua	lifying childr	en is
At least	But Not Over	0	1 Your credit i	2 is	3
24001	24050	50	159	213	215
24051	24100	50	158	211	213
24101	24150	49	156	209	212
24151	24200	49	155	208	210
24201	24250	49	154	206	208
24251	24300	48	152	204	206
24301	24350	48	151	202	204
24351	24400	47	150	200	203
24401	24450	47	148	199	201
24451	24500	46	147	197	199
24501	24550	46	146	195	197
24551	24600	46	144	193	195
24601	24650	45	143	192	193
24651	24700	45	142	190	192
24701	24750	44	140	188	190
24751	24800	44	139	186	188
24801	24850	44	138	184	186
24851	24900	43	136	183	184
24901	24950	43	135	181	183
24951	25000	42	134	179	181
25001	25050	42	132	177	179
25051	25100	41	131	176	177
25101	25150	41	130	174	175
25151	25200	41	128	172	174
25201	25250	40	127	170	172
25251	25300	40	126	168	170
25301	25350	39	124	167	168
25351	25400	39	123	165	166
25401	25450	39	122	163	165
25451	25500	38	120	161	163
25501	25550	38	119	159	161
25551	25600	37	118	158	159
25601	25650	37	116	156	157
25651	25700	36	115	154	156
25701	25750	36	114	152	154
25751	25800	36	112	151	152
25801	25850	35	111	149	150
25851	25900	35	110	147	148
25901	25950	34	108	145	147
25951	26000	34	107	143	145

If the amoun looking up the workshee	from	And your n	umber of qua	lifying childr	en is
At least	But Not Over	0	1 Your credit i	2	3
26001	26050	34	106	142	143
26051	26100	33	104	140	141
26101	26150	33	103	138	139
26151	26200	32	102	136	138
26201	26250	32	100	135	136
26251	26300	31	99	133	134
26301	26350	31	98	131	132
26351	26400	31	96	129	130
26401	26450	30	95	127	129
26451	26500	30	94	126	127
26501	26550	29	92	124	125
26551	26600	29	91	122	123
26601	26650	29	90	120	121
26651	26700	28	88	119	120
26701	26750	28	87	117	118
26751	26800	27	86	115	116
26801	26850	27	84	113	114
26851	26900	26	83	111	112
26901	26950	26	82	110	111
26951	27000	26	80	108	109
27001	27050	25	79	106	107
27051	27100	25	78	104	105
27101	27150	24	76	102	103
27151	27200	24	75	101	102
27201	27250	24	74	99	100
27251	27300	23	72	97	98
27301	27350	23	71	95	96
27351	27400	22	70	94	94
27401	27450	22	68	92	93
27451	27500	21	67	90	91
27501	27550	21	66	88	89
27551	27600	21	64	86	87
27601	27650	20	63	85	85
27651	27700	20	62	83	84
27701	27750	19	60	81	82
27751	27800	19	59	79	80
27801	27850	19	58	78	78
27851	27900	18	56	76	76
27901	27950	18	55	74	75
27951	28000	17	54	72	73

Caution: This is not a tax table.

- 1. To find your credit, read down the "At least But not over" columns and find the line that includes the amount you were told to look up from your California Earned Income Tax Credit Worksheet.
- 2. Then, go to the column that includes the number of qualifying children you have. Enter the credit from that column on your California Earned Income Tax Credit Worksheet.

If the amoun looking up	o from	0		if in a bilder	
the workshe		•	imber of qual		
At least	But Not Over	0	1 Your credit is	2 S	3
28001	28050	17	52	70	71
28051	28100	16	51	69	69
28101	28150	16	50	67	67
28151	28200	16	48	65	66
28201	28250	15	47	63	64
28251	28300	15	46	62	62
28301	28350	14	44	60	60
28351	28400	14	43	58	58
28401	28450	14	42	56	57
28451	28500	13	40	54	55
28501	28550	13	39	53	53
28551	28600	12	38	51	51
28601	28650	12	36	49	49
28651	28700	12	35	47	48
28701	28750	11	34	46	46
28751	28800	11	32	44	44
28801	28850	10	31	42	42
28851	28900	10	30	40	40
28901	28950	9	28	38	39
28951	29000	9	27	37	37
29001	29050	9	26	35	35
29051	29100	8	24	33	33
29101	29150	8	23	31	31
29151	29200	7	22	29	30
29201	29250	7	20	28	28
29251	29300	7	19	26	26
29301	29350	6	18	24	24
29351	29400	6	16	22	22
29401	29450	5	15	21	21
29451	29500	5	14	19	19
29501	29550	4	12	17	17
29551	29600	4	11	15	15
29601	29650	4	10	13	13
29651	29700	3	8	12	11
29701	29750	3	7	10	10
29751	29800	2	6	8	8
29801	29850	2	4	6	6
29851	29900	2	3	5	4
29901	29950	1	2	3	2
29951	30000	1	1	1	1

# Visit our website:

# **2021 Instructions for Form FTB 3532**

Head of Household Filing Status Schedule

References in these instructions are to the Internal Revenue Code (IRC) as of January 1, 2015, and to the California Revenue and Taxation Code (R&TC).

# **General Information**

In general, for taxable years beginning on or after January 1, 2015, California law conforms to the Internal Revenue Code (IRC) as of January 1, 2015. However, there are continuing differences between California and federal law. When California conforms to federal tax law changes, we do not always adopt all of the changes made at the federal level. For more information, go to **ftb.ca.gov** and search for **conformity**. Additional information can be found in FTB Pub. 1001, Supplemental Guidelines to California Adjustments, the instructions for California Schedule CA (540), California Adjustments - Residents, or Schedule CA (540NR), California Adjustments - Nonresidents or Part-Year Residents, and the Business Entity tax booklets.

The instructions provided with California tax forms are a summary of California tax law and are only intended to aid taxpayers in preparing their state income tax returns. We include information that is most useful to the greatest number of taxpayers in the limited space available. It is not possible to include all requirements of the California Revenue and Taxation Code (R&TC) in the instructions. Taxpayers should not consider the instructions as authoritative law.

California requires taxpayers who use head of household (HOH) filing status to file form FTB 3532, Head of Household Filing Status Schedule, to report how the HOH filing status was determined.

Attach the completed form FTB 3532, to your Form 540, California Resident Income Tax Return, Form 540NR, California Nonresident or Part-Year Resident Income Tax Return, or Form 540 2EZ, California Resident Income Tax Return, if you claim head of household filing status.

Beginning in tax year 2018, if you do not attach a completed form FTB 3532 to your tax return, we will deny your Head of Household filing status. For more information about the Head of Household filing requirements, go to **ftb.ca.gov** and search for **hoh**.

**Registered Domestic Partners (RDPs)** – For purposes of California income tax, references to a spouse, husband, or wife also refer to a California RDP, unless otherwise specified. When we use the initials RDP they refer to both a California registered domestic "partner" and a California registered domestic "partnership," as applicable. For more information on RDPs, get FTB Pub. 737, Tax Information for Registered Domestic Partners.

# A Purpose

Use form FTB 3532 to report how the HOH filing status was determined.

# **B** Qualifications

You may qualify for HOH filing status if all of the following apply.

- You were unmarried and not an RDP, or met the requirements to be considered unmarried or considered not in a registered domestic partnership on the last day of the year.
- You paid more than one-half the costs of keeping up your home for the year.
- Your home was the main home for you and a qualifying person who lived with you for more than half the year.
- The qualifying person was related to you and met the requirements to be a qualifying child or qualifying relative. (For a qualifying relative see the instructions for Part III, line 4, Gross Income.)
- You were entitled to a Dependent Exemption Credit for your qualifying person. However, you do not have to be entitled to a Dependent Exemption Credit for your qualifying child if you were unmarried and not an RDP, and your qualifying child was also unmarried and not an RDP.

- You were not a nonresident alien at any time during the year.
  - You paid more than half the cost of a qualifying person's total support.
  - Your qualifying person is a citizen or national of the United States, or a resident of the U.S., Canada, or Mexico.

If you, your spouse/RDP, or your qualifying person who lived with you was absent from your home during the year, see the definition for temporary absence in FTB Pub. 1540, Tax Information for Head of Household Filing Status. If your qualifying person is your father or mother, see the definition for Parent/Stepparent (Father or Mother) in FTB Pub. 1540.

# **Specific Line Instructions**

The law allowing HOH filing status has very specific requirements that the taxpayer must meet. Get FTB Pub. 1540 for more information.

# Part I – Marital Status

# Line 1

To qualify for HOH filing status, you must be either unmarried or considered unmarried on the last day of the year. You are considered unmarried on the last day of the year if you meet all of the following tests.

# Considered Unmarried or Considered Not in a Registered Domestic Partnership

If you were married or an RDP as of the last day of the tax year or if your spouse/RDP died during the tax year, you may be considered unmarried or considered not in a registered domestic partnership for head of household purposes if you meet all of the following requirements:

- Your spouse/RDP did not live in your home at any time during the last six months of the year (see Temporary Absence in FTB Pub. 1540).
- Your qualifying person is your birth child, stepchild, adopted child, or eligible foster child.
- You paid more than one-half the cost of keeping up your home for the year.
- Your home was the main home for you and your birth child, stepchild, adopted child, or eligible foster child for more than half the year.
- You must be entitled to claim a Dependent Exemption Credit for your child; that is, your child must meet the requirements to be either a qualifying child or qualifying relative and meet the joint return and citizenship tests. You cannot claim a Dependent Exemption Credit for your child if you could be claimed as a dependent by another taxpayer. You can still meet this requirement if the only reason you cannot claim a Dependent Exemption Credit for of the following applies, as provided in a decree of divorce, legal separation, or termination of registered domestic partnership, or a written separation agreement that applies to the tax year at issue:
  - The noncustodial parent is entitled to the Dependent Exemption Credit for the child.
  - The custodial parent signed a written statement that he or she will not claim the Dependent Exemption Credit for the child. (The custodial parent may sign federal Form 8332, Release/Revocation of Release of Claim to Exemption for Child by Custodial Parent, or a similar statement. The custodial parent can revoke their federal Form 8332 or similar statement by providing written notice to the other parent.) The noncustodial parent must attach a copy of the statement to his or her income tax return.

If either of the above provisions was contained in a pre-1985 decree or agreement, the noncustodial parent must have provided more than \$600 in support for the child during the year.

# Part II – Qualifying Person

# Line 2

For the purposes of HOH filing status, you must have a qualifying person who is related to you to qualify for head of household filing status. Your qualifying person must meet the requirements to be either a qualifying child or qualifying relative. You must also pay more than half the cost of keeping up your home in which you and the qualifying child or qualifying relative lived for more than half the year. You may not claim yourself, or your spouse/RDP as your qualifying person.

# Part III – Qualifying Person Information

# Line 3

Enter the qualifying person's name.

Enter the qualifying person's Social Security Number (SSN). Verify that the name and SSN match the qualifying person's social security card to avoid disallowance of your HOH filing status. If the person was born in, and later died in, 2021, and does not have a SSN, enter "Died" and attach a copy of the person's birth and death certificates.

Enter the qualifying person's date of birth (mm/dd/yyyy) in the space provided. Incomplete information could result in a disallowance of your HOH filing status.

Your qualifying child must be under 19 years of age or a full-time student under 24 years of age. The person also meets the age test if he or she is permanently and totally disabled at any time during the calendar year. (If the person does not meet the age test to be a qualifying child, he or she may meet the requirements to be a qualifying relative).

# Line 4

# **Gross Income**

Your qualifying relative's gross income must be less than \$4,300. Generally, gross income for head of household purposes only includes income that is taxable for federal income tax purposes. It does not include nontaxable income such as welfare benefits or the nontaxable portion of social security benefits.

If your qualifying relative was married or an RDP, you must consider the qualifying relative's community interest in the spouse's/RDP's income in applying the gross income test. For the federal allowable exemption amount, see the federal instruction booklet for that particular tax year. For more information, go to **irs.gov** and search for **17** to find federal Publication 17, Your Federal Income Tax For Individuals.

# Line 5

## More Than Half the Year

Just because someone lived with you for six months does not mean that the person lived with you for more than half the year. A year has 365 days, and more than half the year is 183 days. (A leap year has 366 days, and more than half a leap year is 184 days.)

To determine how many days your home was your qualifying person's main home follow these guidelines:

- If you were not married and not an RDP at any time during the year, count all of the days that your qualifying person lived with you in your home.
- If you were married or an RDP at any time during the year and received a final decree of divorce, legal separation or your registered domestic partnership was legally terminated by the last day of the year, add together:
  - Half the number of days that you, your spouse/RDP, and your qualifying person lived together in your home.
  - All of the days that you and your qualifying person lived together in your home without your spouse/RDP (ex-spouse/ex-RDP).
- If you were married or an RDP as of the last day of the year, and you
  did not live with your spouse/RDP at any time during the last six
  months of the year, add together:
  - Half the number of days that you, your spouse/RDP, and your qualifying person lived together in your home.
  - All of the days that you and your qualifying person lived together in your home without your spouse/RDP.
- If you were married or an RDP as of the last day of the year, and you lived with your spouse/RDP at any time during the last six months of the year, you cannot qualify for the head of household filing status.

When calculating the above, you may include days when your qualifying person was temporarily absent from your home. Temporary absences include vacations, illness, business, school, military service, and incarceration. In the event of a birth or death of your qualifying person during the year, enter 365 days. Note: A year is 365 days, a leap year is 366 days.

# **Franchise Tax Board Privacy Notice on Collection**

Our privacy notice can be found in annual tax booklets or online. Go to **ftb.ca.gov/privacy** to learn about our privacy policy statement, or go to **ftb.ca.gov/forms** and search for **1131** to locate FTB 1131 EN-SP, Franchise Tax Board Privacy Notice on Collection. To request this notice by mail, call 800.338.0505 and enter form code **948** when instructed.

# 2021 California Tax Table

To Find Your Tax:

- Read down the column labeled "If Your Taxable Income Is ..." to find the range that includes your taxable income from Form 540NR, line 19.
- Read across the columns labeled "The Tax For Filing Status" until you find the tax that applies for your taxable income and filing status.

Filing stat	tus: 1 or 3	(Single; M	arried/RDP	Filing Se	eparately)	2 or 5	(Married/R	DP Filing Jo	intly; Qı	ualifying W	/idow(er))	4 (Hea	d of Househ	old)
If Your T Income		The Tax For Filing Status Income Is			The Tax For Filing Status			lf Your T Income		The Tax For Filing Status				
At Least	But Not Over	1 Or 3 Is	2 Or 5 Is	4 Is	At Least	But Not Over	1 Or 3 Is	2 Or 5 Is	4 Is	At Least	But Not Over	1 Or 3 Is	2 Or 5 Is	4 Is
\$1 51		\$0 1	\$0 1	\$0 1	6,451 6,551	6,550 6,650	65 66	65 66	65 66	12,951 13,051	13,050 13,150	167 169	130 131	130 131
151		2	2	2	6,651	6,750	67	67	67	13,151	13,150	171	132	132
251	350	3	3	3	6,751	6,850	68	68	68	13,251	13,350	173	133	133
<u>351</u> 451		<u>4</u> 5	<u>4</u> 5	4	6,851 6,951	<u>6,950</u> 7,050	<u>69</u> 70	<u>69</u> 70	<u>69</u> 70	13,351 13,451	<u>13,450</u> 13,550	<u>175</u> 177	<u>134</u> 135	<u>134</u> 135
551		6	6	6	7,051	,	70	70	70	13,451	13,650	179	136	136
651		7	7	7	7,151	7,250	72	72	72	13,651	13,750	181	137	137
751 851		8 9	8 9	8 9	7,251 7,351	7,350 7,450	73 74	73 74	73 74	13,751 13,851	13,850 13,950	183 185	138 139	138 139
951		10	10	10	7,451		74	75	74	13,951	14,050	187	133	140
1,051	1,150	11	11	11	7,551	7,650	76	76	76	14,051	14,150	189	141	141
1,151 1,251		12 13	12 13	12 13	7,651 7,751	7,750 7,850	77 78	77 78	77 78	14,151 14,251	14,250 14,350	191 193	142 143	142 143
1,351	1,450	14	14	14	7,851		79	70	79	14,351	14,450	195	144	144
1,451		15	15	15	7,951		80	80	80	14,451	14,550	197	145	145
1,551 1,651		16 17	16 17	16 17	8,051 8,151	,	81 82	81 82	81 82	14,551 14,651	14,650 14,750	199 201	146 147	146 147
1,751	1,850	18	18	18	8,251	8,350	83	83	83	14,751	14,850	203	148	148
1,851		19	19	19	8,351	8,450	84	84	84	14,851	14,950	205	149	149
1,951 2,051		20 21	20 21	20 21	8,451 8,551	8,550 8,650	85 86	85 86	85 86	14,951 15,051	15,050 15,150	207 209	150 151	150 151
2,151		22	22	22	8,651	8,750	87	87	87	15,151	15,250	211	152	152
2,251		23	23	23	8,751	8,850	88	88	88	15,251	15,350	213	153	153
<u>2,351</u> 2,451		<u>24</u> 25	<u>24</u> 25	24 25	8,851 8,951	<u>8,950</u> 9,050	<u> </u>	<u>89</u> 90	<u>89</u> 90	15,351 15,451	<u>15,450</u> 15,550	<u>215</u> 217	<u>154</u> 155	<u> </u>
2,551		26	26	26	9,051	9,150	91	91	91	15,551	15,650	219	156	156
2,651		27	27	27	9,151	,	92	92	92	15,651	15,750	221	157	157
2,751 2,851		28 29	28 29	28 29	9,251 9,351	9,350 9,450	93 95	93 94	93 94	15,751 15,851	15,850 15,950	223 225	158 159	158 159
2,951	3,050	30	30	30	9,451	9,550	97	95	95	15,951	16,050	227	160	160
3,051		31	31	31	9,551	9,650	99	96	96	16,051	16,150	229	161	161
3,151 3,251		32 33	32 33	32 33	9,651 9,751	9,750 9,850	101 103	97 98	97 98	16,151 16,251	16,250 16,350	231 233	162 163	162 163
3,351	3,450	34	34	34	9,851	9,950	105	99	99	16,351	16,450	235	164	164
3,451		35	35 36	35	9,951	10,050 10.150	107	100	100	16,451	16,550	237	165	165
3,551 3,651		36 37	36 37	36 37	10,051 10,151	-,	109 111	101 102	101 102	16,551 16,651	16,650 16,750	239 241	166 167	166 167
3,751	3,850	38	38	38	10,251	10,350	113	103	103	16,751	16,850	243	168	168
3,851		<u>39</u> 40	<u>39</u> 40	39	10,351		<u>115</u> 117	<u>104</u> 105	104	16,851	16,950	245	<u>169</u> 170	169
3,951 4,051		40 41	40 41	40 41	10,451 10,551	,	117	105	105 106	16,951 17,051	17,050 17,150	247 249	170	170 171
4,151	,	42	42	42	10,651		121	107	107	17,151	17,250	251	172	172
4,251 4,351		43 44	43 44	43 44	10,751 10,851		123 125	108 109	108 109	17,251	17,350 17,450	253 255	173 174	173 174
4,351		44	44 45	44	10,851		125	110	110	17,351	17,550	255	174	174
4,551	4,650	46	46	46	11,051	11,150	129	111	111	17,551	17,650	259	176	176
4,651 4,751		47 48	47 48	47 48	11,151 11,251		131 133	112 113	112 113	17,651 17,751	17,750 17,850	261 263	177 178	177 178
4,751		40 49	40 49	40 49	11,251	11,450	135	113	113	17,851	17,950	265	178	178
4,951	5,050	50	50	50	11,451	11,550	137	115	115	17,951	18,050	267	180	180
5,051 5,151		51 52	51 52	51 52	11,551 11,651		139 141	116 117	116 117	18,051 18,151	18,150 18,250	269 271	181 182	181 182
5,251		53	53	53	11,751		143	118	118	18,251	18,350	273	183	183
5,351	5,450	54	54	54	11,851	11,950	145	119	119	18,351	18,450	275	184	184
5,451 5,551		55 56	55 56	55 56	11,951 12,051		147 149	120 121	120 121	18,451 18,551	18,550 18,650	277 279	185 186	185 186
5,651	5,750	57	57	57	12,151	12,250	151	122	122	18,651	18,750	281	188	187
5,751	5,850	58	58	58	12,251	12,350	153	123	123	18,751	18,850	283	190	189
<u>5,851</u> 5,951		<u>59</u> 60	<u>59</u> 60	59 60	12,351 12,451		<u>155</u> 157	<u>124</u> 125	124 125	18,851 18,951	<u>18,950</u> 19,050	285 287	<u>192</u> 194	<u>191</u> 193
6,051		61	61	61	12,451		157	125	125	19,051	19,050	289	194	195
6,151	6,250	62	62	62	12,651	12,750	161	127	127	19,151	19,250	291	198	197
6,251 6,351		63 64	63 64	63 64	12,751 12,851		163 165	128 129	128 129	19,251 19,351	19,350 19,450	293 295	200 202	199 201
0,001	5,400	0-1	VT	U-T	,001	,	100	120	120	.5,001	.0,400		nued on nex	

Filing status: 1 or 3 (Single; Married/RDP Filing Se		eparately) 2 or 5 (Married/RDP Filing Jointly; Qu					4 (Head of Household)							
If Your T Income			ne Tax For ing Status		If Your T Income			ne Tax For ing Status		If Your T Income			ne Tax For ing Status	
At Least	But Not Over	1 Or 3 Is	2 Or 5 Is	4 Is	At Least	But Not Over	1 Or 3 Is	2 Or 5 Is	4 Is	At Least	But Not Over	1 Or 3 Is	2 Or 5 Is	4 Is
19,451 19,551		297 299	204 206	203 205	26,451 26,551		525 529	344 346	343 345	33,451 33,551	33,550 33,650	805 809	484 486	483 485
19,651		301	200	203	26,651		533	348	345	33,651	33,750	813	488	485
19,751		303	210	209	26,751		537	350	349	33,751	33,850	817	490	489
19,851		<u> </u>	<u>212</u> 214	<u>211</u> 213	26,851		<u>541</u> 545	<u>352</u> 354	351	33,851	<u>33,950</u> 34,050	<u>821</u> 825	<u>492</u> 494	<u>491</u> 493
19,951 20,051		309	214	215	26,951 27,051		545	356	353 355	33,951 34,051	34,050	829	494	493
20,151	20,250	311	218	217	27,151	27,250	553	358	357	34,151	34,250	833	498	497
20,251		313	220 222	219 221	27,251		557	360 362	359	34,251	34,350	837 841	500 502	499
<u>20,351</u> 20,451		<u>315</u> 317	222	223	27,351		<u>561</u> 565	364	<u>361</u> 363	<u>34,351</u> 34,451	<u>34,450</u> 34,550	845	502	<u>501</u> 503
20,551		319	226	225	27,551	27,650	569	366	365	34,551	34,650	849	506	505
20,651		321	228	227	27,651		573	368	367	34,651	34,750	853	508	507
20,751 20,851		323 325	230 232	229 231	27,751		577 581	370 372	369 371	34,751 34,851	34,850 34,950	857 861	510 512	509 511
20,951		327	234	233	27,951		585	374	373	34,951	35,050	867	514	513
21,051		329	236	235	28,051		589	376	375	35,051	35,150	873	516	515
21,151 21,251		331 333	238 240	237 239	28,151 28,251		593 597	378 380	377 379	35,151 35,251	35,250 35,350	879 885	518 520	517 519
21,251		335	240	239	28,351		601	382	379	35,251	35,350	891	520	521
21,451	21,550	337	244	243	28,451	28,550	605	384	383	35,451	35,550	897	524	523
21,551		339	246	245	28,551		609	386	385	35,551	35,650	903	526	525
21,651 21,751		341 343	248 250	247 249	28,651 28,751		613 617	388 390	387 389	35,651 35,751	35,750 35,850	909 915	528 530	527 529
21,851		345	252	251	28,851	28,950	621	392	391	35,851	35,950	921	532	531
21,951		347	254	253	28,951		625	394	393	35,951	36,050	927	534	533
22,051 22,151		349 353	256 258	255 257	29,051 29,151		629 633	396 398	395 397	36,051 36,151	36,150 36,250	933 939	536 538	535 537
22,251		357	260	259	29,251		637	400	399	36,251	36,350	945	540	539
22,351		361	262	261	29,351	29,450	641	402	401	36,351	36,450	951	542	541
22,451 22,551		365 369	264 266	263 265	29,451 29,551		645 649	404 406	403 405	36,451 36,551	36,550 36,650	957 963	544 546	543 545
22,551		373	268	203	29,651		653	400	403	36,651	36,750	969	548	545
22,751	22,850	377	270	269	29,751	29,850	657	410	409	36,751	36,850	975	550	549
22,851		381	272	271	29,851		661	412	411	36,851	36,950	981	552	551
22,951 23,051		385 389	274 276	273 275	29,951 30,051		665 669	414 416	413 415	36,951 37,051	37,050 37,150	987 993	554 556	553 555
23,151	23,250	393	278	277	30,151		673	418	417	37,151	37,250	999	558	557
23,251		397	280	279	30,251		677	420	419	37,251	37,350	1,005	560	559
<u>23,351</u> 23,451		401 405	282 284	281 283	30,351 30,451		<u>681</u> 685	422 424	421 423	<u>37,351</u> 37,451	<u>37,450</u> 37,550	<u>1,011</u> 1,017	<u>562</u> 564	<u>561</u> 563
23,551		409	286	285	30,551		689	426	425	37,551	37,650	1,023	566	565
23,651		413	288	287	30,651		693	428	427	37,651	37,750	1,029	568	567
23,751 23,851		417 421	290 292	289 291	30,751 30,851	30,850 30,950	697 701	430 432	429 431	37,751 37,851	37,850 37,950	1,035 1,041	570 572	569 571
23,951	24,050	425	294	293	30,951	31,050	705	434	433	37,951	38,050	1,047	574	573
24,051		429	296	295	31,051		709	436	435	38,051		1,053	576	575
24,151 24,251		433 437	298 300	297 299	31,151 31,251		713 717	438 440	437 439	38,151 38,251	38,250 38,350	1,059 1,065	578 580	577 579
24,351	24,450	441	302	301	31,351	31,450	721	442	441	38,351	38,450	1,071	582	581
24,451	24,550	445	304	303	31,451	31,550	725	444	443	38,451		1,077	584	583
24,551 24,651		449 453	306 308	305 307	31,551 31,651		729 733	446 448	445 447	38,551 38,651	38,650 38,750	1,083 1,089	586 588	585 587
24,751	24,850	457	310	309	31,751	31,850	737	450	449	38,751	38,850	1,095	590	589
24,851	24,950	461	312	311	31,851	31,950	741	452	451	38,851	38,950	1,101	592	591
24,951 25,051		465 469	314 316	313 315	31,951 32,051		745 749	454 456	453 455	38,951 39,051	39,050 39,150	1,107 1,113	594 596	593 595
25,151		403	318	317	32,151	32,250	753	458	457	39,151	39,250	1,119	598	597
25,251	25,350	477	320	319	32,251	32,350	757	460	459	39,251	39,350	1,125	600	599
<u>25,351</u> 25,451		<u>481</u> 485	<u>322</u> 324	321 323	32,351 32,451		761 765	462	<u>461</u> 463	39,351 39,451	<u>39,450</u> 39,550	<u>1,131</u> 1,137	<u>602</u> 604	601 603
25,451		485 489	324 326	323 325	32,451		765	464 466	463	39,451		1,137	604 606	603
25,651	25,750	493	328	327	32,651	32,750	773	468	467	39,651	39,750	1,149	608	607
25,751		497	330	329	32,751		777	470	469	39,751		1,155	610 612	609 611
25,851 25,951		<u> </u>	<u>332</u> 334	<u>331</u> 333	32,851 32,951		<u>781</u> 785	<u>472</u> 474	<u>471</u> 473	<u>39,851</u> 39,951	<u>39,950</u> 40,050	<u>1,161</u> 1,167	<u>612</u> 614	<u>611</u> 613
26,051	26,150	509	336	335	33,051	33,150	789	476	475	40,051	40,150	1,173	616	615
26,151	26,250	513	338	337	33,151	33,250	793	478	477	40,151		1,179	618	617
26,251 26,351		517 521	340 342	339 341	33,251 33,351		797 801	480 482	479 481	40,251 40,351	40,350 40,450	1,185 1,191	620 622	619 621
_0,001	20,400	521	0-12	071	30,001	50,400	501	-102	101	70,001	70,400		nued on ne	
	E 40ND		1 0004									oontil		ni puyo.

	1			Finny 3	eparately)		(Marrieu/n	DP Filing Jo	iiiiiy, ui			4 (1164)	of Househ	uiu)
If Your T Income			ne Tax For ing Status		If Your T Income			ne Tax For ing Status		If Your T Income		The Tax For Filing Status		
At Least	But Not Over	1 Or 3 Is	2 Or 5 Is	4 Is	At Least	But Not Over	1 Or 3 Is	2 Or 5 Is	4 Is	At Least	But Not Over	1 Or 3 Is	2 Or 5 Is	4 Is
40,451		1,197	624	623	47,451		1,617	829	829	54,451	54,550	2,158	1,109	1,10
40,551 40,651		1,203 1,209	626 628	625 627	47,551 47,651		1,623 1,629	833 837	833 837	54,551 54,651	54,650 54,750	2,166 2,174	1,113 1,117	1,11:
40,751		1,215	630	629	47,751		1,635	841	841	54,751	54,850	2,182	1,121	1,12
40,851		1,221	632	631	47,851		1,641	845	845	54,851	54,950	2,190	1,125	1,12
40,951		1,227	634	633	47,951	,	1,647	849	849	54,951	55,050	2,198	1,129	1,129
41,051 41,151		1,233 1,239	636 638	635 637	48,051 48,151	,	1,653 1,659	853 857	853 857	55,051 55,151	55,150 55,250	2,206 2,214	1,133 1,137	1,133
41,251		1,245	640	639	48,251		1,665	861	861	55,251	55,350	2,222	1,141	1,14
41,351		1,251	642	641	48,351	48,450	1,671	865	865	55,351	55,450	2,230	1,145	1,14
41,451 41,551		1,257 1,263	644 646	643 645	48,451 48,551	,	1,678 1,686	869 873	869 873	55,451 55,551	55,550 55,650	2,238 2,246	1,149 1,153	1,149 1,150
41,651		1,269	648	645	48,651		1,694	873	873	55,651	55,750	2,240	1,153	1,15
41,751	41,850	1,275	650	649	48,751	48,850	1,702	881	881	55,751	55,850	2,262	1,161	1,16
41,851		1,281	652	651	48,851		1,710	885	885	55,851	55,950	2,270	1,165	1,16
41,951 42,051		1,287 1,293	654 656	653 655	48,951 49.051		1,718 1,726	889 893	889 893	55,951 56,051	56,050 56,150	2,278 2,286	1,169 1,173	1,169
42,051		1,293	658	657	49,051	-,	1,720	893	893	56,151	56,250	2,200	1,177	1,177
42,251		1,305	660	659	49,251		1,742	901	901	56,251	56,350	2,302	1,181	1,18
42,351		1,311	662	661	49,351	49,450	1,750	905	905	56,351	56,450	2,310	1,185	1,18
42,451 42,551		1,317 1,323	664 666	663 665	49,451		1,758 1,766	909 913	909 913	56,451 56,551	56,550 56,650	2,318 2,326	1,189 1,193	1,189
42,551		1,323	668	667	49,551		1,700	913	913	56,651	56,750	2,320	1,193	1,19
42,751	42,850	1,335	670	669	49,751	49,850	1,782	921	921	56,751	56,850	2,342	1,201	1,20
42,851		1,341	672	671	49,851	49,950	1,790	925	925	56,851	56,950	2,350	1,205	1,20
42,951 43,051		1,347 1,353	674 676	673 675	49,951 50,051		1,798 1,806	929 933	929 933	56,951 57,051	57,050 57,150	2,358 2,366	1,209 1,213	1,209 1,219
43,051	,	1,359	678	677	50,051		1,800	933	933	57,151	57,250	2,300	1,213	1,22
43,251		1,365	680	679	50,251		1,822	941	941	57,251	57,350	2,382	1,221	1,227
43,351		1,371	682	681	50,351	50,450	1,830	945	945	57,351	57,450	2,390	1,225	1,23
43,451 43,551		1,377 1,383	684 686	683 685	50,451 50,551	,	1,838 1,846	949 953	949 953	57,451 57,551	57,550 57,650	2,398 2,406	1,229 1,233	1,239 1,249
43,651		1,389	688	687	50,651		1,840	953	953	57,651	57,750	2,400	1,233	1,24
43,751		1,395	690	689	50,751		1,862	961	961	57,751	57,850	2,422	1,241	1,257
43,851		1,401	692	691	50,851		1,870	965	965	57,851	57,950	2,430	1,245	1,263
43,951 44,051		1,407 1,413	694 696	693 695	50,951 51,051		1,878 1,886	969 973	969 973	57,951 58,051	58,050 58,150	2,438 2,446	1,249 1,253	1,269 1,279
44,051		1,413	698	697	51,151	,	1,894	973	973	58,151	58,250	2,440	1,255	1,28
44,251		1,425	701	701	51,251		1,902	981	981	58,251	58,350	2,462	1,261	1,287
44,351		1,431	705	705	51,351		1,910	985	985	58,351	58,450	2,470	1,265	1,293
44,451 44,551		1,437 1,443	709 713	709 713	51,451 51,551	,	1,918 1,926	989 993	989 993	58,451 58,551	58,550 58,650	2,478 2,486	1,269 1,273	1,299 1,309
44,651		1,443	713	713	51,651		1,920	993 997	993 997	58,651	58,750	2,480	1,273	1,31
44,751	44,850	1,455	721	721	51,751	51,850	1,942	1,001	1,001	58,751	58,850	2,502	1,281	1,317
44,851		1,461	725	725	51,851	51,950	1,950	1,005	1,005	58,851	58,950	2,510	1,285	1,323
44,951 45,051		1,467 1,473	729 733	729 733	51,951 52,051		1,958 1,966	1,009 1,013	1,009 1,013	58,951 59,051	59,050 59,150	2,518 2,526	1,289 1,293	1,329 1,339
45,051		1,473	737	737	52,051		1,900	1,013	1,013	59,051	59,250	2,520	1,293	1,34
45,251	45,350	1,485	741	741	52,251	52,350	1,982	1,021	1,021	59,251	59,350	2,542	1,301	1,347
45,351	45,450	1,491	745	745	52,351	52,450	1,990	1,025	1,025	59,351	59,450	2,550	1,305	1,353
45,451 45,551		1,497 1,503	749 753	749 753	52,451 52,551		1,998 2,006	1,029 1,033	1,029 1,033	59,451 59,551	59,550 59,650	2,558 2,566	1,309 1,313	1,359 1,369
45,551 45,651		1,503	753 757	753 757	52,551		2,006 2,014	1,033	1,033	59,551		2,566 2,574	1,313	1,36
45,751	45,850	1,515	761	761	52,751	52,850	2,022	1,041	1,041	59,751	59,850	2,582	1,321	1,377
45,851	45,950	1,521	765	765	52,851	52,950	2,030	1,045	1,045	59,851	59,950	2,590	1,325	1,383
45,951 46,051		1,527 1,533	769 773	769 773	52,951 53,051		2,038 2,046	1,049 1,053	1,049 1,053	59,951 60,051	60,050 60,150	2,598 2,606	1,329 1,333	1,389 1,399
46,051		1,533	777	777	53,051		2,046 2,054	1,053	1,053	60,051	60,150	2,606	1,333	1,390 1,40
46,251	46,350	1,545	781	781	53,251	53,350	2,062	1,061	1,061	60,251	60,350	2,622	1,341	1,407
46,351	46,450	1,551	785	785	53,351	53,450	2,070	1,065	1,065	60,351	60,450	2,630	1,345	1,413
46,451 46,551		1,557 1,563	789 793	789	53,451		2,078 2,086	1,069	1,069	60,451	60,550 60,650	2,638	1,349	1,419
46,551 46,651		1,563	793 797	793 797	53,551 53,651		2,086 2,094	1,073 1,077	1,073 1,077	60,551 60,651	60,650 60,750	2,646 2,654	1,353 1,357	1,429 1,43
46,751	46,850	1,575	801	801	53,751	53,850	2,102	1,081	1,081	60,751	60,850	2,662	1,361	1,437
46,851	46,950	1,581	805	805	53,851	53,950	2,110	1,085	1,085	60,851	60,950	2,670	1,365	1,44
46,951		1,587	809	809	53,951		2,118	1,089	1,089	60,951		2,678	1,369	1,449
47,051 47,151		1,593 1,599	813 817	813 817	54,051 54,151		2,126 2,134	1,093 1,097	1,093 1,097	61,051 61,151		2,686 2,694	1,373 1,377	1,458 1,46 <sup>-</sup>
47,251		1,605	821	821	54,251		2,134	1,101	1,101	61,251		2,703	1,381	1,46
47,351		1,611	825	825	54,351		2,150	1,105	1,105	61,351		2,712	1,385	1,473

Filing status: 1 or 3 (Single; Married/RDP Filing S				Filing So	eparately)	2 or 5	(Married/R	DP Filing Jo	ointly; Qu	ialifying W	/idow(er))	4 (Head	l of Househ	old)
If Your T			ne Tax For		If Your Taxable			The Tax For		If Your T		The Tax For		
Income	ls	Fil	ing Status		Income	ls	Fil	ing Status		Income	ls	Filing Status		
At Least	But Not Over	1 Or 3 Is	2 Or 5 Is	4 Is	At Least	But Not Over	1 Or 3 Is	2 Or 5 Is	4 Is	At Least	But Not Over	1 Or 3 Is	2 Or 5 Is	4 Is
61,451	61,550	2,722	1,389	1,479	68,451	68,550	3,373	1,669	1,899	75,451	75,550	4,024	2,064	2,418
61,551 61,651		2,731 2,740	1,393 1,397	1,485 1,491	68,551	68,650 68,750	3,382 3,391	1,673 1,677	1,905 1,911	75,551 75,651	75,650 75,750	4,033 4,042	2,070 2,076	2,426 2,434
61,751		2,740	1,401	1,491	68,651 68,751	68,850	3,401	1,681	1,917	75,751	75,750	4,042	2,078	2,434 2,442
61,851	61,950	2,759	1,405	1,503	68,851	68,950	3,410	1,685	1,923	75,851	75,950	4,061	2,088	2,450
61,951 62,051		2,768 2,778	1,409 1,413	1,509 1,515	68,951 69,051	69,050 69,150	3,419 3,429	1,689 1,693	1,929 1,935	75,951 76,051	76,050 76,150	4,070 4,080	2,094 2,100	2,458 2,466
62,151		2,787	1,417	1,513	69,151	69,250	3,438	1,697	1,933	76,151	76,250	4,089	2,100	2,400
62,251		2,796	1,421	1,527	69,251	69,350	3,447	1,701	1,947	76,251	76,350	4,098	2,112	2,482
<u>62,351</u> 62,451		2,805	1,425 1,429	<u>1,533</u> 1,539	69,351 69,451	<u>69,450</u> 69,550	<u>3,456</u> 3,466	<u>1,705</u> 1,709	1,953 1,959	76,351	76,450	4,107 4,117	<u>2,118</u> 2,124	2,490 2,498
62,551		2,824	1,433	1,545	69,551	69,650	3,475	1,713	1,965	76,551	76,650	4,126	2,124	2,506
62,651		2,833	1,437	1,551	69,651	69,750	3,484	1,717	1,971	76,651	76,750	4,135	2,136	2,514
62,751 62,851		2,843 2,852	1,441 1,445	1,557 1,563	69,751 69,851	69,850 69,950	3,494 3,503	1,722 1,728	1,977 1,983	76,751 76,851	76,850 76,950	4,145 4,154	2,142 2,148	2,522 2,530
62,951		2,861	1,449	1,569	69,951	70,050	3,512	1,734	1,989	76,951	77,050	4,163	2,154	2,538
63,051		2,871	1,453	1,575	70,051	70,150	3,522	1,740	1,995	77,051	77,150	4,173	2,160	2,546
63,151 63,251		2,880 2,889	1,457 1,461	1,581 1,587	70,151 70,251	70,250 70,350	3,531 3,540	1,746 1,752	2,001 2,007	77,151 77,251	77,250 77,350	4,182 4,191	2,166 2,172	2,554 2,562
63,351		2,898	1,465	1,593	70,251	70,350	3,549	1,758	2,007	77,351	77,450	4,200	2,172	2,570
63,451		2,908	1,469	1,599	70,451	70,550	3,559	1,764	2,019	77,451	77,550	4,210	2,184	2,578
63,551 63,651		2,917 2,926	1,473 1,477	1,605 1,611	70,551 70,651	70,650 70,750	3,568 3,577	1,770 1,776	2,026 2,034	77,551 77,651	77,650 77,750	4,219 4,228	2,190 2,196	2,586 2,594
63,751		2,936	1,481	1,617	70,751	70,850	3,587	1,782	2,034	77,751	77,850	4,238	2,190	2,602
63,851		2,945	1,485	1,623	70,851	70,950	3,596	1,788	2,050	77,851	77,950	4,247	2,208	2,610
63,951 64,051		2,954 2,964	1,489 1,493	1,629 1,635	70,951 71,051	71,050 71,150	3,605 3,615	1,794 1,800	2,058 2,066	77,951 78,051	78,050 78,150	4,256 4,266	2,214 2,220	2,618 2,626
64,151		2,973	1,497	1,641	71,151	71,250	3,624	1,806	2,000	78,151	78,250	4,275	2,220	2,634
64,251	64,350	2,982	1,501	1,647	71,251	71,350	3,633	1,812	2,082	78,251	78,350	4,284	2,232	2,642
<u>64,351</u> 64,451		<u>2,991</u> 3,001	<u>1,505</u> 1,509	<u>1,653</u> 1,659	71,351 71,451	<u>71,450</u> 71,550	<u>3,642</u> 3,652	<u>1,818</u> 1,824	2,090 2,098	78,351 78,451	78,450 78,550	4,293	2,238	2,650 2,658
64,551		3,001	1,513	1,665	71,451	71,650	3,661	1,830	2,098	78,551	78,650	4,303	2,244	2,666
64,651	64,750	3,019	1,517	1,671	71,651	71,750	3,670	1,836	2,114	78,651	78,750	4,321	2,256	2,674
64,751 64,851		3,029 3,038	1,521 1,525	1,677 1,683	71,751 71,851	71,850 71,950	3,680 3,689	1,842 1,848	2,122 2,130	78,751 78,851	78,850 78,950	4,331 4,340	2,262 2,268	2,682 2,690
64,951		3,038	1,529	1,689	71,951	72,050	3,698	1,854	2,130	78,951	79,050	4,340	2,200	2,698
65,051	65,150	3,057	1,533	1,695	72,051	72,150	3,708	1,860	2,146	79,051	79,150	4,359	2,280	2,706
65,151 65,251		3,066 3,075	1,537 1,541	1,701 1,707	72,151 72,251	72,250 72,350	3,717 3,726	1,866 1,872	2,154 2,162	79,151 79,251	79,250 79,350	4,368 4,377	2,286 2,292	2,714 2,722
65,351		3,075	1,545	1,713	72,251	72,350	3,720	1,878	2,102	79,251	79,350	4,377	2,292	2,722
65,451	65,550	3,094	1,549	1,719	72,451	72,550	3,745	1,884	2,178	79,451	79,550	4,396	2,304	2,738
65,551		3,103	1,553 1,557	1,725 1,731	72,551 72,651	72,650 72,750	3,754	1,890 1,896	2,186	79,551	79,650 79,750	4,405 4,414	2,310 2,316	2,746 2,754
65,651 65,751		3,112 3,122	1,561	1,737	72,051		3,763 3,773	1,902	2,194 2,202	79,651 79,751		4,414	2,310	2,754 2,762
65,851	65,950	3,131	1,565	1,743	72,851	72,950	3,782	1,908	2,210	79,851	79,950	4,433	2,328	2,770
65,951 66,051		3,140	1,569	1,749	72,951	73,050 73,150	3,791	1,914 1,920	2,218	79,951		4,442 4,452	2,334 2,340	2,778
66,151		3,150 3,159	1,573 1,577	1,755 1,761	73,051 73,151	73,250	3,801 3,810	1,920	2,226 2,234	80,051 80,151		4,452	2,340 2,346	2,786 2,794
66,251	66,350	3,168	1,581	1,767	73,251	73,350	3,819	1,932	2,242	80,251	80,350	4,470	2,352	2,802
66,351		3,177	1,585	<u>1,773</u> 1,779	73,351 73,451	73,450	3,828	<u>1,938</u> 1,944	2,250	80,351		4,479	<u>2,358</u> 2,364	2,810 2,818
66,451 66,551		3,187 3,196	1,589 1,593	1,779	73,451	73,550 73,650	3,838 3,847	1,944 1,950	2,258 2,266	80,451 80,551		4,489 4,498	2,364 2,370	2,818
66,651	66,750	3,205	1,597	1,791	73,651	73,750	3,856	1,956	2,274	80,651	80,750	4,507	2,376	2,834
66,751 66,851		3,215 3,224	1,601 1,605	1,797 1,803	73,751 73,851	73,850 73,950	3,866 3,875	1,962 1,968	2,282 2,290	80,751 80,851	80,850 80,950	4,517 4,526	2,382 2,388	2,842 2,850
66,951		3,233	1,609	1,809	73,951	74,050	3,884	1,974	2,298	80,951		4,535	2,394	2,858
67,051	67,150	3,243	1,613	1,815	74,051	74,150	3,894	1,980	2,306	81,051	81,150	4,545	2,400	2,866
67,151 67,251	67,250 67,350	3,252	1,617	1,821	74,151	74,250 74,350	3,903	1,986 1,992	2,314	81,151		4,554	2,406 2,412	2,874
67,351		3,261 3,270	1,621 1,625	1,827 1,833	74,251 74,351	74,350 74,450	3,912 3,921	1,992	2,322 2,330	81,251 81,351		4,563 4,572	2,412	2,882 2,890
67,451	67,550	3,280	1,629	1,839	74,451	74,550	3,931	2,004	2,338	81,451	81,550	4,582	2,424	2,898
67,551 67,651		3,289	1,633	1,845	74,551	74,650	3,940	2,010	2,346	81,551		4,591	2,430	2,906
67,651 67,751		3,298 3,308	1,637 1,641	1,851 1,857	74,651 74,751	74,750 74,850	3,949 3,959	2,016 2,022	2,354 2,362	81,651 81,751		4,600 4,610	2,436 2,442	2,914 2,922
67,851	67,950	3,317	1,645	1,863	74,851	74,950	3,968	2,028	2,370	81,851	81,950	4,619	2,448	2,930
67,951 68.051		3,326	1,649	1,869	74,951	75,050	3,977	2,034	2,378	81,951		4,628	2,454	2,938
68,051 68,151		3,336 3,345	1,653 1,657	1,875 1,881	75,051 75,151	75,150 75,250	3,987 3,996	2,040 2,046	2,386 2,394	82,051 82,151	82,150 82,250	4,638 4,647	2,460 2,466	2,946 2,954
68,251	68,350	3,354	1,661	1,887	75,251	75,350	4,005	2,052	2,402	82,251	82,350	4,656	2,472	2,962
68,351	68,450	3,363	1,665	1,893	75,351	75,450	4,014	2,058	2,410	82,351	82,450	4,665	2,478	2,970
												Contin	lued on ne	xt page.

Filing stat	Filing status: 1 or 3 (Single; Married/RDP Filing Separately) 2 or 5 (Married/RDP Filing Jointly; Qualifying Widow(er)) 4 (Head of Household)													
If Your T	axable	Th	e Tax For		If Your Taxable The Tax For		If Your Taxable		The Tax For					
Income	ls	Fili	ing Status		Income	ls	Fil	ing Status		Income	ls	Fil	ing Status	
At Least	But Not Over	1 Or 3 Is	2 Or 5 Is	4 Is	At Least	But Not Over	1 Or 3 Is	2 Or 5 Is	4 Is	At Least	But Not Over	1 Or 3 Is	2 Or 5 Is	4 Is
82,451	82,550	4,675	2,484	2,978	88,951	89,050	5,279	2,874	3,572	95,451	95,550	5,884	3,264	4,176
82,551	82,650	4,684	2,490	2,986	89,051	89,150	5,289	2,880	3,581	95,551	95,650	5,893	3,270	4,186
82,651	82,750	4,693	2,496	2,994	89,151 89,251	89,250 89,350	5,298 5,307	2,886 2,892	3,591 3,600	95,651 95,751	95,750 95,850	5,902 5,912	3,276 3,282	4,195 4,204
82,751 82,851	82,850 82,950	4,703 4,712	2,502 2,508	3,002 3,010	89,351	89,350	5,316	2,892	3,600	95,851	95,850	5,912	3,282	4,204 4,214
82,951	83,050	4,721	2,514	3,018	89,451	89,550	5,326	2,904	3,618	95,951	96,050	5,930	3,294	4,223
83,051	83,150	4,731	2,520	3,026	89,551		5,335	2,910	3,628	96,051	96,150	5,940	3,300	4,232
83,151 83,251	83,250 83,350	4,740 4,749	2,526 2,532	3,034 3,042	89,651 89,751	89,750 89,850	5,344 5,354	2,916 2,922	3,637 3,646	96,151 96,251	96,250 96,350	5,949 5,958	3,306 3,312	4,242 4,251
83,351	83,450	4,758	2,538	3,051	89,851	89,950	5,363	2,928	3,656	96,351	96,450	5,967	3,318	4,260
83,451	83,550	4,768	2,544	3,060	89,951	90,050	5,372	2,934	3,665	96,451	96,550	5,977	3,324	4,269
83,551	83,650	4,777	2,550	3,070	90,051		5,382	2,940	3,674	96,551	96,650	5,986	3,330	4,279
83,651 83,751	83,750 83,850	4,786 4,796	2,556 2,562	3,079 3,088	90,151 90,251		5,391 5,400	2,946 2,952	3,684 3,693	96,651 96,751	96,750 96,850	5,995 6,005	3,336 3,342	4,288 4,297
83,851	83,950	4,805	2,568	3,098	90,351	90,450	5,409	2,958	3,702	96,851	96,950	6,014	3,348	4,307
83,951	84,050	4,814	2,574	3,107	90,451		5,419	2,964	3,711	96,951	97,050	6,023	3,356	4,316
84,051	84,150	4,824 4,833	2,580 2,586	3,116	90,551		5,428 5,437	2,970 2,976	3,721 3,730	97,051 97,151	97,150 97,250	6,033 6,042	3,364 3,372	4,325 4,335
84,151 84,251	84,250 84,350	4,833	2,580	3,126 3,135	90,651 90,751	90,750	5,437	2,970	3,730	97,151	97,250	6,042	3,372	4,335 4,344
84,351	84,450	4,851	2,598	3,144	90,851	90,950	5,456	2,988	3,749	97,351	97,450	6,060	3,388	4,353
84,451	84,550	4,861	2,604	3,153	90,951	91,050	5,465	2,994	3,758	97,451	97,550	6,070	3,396	4,362
84,551 84,651	84,650 84,750	4,870 4,879	2,610 2,616	3,163 3,172	91,051 91,151	91,150 91,250	5,475 5,484	3,000 3,006	3,767 3,777	97,551 97,651	97,650 97,750	6,079 6,088	3,404 3,412	4,372 4,381
84,751	84,850	4,889	2,622	3,181	91,251		5,493	3,000	3,786	97,751	97,850	6,098	3,420	4,390
84,851	84,950	4,898	2,628	3,191	91,351	91,450	5,502	3,018	3,795	97,851	97,950	6,107	3,428	4,400
84,951	85,050	4,907	2,634	3,200	91,451		5,512	3,024	3,804	97,951	98,050	6,116	3,436	4,409
85,051 85,151	85,150 85,250	4,917 4,926	2,640 2,646	3,209 3,219	91,551 91,651		5,521 5,530	3,030 3,036	3,814 3,823	98,051 98,151	98,150 98,250	6,126 6,135	3,444 3,452	4,418 4,428
85,251	85,350	4,935	2,652	3,228	91,751		5,540	3,042	3,832	98,251	98,350	6,144	3,460	4,437
85,351	85,450	4,944	2,658	3,237	91,851	91,950	5,549	3,048	3,842	98,351	98,450	6,153	3,468	4,446
85,451	85,550	4,954	2,664	3,246	91,951		5,558	3,054	3,851	98,451	98,550	6,163	3,476	4,455
85,551 85,651	85,650 85,750	4,963 4,972	2,670 2,676	3,256 3,265	92,051 92,151	92,150 92,250	5,568 5,577	3,060 3,066	3,860 3,870	98,551 98,651	98,650 98,750	6,172 6,181	3,484 3,492	4,465 4,474
85,751	85,850	4,982	2,682	3,274	92,251	92,350	5,586	3,072	3,879	98,751	98,850	6,191	3,500	4,483
85,851	85,950	4,991	2,688	3,284	92,351	92,450	5,595	3,078	3,888	98,851	98,950	6,200	3,508	4,493
85,951 86,051	86,050 86,150	5,000 5,010	2,694 2,700	3,293 3,302	92,451 92,551	92,550 92,650	5,605 5,614	3,084 3,090	3,897 3,907	98,951 99,051	99,050 99,150	6,209 6,219	3,516 3,524	4,502 4,511
86,151	86,250	5,019	2,700	3,312	92,651		5,623	3,096	3,916	99,151	99,250	6,228	3,532	4,521
86,251	86,350	5,028	2,712	3,321	92,751	92,850	5,633	3,102	3,925	99,251	99,350	6,237	3,540	4,530
86,351	86,450	5,037	2,718	3,330	92,851	92,950	5,642	3,108	3,935	99,351	99,450	6,246	3,548	4,539
86,451 86,551	86,550 86,650	5,047 5,056	2,724 2,730	3,339 3,349	92,951 93,051	93,050 93,150	5,651 5,661	3,114 3,120	3,944 3,953	99,451 99,551	99,550 99,650	6,256 6,265	3,556 3,564	4,548 4,558
86,651	86,750	5,065	2,736	3,358	93,151		5,670	3,126	3,963	99,651	99,750	6,274	3,572	4,567
86,751	86,850	5,075	2,742	3,367	93,251		5,679	3,132	3,972	99,751	99,850	6,284	3,580	4,576
<u>86,851</u> 86,951	<u>86,950</u> 87,050	<u>5,084</u> 5,093	2,748 2,754	<u>3,377</u> 3,386	93,351 93,451		<u>5,688</u> 5,698	<u>3,138</u> 3,144	3,981 3,990	99,851	<u>99,950</u> 100,000	<u>6,293</u> 6,300	<u>3,588</u> 3,594	4,586 4,593
87,051	87,050	5,103	2,760	3,395	93,551		5,707	3,144	4,000	33,331	100,000	0,300	3,394	4,595
87,151	87,250	5,112	2,766	3,405	93,651	93,750	5,716	3,156	4,009	OVER \$	100 000 YC	OU MUST C		YOUR
87,251	87,350	5,121	2,772	3,414	93,751		5,726	3,162	4,018		,	AX RATE S		
<u>87,351</u> 87,451	<u>87,450</u> 87,550	<u>5,130</u> 5,140	<u>2,778</u> 2,784	3,423 3,432	93,851 93,951		<u>5,735</u> 5,744	<u>3,168</u> 3,174	4,028					
87,551	87,650	5,149	2,790	3,442	94,051		5,754	3,180	4,037					
87,651	87,750	5,158	2,796	3,451	94,151	94,250	5,763	3,186	4,056					
87,751	87,850	5,168	2,802	3,460	94,251		5,772	3,192	4,065					
<u>87,851</u> 87,951	<u>87,950</u> 88,050	<u>5,177</u> 5,186	2,808 2,814	3,470 3,479	94,351 94,451		<u>5,781</u> 5,791	3,198 3,204	4,074 4,083					
88,051	88,150	5,196	2,820	3,488	94,551		5,800	3,210	4,093					
88,151	88,250	5,205	2,826	3,498	94,651		5,809	3,216	4,102					
88,251 88,351	88,350 88,450	5,214 5,223	2,832 2,838	3,507 3,516	94,751 94,851		5,819 5,828	3,222 3,228	4,111 4,121					
88,451	88,550	5,233	2,838	3,516	94,851		<u>5,828</u> 5,837	3,228	4,121					
88,551	88,650	5,242	2,850	3,535	95,051	95,150	5,847	3,240	4,139					
88,651	88,750	5,251	2,856	3,544	95,151		5,856	3,246	4,149					
88,751 88,851	88,850 88,950	5,261 5,270	2,862 2,868	3,553 3,563	95,251 95,351		5,865 5,874	3,252 3,258	4,158 4,167					
	00,000	0,210	2,000	0,000	55,051	55,750	0,074	0,200	-,107					

# **2021 California Tax Rate Schedules**



To e-file and eliminate the math, go to ftb.ca.gov. To figure your tax online, go to ftb.ca.gov/tax-rates.

Use only if your taxable income on Form 540NR, line 19 is more than \$100,000. If \$100,000 or less, use the Tax Table.

	If the amount on Form 540NR, line 19 is over – But not over –	Enter on Form 540NR, line 31	of the amount over –
<b>Schedule X –</b> Use if your filing status is <b>Single or Married/RDP Filing Separately</b>	\$ 0 \$ 9,325 9,325 22,107 22,107 34,892 34,892 48,435 48,435 61,214 61,214 312,686 312,686 375,221 375,221 625,369 625,369 AND OVER	$\begin{array}{rrrrrrrrrrrrrrrrrrrrrrrrrrrrrrrrrrrr$	\$ 0 9,325 22,107 34,892 48,435 61,214 312,686 375,221 625,369
<b>Schedule Y –</b> Use if your filing status is Married/RDP Filing Jointly or Qualifying Widow(er)	\$ 0 \$ 18,650 18,650 44,214 44,214 69,784 69,784 96,870 96,870 122,428 122,428 625,372 625,372 750,442 750,442 1,250,738 1,250,738 AND OVER	$\begin{array}{rrrrrrrrrrrrrrrrrrrrrrrrrrrrrrrrrrrr$	\$0 18,650 44,214 69,784 96,870 122,428 625,372 750,442 1,250,738
Schedule Z – Use if your filing status is Head of Household	\$ 0 \$ 18,663 18,663 44,217 44,217 56,999 56,999 70,542 70,542 83,324 83,324 425,251 425,251 510,303 510,303 850,503 850,503 AND OVER	$\begin{array}{rrrrrrrrrrrrrrrrrrrrrrrrrrrrrrrrrrrr$	\$ 0 18,663 44,217 56,999 70,542 83,324 425,251 510,303 850,503

# How to Figure Tax Using the 2021 California Tax Rate Schedules

Example: Chris and Pat Smith are filing a joint tax return using Form 540NR. Their taxable income on Form 540NR, line 19 is \$125,000.

Step 1: Using Schedule Y, they find the taxable income range that includes their taxable income of \$125,000.

		Example	Your Income
Step 2:	They subtract the amount at the beginning of their range from their taxable income.	\$ 125,000	\$
		<u>- 122,428</u> \$ 2,572	\$
Step 3:	They multiply the result from Step 2 by the percentage for their range.	\$ 2,572 x .0930 \$ 239.20	\$ x \$
Step 4:	They round the amount from Step 3 to two decimals (if necessary) and add it to the tax amount for their income range. After rounding the result, they will enter \$5,630 on Form 540NR, line 31.	\$5,390.38 <u>+ 239.20</u> \$5,629.58	\$ <u>+</u> \$

# **Paying Your Taxes**

General Information	You must file and pay 100% of the amount you owe by April 18, 2022, to avoid interest and penalties. There are several ways to pay your tax:									
	<ul><li>Electronic funds withdrawal</li><li>Web Pay</li></ul>									
	<ul> <li>Credit card</li> <li>Check or money order (Make all checks or money orders payable in U.S. dollars and drawn against a U.S. financial institution.)</li> </ul>									
	Pre-approved monthly payments									
Electronic Funds Withdrawal	Use this convenient option if you e-file. Simply provide your bank information, amount you want to pay, and the date you want the balance due to be withdrawn from your account. Your tax preparation software will offer this option.									
Web Pay	Enjoy the convenience of online bill payment with <b>Web Pay</b> . Pay the amount you owe using our secure online payment service. Go to <b>ftb.ca.gov/pay</b> for more information. With Web Pay, you can schedule it, and forget it!									
Credit Card	To make a payment using your Discover, MasterCard, Visa, or American Express card go to the Official Payments Corporation website or call:									
	<ul> <li>officialpayments.com and select Payment Center.</li> <li>800.2PAY.TAX or 800.272.9829 and follow the recorded instructions.</li> </ul>									
	ACI Payments, Inc. (formerly Official Payments) charges a convenience fee for this service. This fee is based o the amount of your tax payment. ACI Payments, Inc. will tell you the convenience fee before you complete you transaction. You can decide whether to complete the transaction at that time.									
	Fee:2.30% of tax amount charged (round to nearest cent)Example:Tax Payment = \$753.56Minimum fee: \$12.30% Fee = \$17.33									
	For persons with hearing or speaking limitations, call California Relay Service at 800.735.2929. For all other special assistance, call 800.487.4567, Monday through Friday, 5 a.m. to 5 p.m. PST.									
Frequently	When will my payment be effective?									
Asked Questions	<ul> <li>Web Pay: Your payment is effective on the payment date you select.</li> <li>Credit Card: Your payment is effective on the date you charge it.</li> </ul>									
	What if I change my mind?									
	<ul> <li>Web Pay: Contact our e-Programs Customer Service at 916.845.0353 at least two business days before your scheduled payment date to cancel your payment.</li> <li>Credit Card: Contact your card issuer for information about canceling or reversing the charge.</li> </ul>									
	If you change your mind and you still owe money, be sure to make your payment another way. We may charge penalties, interest, and other fees for nonpayment or late payment of taxes.									
	How do I know if you received my payment?									
	<ul> <li>Your account statement is your proof of payment.</li> <li>To verify the payment, go to <b>ftb.ca.gov</b> and login or register for MyFTB.</li> </ul>									

# How To Get California Tax Information

# Where To Get Income Tax Forms and Publications

**By Internet** – You can download, view, and print California income tax forms and publications at **ftb.ca.gov/forms** or you may have these forms and publications mailed to you. Our most frequently used forms may be filed electronically, printed out for submission, and saved for record keeping.

By phone - To order California tax forms and publications:

- Refer to the list on the next page and find the code number for the form you want to order.
- Call 800.338.0505.
- Follow the recorded instructions
- Enter the three-digit form code when you are instructed.

Allow two weeks to receive your order. If you live outside California, allow three weeks to receive your order.

**In person –** Many post offices and libraries provide free California tax booklets during the filing season.

Employees at libraries and post offices cannot provide tax information or assistance.

By mail - Write to:

TAX FORMS REQUEST UNIT MS D120 FRANCHISE TAX BOARD PO BOX 307 RANCHO CORDOVA CA 95741-0307

# Letters

If you write to us, be sure your letter includes your social security number, or individual taxpayer identification number, and your daytime and evening telephone numbers. Send your letter to:

FRANCHISE TAX BOARD PO BOX 942840 SACRAMENTO CA 94240-0040

We will respond to your letter within 10 weeks. In some cases, we may call you to respond to your inquiry, or ask for additional information. **Do not** attach correspondence to your tax return unless the correspondence relates to an item on the tax return.

# Your Rights As A Taxpayer

The FTB's goals include making certain that your rights are protected so that you have the highest confidence in the integrity, efficiency, and fairness of your state tax system. For more information, get FTB 4058, California Taxpayers' Bill of Rights. See "Where To Get Income Tax Forms and Publications."

# Franchise Tax Board Privacy Notice on Collection

The privacy and security of your personal information is of the utmost importance to us. We want you to have the highest confidence in the integrity, efficiency, and fairness of our state tax system.

Your Rights and Responsibilities – You have a right to know what types of information we gather, how we use it, and to whom we may provide it. Information collected is subject to the California Information Practices Act, Civil Code section 1798-1798.78, except as provided in Revenue and Taxation Code (R&TC) Section 19570.

If you meet certain requirements, you must file a valid tax return and related documents. You must provide your social security number or other identifying number on your tax return and related documents for identification. (R&TC Sections 18501, 18621, and 18624)

**Reasons for Information Requests** – We may request additional information to verify and collect the correct amount of tax. (R&TC Section 19504) You must provide all requested information, unless indicated as "optional."

**Consequences of Noncompliance –** We charge penalties and interest if you:

- Meet income requirements but do not file a valid tax return.
- Do not provide the information we request.
- Provide false information.

We may also disallow your claimed exemptions, exclusions, credits, deductions, or adjustments. If you provide false information, you may be subject to civil penalties and criminal prosecution. Noncompliance can increase your tax liability or delay or reduce any tax refund.

**Disclosure of Information** – We will not disclose your personal information, unless authorized by law. We may disclose your tax information to:

- The Internal Revenue Service.
- Other states' income tax officials.
- California government agencies and officials.
- Third parties to determine or collect your tax liabilities.
- Your authorized representative(s).

If you owe taxes, we may disclose your balance due as part of our collection process to: employers, financial institutions, county recorders, process agents, or other asset holders.

**Responsibility for the Records** – The director of the Processing Services Bureau maintains Franchise Tax Board's records. You may review your records and bring any inaccuracies to our attention. You can obtain information about your records by:

# Phone

800.852.5711 (within the United States) 916.845.6500 (outside of the United States)

# Mail

DISCLOSURE OFFICER MS A181 FRANCHISE TAX BOARD PO BOX 1468 SACRAMENTO CA 95812-1468

To learn more about our Privacy Policy Statement, go to ftb.ca.gov/privacy.

# **O** Automated Phone Service

# **Automated Phone Service**

Use our automated phone service to get recorded answers to many of your questions about California Taxes and to order current year Personal Income Tax Forms and Publications.

You can also:

- Get current year tax refund information.
- Get balance due and payment information.

Have paper and pencil ready to take notes.

Telephone: 800.338.0505 from within the United States 916.845.6500 from outside the United States

# **Answers To Tax Questions**

Call our automated phone service, follow the recorded instructions and enter the 3-digit code.

## Code Filing Assistance

- 100 Do I need to file a tax return?
- 111 Which form should I use?
- 112 How do I file electronically and get a fast refund?
- 201 How can I get an extension to file?
- 203 What is the nonrefundable renter's credit and how do I qualify?
- 204 I never received a Form W-2. What do I do?
- 205 I have no withholding taken out. What do I do?
- 206 Do I have to attach a copy of my federal tax return?
- 209 I lived in California for part of the year. Do I have to file a tax return?
- 210 I did not live in California. Do I have to file a tax return?
- 215 Who qualifies me to use the head of household filing status?
- 222 How much can I deduct for vehicle license fees?

### Penalties

403 What is the estimate penalty rate?

### Notices And Bills

- 503 How do I file a protest against a Notice of Proposed Assessment?
- 506 How can I get information about my Form 1099-G?

### Tax For Children

601 Can my child take a personal exemption credit when I claim her or him as a dependent on my tax return?

### Miscellaneous

- 611 What address do I send my payment to?
- 619 How do I report a change of address?

# **Order Forms and Publications**

If your current address is on file, you can order California tax forms and publications. Call our automated phone service follow the recorded instructions and enter the 3-digit code.

## Code California Tax Forms and Publications

- 900 California Resident Income Tax Booklet: Form 540, Resident Income Tax Return
- 965 Form 540 2EZ Tax Booklet
  903 Schedule CA (540), California Adjustments – Residents, FTB 3885A, Depreciation & Amortization Adjustments, and Schedule D, California Capital Gain or Loss Adjustment
- 907 Form 540-ES, Estimated Tax for Individuals
- 908 Schedule X, California Explanation of Amended Return Changes
- 909 Schedule D-1, Sales of Business Property
- 910 Schedule G-1, Tax on Lump-Sum Distributions
- 911 Schedule P (540), Alternative Minimum Tax and Credit Limitations – Residents
- 913 Schedule S, Other State Tax Credit
- 914 California Nonresident Income Tax Booklet: Form 540NR, Nonresident or Part-Year Resident Income Tax Return
- 917 Schedule CA (540NR), California Adjustments – Nonresidents or Part-Year Residents
- 918 Schedule P (540NR), Alternative Minimum Tax and Credit Limitations – Nonresidents or Part-Year Residents
- 948 FTB 1131 EN-SP, Franchise Tax Board Privacy Notice on Collection
- 932 FTB 3506, Child and Dependent Care Expenses Credit
- 938 FTB 3514, California Earned Income Tax Credit
- 937 FTB 3516, Request for Copy of Personal Income or Fiduciary Tax Return
- 921 FTB 3519, Payment for Automatic Extension for Individuals
- 922 FTB 3525, Substitute for Form W-2, Wage and Tax Statement
- 923 FTB 3526, Investment Interest Expense Deduction
- 939 FTB 3532, Head of Household Filing Status Schedule
- 940 FTB 3540, Credit Carryover and Recapture Summary
- 949 FTB 3567, Installment Agreement Request
- 924 FTB 3800, Tax Computation for Certain Children with Unearned Income
- 929 FTB 3801, Passive Activity Loss Limitations
- 925 FTB 3805E, Installment Sale Income
- 928 FTB 3805P, Additional Taxes on Qualified Plans (Including IRAs) and Other Tax-Favored Accounts
- 926 FTB 3805V, Net Operating Loss (NOL) Computation and NOL and Disaster Loss Limitations — Individuals, Estates, and Trusts
- 943 FTB 4058, California Taxpayers' Bill of Rights
- 927 FTB 5805, Underpayment of Estimated Tax by Individuals and Fiduciaries
- 919 FTB Pub. 1001, Supplemental Guidelines to California Adjustments

# (Keep This Booklet For Future Use)

- 920 FTB Pub. 1005, Pension and Annuity Guidelines
- 945 FTB Pub. 1006, California Tax Forms and Related Federal Forms
- 946 FTB Pub. 1008, Federal Tax Adjustments and Your Notification Responsibilities to California
- 941 FTB Pub. 1031, Guidelines for Determining Resident Status
- 942 FTB Pub. 1032, Tax Information for Military Personnel
- 934 FTB Pub. 1540, Tax Information for Head of Household Filing Status

# **Current Year Refund Information**

If you file by mail, wait at least 8 weeks after you file your tax return before you call to find out about your refund. You need your social security number, the numbers in your street address, box number, route number, or PMB number, and your ZIP code to use this service.

# **Balance Due And Payment** Information

Wait at least 45 days from the date you mailed your payment before you call to verify receipt. You need your social security number, the numbers in your street address, box number, route number or PMB number, and your ZIP code to use this service.

# **General Phone Service**

Telephone assistance is available year-round from 7 a.m. until 5 p.m. Monday through Friday, except holidays. Hours are subject to change.

Telephone: 800.852.5711 from within the United States

916.845.6500 from outside the United States

800.829.1040 for federal tax questions, call the IRS

# California

Relay Service: 711 or 800.735.2929 for persons with hearing or speaking limitations.

### Asistencia En Español

Asistencia telefónica está disponible durante todo el año desde las 7 a.m. hasta las 5 p.m. de lunes a viernes, excepto días feriados. Las horas están sujetas a cambios.

Teléfono: 800.852.5711 dentro de los Estados Unidos

- 916.845.6500 fuera de los Estados Unidos 800.829.1040 para preguntas sobre impuestos federales, llame al IRS
- Servicio de

Retransmisión de California: 711 o 800.735.2929 para personas con limitaciones auditivas o del habla.

# Visit our website: