## **2024** D-20 District of Columbia (DC) Corporation Franchise Tax Forms and Instructions



#### • Any payment that exceeds \$5,000 per period must be paid electronically.

- Make tax payments electronically with ACH Debit, ACH Credit and Credit Card. If electronic payments are made using ACH Credit, please visit <u>MyTax.DC.gov</u> for instructions in the Electronic Funds Transfer (EFT) guide.
- When making a payment with your D-20 please use the voucher (D-20P) that is provided.

### What's New:

- **Filing Deadline** For Tax Year 2024, the filing deadline will be April 15, 2025. The filing deadline for fiscal year filers is the 15th day of the 4th month following the close of your fiscal year. Exempt organizations must file their return by the 15th day of the 5th month after the end of their tax year.
- **52-53 Week Filer** A new oval is added on page 1 of the D-20 return to identify those with an accounting period based on a 52-53 week fiscal year. See instructions under the special circumstances section in this booklet.
- Small Retailer Property Tax Relief Credit The maximum credit increased from \$5,000 to \$10,000. The threshold limit of federal gross receipts or sales to claim this credit increased from less than \$2.5 million to less than \$3.0 million. See Schedule SR and instructions included in this booklet for more details.
- Schedule UB Business Credit Total Alternative Fuel Credits is now on Line 5. A new nonrefundable credit line is added on Line 6 to claim the housing provider credit authorized by the Rental Accommodations Division of DHCD (Department of Housing and Community Development). See Schedule UB instructions included in this booklet.
- Grants that are no longer excluded from District Gross Income as of January 1, 2024
  - Public health emergency response grants issued pursuant to § 5b of the District of Columbia Public Emergency Act of 1980. (DC Code §47-1803.02(a)(2)(KK)).
  - Public health small business grants awarded pursuant to § 2316 of the Small and Certified Business Enterprise Development and Assistance Act of 2005. (DC Code §47-1803.02(a)(2) (HH)).
  - Cash assistance grants awarded by the Washington Convention and Sports Authority to excluded workers.
- Qualified High Technology Company (QHTC) Modification The 3% tax rate on capital gain from the sale or exchange of a QHTC investment is permanently repealed.

### **Reminders:**

- **General Instructions** Failure to use the business or trade name that you used when registering with the DC Office of Tax and Revenue (OTR) will cause processing delays with returns and/or payments.
- **Modernized e-File (MeF)** Corporation franchise taxpayers that have a Federal Employer Identification Number (FEIN) are encouraged to e-file the D-20 Corporation Franchise Tax Return through MeF.
- **Business Registration Policy** The Office of Tax and Revenue (OTR) no longer automatically registers businesses for Corporation or Unincorporated Franchise Tax from the D-20 or D-30 tax returns. All new entities starting business operations or promoting/vending at special events in DC MUST register at <u>MyTax.DC.gov</u> using the business registration process by completing the online FR-500 for business income (Corporation or Unincorporated Franchise, Sales and Use, Personal Property Tax, Withholding Wage, Withholding Non-Wage), or FR-500B for Special Event Promoters and/or Vendors.
- **District of Columbia Opportunity Zone Tax Benefits** are available to an entity investing in a DC Qualified Opportunity Fund. See instructions, page 16.
- District of Columbia Low-Income Housing Tax Credit (LIHTC) Instruction Book Taxpayers receiving or transferring DC LIHTC must be registered online at <u>MyTax.DC.gov.</u> For more information, see the Instructions for Low-Income Housing Tax Credit Allocation and Certification on <u>DC Tax Forms/Publications</u>. Note: Forms D-8609A and D-8609DS have been discontinued.
- International ACH Transaction (IAT)

The District does not support International ACH Transactions ("IATs") for payments or direct deposit refunds that are remitted to or received from a financial institution outside the territorial jurisdiction of the United States. (The territorial jurisdiction of the United States includes the District of Columbia, US territories, US military bases, and US embassies in foreign countries.) A foreign address is not an indicator of whether the payment or refund is an IAT. Please refer to the IAT section in the <u>District of Columbia's Electronic Funds Transfer (EFT) Payment Guide</u> for more information.

## **Contents**

Who must file a Form D-20?	4
Which other DC forms or schedules may corporations need to file?	4
When are your taxes due?	5
Filing your return	6
Payment options	6
Penalties and interest	6
Explanation of terms	9
Specific instructions for the 2024 Form D-20	9
Corporation Franchise Tax Return	19
Schedule UB Business Credits	25
D-8609 District of Columbia Low-Income Housing Tax Credit Allocation and Certification	27
Schedule SR Small Retailer Property Tax Relief Credit	29
Combined Group Members' Schedule	31
Worldwide Combined Reporting Election Form	33
Form D-20CR QHTC Corporate Business Tax Credits	35
D-2220 Underpayment of Estimated Franchise Tax by Businesses	53
Form D-20P Payment Voucher	55
Form FR-120 Extension of Time to File a DC Corporation Franchise Tax Return	57
Form D-20 NOL Net Operating Loss Deduction for Tax Years 2000 to 2017	59
Form D-20 NOL Net Operating Loss Deduction for Tax Years 2018 and Later	61
15 Day Notice of Bulk Sale Requirement	63
Need assistance? Back Co	over

Note: At the time this tax package went to print, line references to federal tax forms were correct.

#### Who must file a Form D-20?

Generally, every corporation or financial institution must file a Form D-20 (including small businesses, professional corporations, and S corporations) if it is carrying on or engaging in any trade, business, or commercial activity in the District of Columbia (DC) or receiving income from DC sources.

If you perform services in DC for subsidiary corporations, you are carrying on a trade or business.

A corporation that engages an independent agent or a representative who solicits orders in DC for more than one principal and who holds themselves out as such must file a DC Form D-20.

Income from sales of tangible personal property or services to the US Government is treated as income from a DC source unless the:

- Corporation's principal place of business is outside DC;
- Property is delivered from outside DC; and
- Property is for use outside DC.

For District tax purposes, an S corporation is a C corporation. Therefore, it must file Form D-20 and prepare all applicable schedules on the D-20. The fact that an S corporation does not have similar schedules on the federal form should not be considered as a relief for an S corporation from completing the schedules on the D-20.

You might not have to file a Form D-20 if the corporation has been granted an exemption by the DC Office of Tax and Revenue (OTR). If you are an exempt organization with unrelated business income, as defined in the Internal Revenue Code (IRC) §512, you must file a Form D-20 by the 15th day of the fifth month after the end of your tax year. You are required to pay at least the minimum tax even if your tax is less than the minimum tax.

#### Minimum Tax

The minimum tax is \$250 if DC gross receipts are \$1M or less. Minimum tax is \$1,000 if DC gross receipts are greater than \$1M. DC gross receipts for purposes of minimum tax includes District gross receipts that are derived from any activity such as sales, rents, services, commissions, etc., from any source within the District. Gross receipts are determined without deduction of any expenses.

**Note:** Each member of a combined group must use the Minimum Tax Liability Gross Receipts (MTLGR) worksheet for the purposes of determining a minimum tax liability of a member whose computed tax is less than the minimum tax.

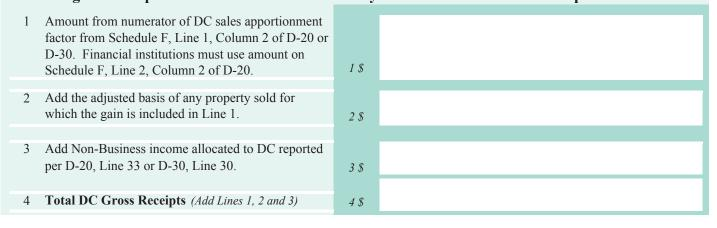
See Minimum Tax Liability Gross Receipts Worksheet (MTLGR) below. You must complete Schedule F even if your operation is 100% in the District.

## Which other DC forms or Schedules may corporations need to file?

To download DC tax forms, visit DC Tax Forms/Publications.

**Business Nonrefundable and Refundable Credits, Schedule UB** The various nonrefundable and refundable credits available to businesses have been consolidated on Schedule UB. The total non-refundable credits from Schedule UB, Line 9 are reported on Line 38 of the D-20. The total refundable credits from Schedule UB, Line 12 are reported on Line 41(d).

### Minimum Tax Liability Gross Receipts (MTLGR) Worksheet DC gross receipts for minimum tax due and only for minimum tax due is computed as follows:



#### Minimum Tax

The minimum tax is \$250.00 if the amount on Line 4 above is \$1,000,000 or less.

The minimum tax is \$1,000.00 if the amount on Line 4 above is greater than \$1,000,000.

#### FR-120, Extension of Time to File a DC Corporation Franchise Tax Return

You may request an extension of time to file your return by filing DC Form FR-120 (copy included in this booklet) no later than the return due date. An extension of time to file is not an extension of time to pay. You must pay any tax liability with the extension request, otherwise the request will be denied and you may be subject to penalties for failure to file or failure to pay. Do not use the federal extension form for DC tax purposes. For combined report filers, the designated agent shall file.

#### D-20ES, Declaration of Estimated Franchise Tax for Corporations

A corporation must file a declaration of estimated franchise tax if it expects its DC franchise tax liability to exceed \$1000 for the taxable year. See the Form D-20ES and the Declaration of Estimated Franchise Tax for Corporations booklet for payment vouchers and details. You will automatically be assessed interest for any underpayment of DC estimated tax.

**Note:** Electronic payment required. If the amount of the payment due for a period exceeds \$5000, you must pay electronically via <u>MyTax.DC.gov</u>, or through Modernized e-File (MeF).

#### D-2220 Underpayment of Estimated Franchise Tax By Businesses

You will be charged interest of 10% per year, compounded daily, on underpayments of estimated franchise tax installment payments. The charge is computed from the installment payment due date to the date the tax is paid. It is in addition to the penalty imposed for false statements. Interest will be assessed automatically by OTR's integrated tax system. For additional information, see Form D-2220, Underpayment of Estimated Franchise Tax by Businesses. Attach a completed Form D-2220 with your D-20.

#### FR-399 Qualified High Technology Companies (QHTC)

The laws regarding QHTCs have changed substantially. For tax years beginning January 1, 2020, the 6% QHTC tax rate, and the \$15 million dollar franchise tax exemption for QHTCs have been repealed. QHTCs are now taxed at the normal business franchise tax rate.

In addition, the personal property tax exemption for QHTCs, the tax credit for QHTC employment relocation costs, the rollover of capital gain from qualified stocks to other qualified stock under DC Code §47-1817.07, the \$40,000 depreciation deduction for QHTCs, and the reduced tax on capital gain from the sale or exchange of a QHTC investment have also been repealed.

The definition of a QHTC has been changed to require at least 10 qualified employees in the District instead of 2. If you are a Qualified High Technology Company (QHTC), you may still be eligible for tax benefits such as tax credits for hiring and costs of retraining certain employees. If you are a QHTC, fill in the QHTC oval on page 1 of the D-20, attach the Certification of Gross Revenue Worksheet from the FR-399 to the D-20. If you are seeking wage and retraining tax credits, file the D-20CR. Complete the QHTC self-certification online at <u>MyTax.DC.gov</u>. A QHTC cannot be a member of a combined group and a QHTC cannot be located in the DC Ballpark TIF area. For other forms, credit worksheets, and further details, see the online Publication FR-399, and DC Code §47-1817.01, et seq.

#### FR-1500 Ballpark Fee

If you have \$5 million or more in annual DC Gross Receipts, you must file and pay the ballpark fee, with Form FR-1500, electronically. For details, visit <u>MyTax.DC.gov</u>.

**Note:** Each member of a combined group is responsible for filing and paying its own ballpark fee.

#### **Combined Reporting**

The District of Columbia no longer permits consolidated filing for tax years beginning after December 31, 2010. For tax years beginning after December 31, 2010, a corporation or unincorporated business entity subject to tax in the District of Columbia, engaged in a unitary business with one or more corporations or unincorporated business entities, is required to file a combined report pursuant to DC Official Code §47-1805.02a.

Combined reporting is a tax reporting method where all of the members of a unitary group are required to determine their net income based on the activities of the unitary group as a whole. Unitary group members will calculate their taxable net income derived from the unitary business as its apportioned share of the income or loss of the combined group engaged in the unitary business.

A "Unitary business" means a single economic enterprise that is made up either of separate parts of a single business entity or of a commonly owned or controlled group of business entities that are sufficiently interdependent, integrated, and interrelated through their activities so as to provide synergy and mutual benefit that produces a sharing or exchange of value among them and a significant flow of value to the separate parts.

If you are filing a combined report, enter the designated agent information and fill in the 'if Combined Report' oval on page 1 of the return. In addition, attach all applicable Federal Schedules and Forms.

The combined reporting regulations are contained in DC Municipal Regulations (DCMR) Title 9, Taxation and Assessments, §§156 through 176. Instructions and Schedules for combined reporting are located at <u>DC Tax Forms/Publications</u>.

#### When are your taxes due?

Non-exempt organizations must file their return and pay any tax due by:

- Calendar year filer April 15, 2025; or
- Fiscal year filer the 15th day of the 4th month after the tax year closes.

<u>Exempt organizations</u> must file their return by the 15th day of the 5th month after the end of their tax year. An organization recognized as a tax-exempt entity by the Internal Revenue Service is not automatically recognized as a tax-exempt entity under the laws of the District of Columbia. You must file an Application for Exemption (FR-164) with the DC Office of Tax and Revenue and be approved.

If the due date falls on a Saturday, Sunday or legal holiday, the return is due the next business day.

#### **Taxable year**

Enter the tax period ending date on page 1 of the D-20. It can be either a calendar year or a fiscal year. You must receive OTR approval to change your taxable year. Combined report filers shall use the designated agent's tax year.

#### Filing your return

#### By Modernized e-File (MeF)

MeF offers most DC Corporate taxpayers a full federal/state electronic filing program. There are three ways for taxpayers to file their federal and District returns together electronically:

- 1. Through an authorized software provider listed on the Internal Revenue Service (IRS) website;
- 2. Through a tax practitioner who is an authorized e-File provider; or
- 3. Through a commercial online filing service. This allows taxpayers to transmit their DC and federal returns from their PC for a fee.

Corporate taxpayers may file the D-20ES, Declaration of Estimated Franchise Tax for Corporations, or the FR-120, Extension of Time to File a DC Corporation Franchise Tax Return. These forms can also be found at <u>DC Tax Forms/Publications</u>.

#### **Substitute forms**

You may file your DC Corporation Franchise Tax Return using a computer-generated substitute form, provided the form is approved in advance by the Office of Tax and Revenue (OTR). The fact that a software package is available for retail purchase does not mean that the substitute form has been approved for use. Call or check with the software developer to determine if its form is approved by OTR.

#### By mail

If mailing a return with a <u>payment</u>, make the check or money order (US dollars) payable to the DC Treasurer. Write your Taxpayer Identification Number (TIN), daytime telephone number, "2024," and "D-20" on the payment. Staple your payment to the voucher Form D-20P. Do not attach the D-20P and payment to the D-20 return. Send your return and payment to: Office of Tax and Revenue PO Box 96166 Washington, DC 20090-6166

 If mailing a <u>no payment due or refund</u> return, send the return to: Office of Tax and Revenue PO Box 96148 Washington, DC 20090-6148

Mailing labels for these two post office boxes are found on the back flap of the return envelope included in this booklet.

# Send in your original DC return with any schedules, not a copy. Fold your return once. Be sure to keep a copy for your records.

#### **Payment options**

Refer to the <u>Electronic Funds Transfer (EFT)</u> Payment Guide available on the DC website for instructions for electronic payments.

Payment options are as follows:

- ACH Debit. There is no fee. Taxpayers' bank routing and account numbers are stored within their online account. This account can be used to pay any existing liability. The taxpayer gives OTR the right to debit the money from their bank account. Foreign bank accounts cannot be used for business ACH Debit.
- Credit/Debit Card. The taxpayer may pay the amount owed using Visa®, MasterCard®, Discover® or American Express®. The taxpayer will be charged a fee that is paid directly to the District's credit card service provider. Payment is effective on the day it is charged.

• ACH Credit. ACH credit is for business taxpayers only. There is no fee charged by OTR, but the taxpayer's bank may charge a fee. The taxpayer directly credits OTR's bank account. A taxpayer does not need to be registered to use this payment type, and does not need access to the website.

Note: When making ACH Credit payments through your bank, please use the correct tax type code (00250) and tax period ending date (YYMMDD).

• Check or money order. Include a check or money order (US dollars), payable to the DC Treasurer, with your completed return. Write your TIN, daytime telephone number, "2024," and "D-20" on the check or money order. Attach your payment to the Form D-20P Payment Voucher provided in this booklet. Mail the D-20P with, but not attached to the D-20 tax return, to:

> Office of Tax and Revenue PO Box 96166 Washington, DC 20090-6166

Note: International ACH Transaction (IAT). The District does not International ACH Transactions ("IATs") support for payments or direct deposit refunds that are remitted to or received from a financial institution outside the territorial jurisdiction of the United States. (The territorial jurisdiction of the United States includes the District of Columbia, US territories, US military bases, and US embassies in foreign countries.) A foreign address is not an indicator of whether the payment or refund is an IAT. Please refer to the IAT section in the District of Columbia's Electronic Funds Transfer (EFT) Payment Guide for more information.

#### **Dishonored Payments**

Make sure your check or electronic payment will clear. You will be charged a \$65 fee if your check or electronic payment is not honored by your financial institution and returned to OTR.

#### **Penalties and interest**

OTR will charge -

- A penalty of 5% per month if you fail to file a return or pay any tax due on time. The penalty is computed on the unpaid tax for each month or fraction of a month that the return is not filed or the tax is not paid. It may not exceed an additional amount equal to 25% of the tax due;
- A 20% penalty on the portion of an underpayment of taxes if attributable to negligence. Negligence is failure to make a reasonable attempt to comply with the law or to exercise ordinary and reasonable care in preparing tax returns without the intent to defraud. One indication of negligence is failure to keep adequate books and records;
- Interest of 10% per year, compounded daily, on a late payment;
- A one-time fee to cover internal collection efforts on any unpaid balance. The collection fee assessed is 10% of the tax balance due after 90 days. Payment received by OTR on accounts subject to a collection fee are applied first to the collection fee, then to penalty, interest and tax owed;
- A civil fraud penalty of 75% of the underpayment which is attributable to fraud (see DC Code §47-4212).

#### **Special circumstances**

Office of Tax and Revenue (OTR) rulings:

All rulings issued prior to December 31, 2002 were revoked. Taxpayers cannot rely on these rulings unless they were resubmitted to the OTR for review, and if approved, reissued. Direct any ruling questions to OTR, General Counsel at (202) 442-6500.

#### Special Rules on depreciation and business expenses

For federal tax purposes, businesses may deduct bonus depreciation and additional IRC §179 expenses. DC does not allow the bonus depreciation deduction nor any additional IRC §179 expenses. Do not claim the 30, 50, or 100 percent federal bonus depreciation deduction or the additional IRC §179 expenses on your DC return. DC limits the IRC §179 expense deductions to \$25,000. The up to \$40,000 depreciation deduction for QHTCs has been repealed.

**DC does not allow NOL carrybacks.** Therefore, you may not claim a NOL carryback for DC tax purposes.

#### Discharge of indebtedness

The District has decoupled from the section of the American Recovery and Reinvestment Act of 2009 which allows exclusion and deferral from gross income of a discharge of indebtedness. For District tax purposes, a discharge of indebtedness results in income that is includible in gross income. However, forgiveness of small business loans awarded due to section 1106 of the Coronavirus Aid, Relief, and Economic Security Act are excluded from gross income.

#### **DC Ballpark TIF Area**

If a business entity claiming to be a QHTC is located in the DC Ballpark TIF Area as specified in DC Code §2-1217.12, fill in the 'if QHTC located in DC Ballpark TIF Area' oval on page 1 of the D-20. A business entity located in the DC Ballpark TIF Area cannot receive QHTC tax benefits, and must complete the D-20 form and schedules the same as a corporation that is not a QHTC.

#### 52-53 Week Filer

If you are recognized as a 52-53 week filer with the IRS, fill in the '52-53 week filer' oval on page 1 of the D-20. Attach the statement filed with the IRS that describes your accounting period.

#### **Exclusion of Certain Grants From District Gross Income**

Pursuant to DC Code § 47-1803.02, the following grants are excluded from District gross income:

• Small business loans awarded and subsequently forgiven under § 7A of the Small Business Act (15 U.S.C. § 636m);

• Public health emergency grants authorized pursuant to section 16(m)(1) of the Advisory Neighborhood Commissions Act of 1975, effective March 26, 1976 (D.C. Law1-58; D.C. Official Code §1-309.13(m)(1);

• Lump-sum payments received by individuals from the Early

Educator Pay Parity Program pursuant to DC Code §1-325.431;

• Rebates issued by the Mayor pursuant to the Automated External Defibrillator Incentive Program;

• Grants awarded by the Mayor under the COVID-19 Hotel Recovery Grant Program of 2021;

• The following grants awarded by the Office of the Deputy Mayor for Planning and Economic Development (DMPED);

(i) Grants awarded to Check It Enterprises under § 1-328.4(h)(1)(A);

(ii) Small business grants awarded under § 1-328.04(1);

(iii) Grants to DC Center for the LGBT Community awarded under § 1-328.04(m);

- (iv) Large company grants awarded under § 1-328.04(n);
- (v) Local food access grants awarded under § 1-328.04(o);
- (vi) Guaranteed income pilot program grants awarded under § 1-328.04(p);

(vii) Grants awarded to Community Development Financial Institutions or Minority Depository Institutions awarded under § 1-328.04(q);

(viii) Equity growth impact grants awarded under  $\$  1-328.04(r);

(ix) Great Streets program grants awarded under  $\$  1-328.04(s);

(x) Bridge Fund recovery and special event support grants awarded under § 1-328.04(t);

(xi) Small and medium business recovery and growth program grants awarded under § 1-328.04(u);

(xii) Equity impact enterprise commercial property acquisition grants awarded under § 1-328.04(v);

(xiii) Grants awarded to housing providers under DC Code  $\$  1-328.04(w); and

(xiv) Central Business District grants awarded under DC Code 1-328.04(x).

The following grants awarded by the Department of Energy & Environment;
 (I) Funding received pursuant to the Solar for All Program

established by DC Code § 8-1774.16; and (II)Sustainable Energy Trust Fund grants awarded pursuant to DC Code § 8-1774.10(c)(22).

The amount received by businesses and individuals pursuant to these grants may be subject to federal income tax and included in federal gross income. For Form D-20 Corporation Franchise Tax Return: Do not include the amount of the grant on Line 10 of Form D-20. This is the line where you would report the amount of the applicable grant if it was taxable by the District. Therefore, Line 10 on your Form D-20 will be different from Line 10 of federal Form 1120. Report the difference between Line 10 of your federal Form 1120, and Line 10 of your D-20, on Schedule E Line 9 of Form D-20. Submit the 1099G showing the amount of the grant.

#### **Getting started**

To complete the paper Form D-20, in general you will need:

- Copies of your completed 2024 federal forms and supporting schedules, as applicable (1120, 1120S, 4797, 4562, etc.)
- A pen with black ink
- A calculator

Not all line items will apply. Fill in only those that do apply. If an amount is zero, make no entry, leave the line blank.

All entries on the return and attachments are whole dollar amounts only. Do not enter cents. Round cents to the nearest dollar. *Examples:* \$10,500.50 rounds to \$10,501

\$10,500.49 rounds to \$10,500

#### Taxpayer Identification Number(s) (TIN)

You must have a TIN, whether it is a Federal Employer Identification Number (FEIN), Social Security Number (SSN) or Individual Taxpayer Identification Number (ITIN).

- An FEIN is a valid number issued by the Internal Revenue Service. To apply for an FEIN, get Form SS-4, Application for Employer Identification Number, or get this form online at <u>www.irs.gov/businesses</u>. You may also get this form by calling 1-800-TAX-FORM (1-800-829-3676).
- An SSN is a valid number issued by the Social Security Administration (SSA) of the United States Government. To apply for an SSN, get Form SS-5, Application for a Social Security Card, from your local SSA office or online at <u>www.ssa.gov</u>. You may also get this form by calling 1-800-772-1213.
- An ITIN, Individual Taxpayer Identification Number, is a valid number issued by the IRS. The IRS issues ITINs to individuals who are required to have a U.S. taxpayer identification number but who do not have, and are not eligible to obtain, an SSN from the SSA. ITINs do not serve any purpose other than federal and state tax reporting.

#### Preparer Tax Identification Number (PTIN)

• A PTIN, Preparer Tax Identification Number, is an identification number issued by the IRS. All paid tax preparers must use their PTIN on tax returns or claims for refund.

#### Tax rate and minimum tax

The tax rate is 8.25% on your 'district taxable income' on Line 36. The minimum tax is \$250 if your DC gross receipts are \$1 million or less. It is \$1,000 if your DC gross receipts are greater than \$1 million, even if you have a loss.

#### Incomplete forms will delay processing

Complete all items on the D-20 and all applicable schedules including combined schedules, otherwise OTR will send the return back to you for completion and resubmission.

#### Help us identify your forms and attachments

Write your Taxpayer Identification Number (TIN), tax form number, tax period, business name and address on any statements submitted with the return or filed separately. The TIN is used for tax administration purposes only.

Failure to use the business or trade name that you used when registering with the DC Office of Tax and Revenue will cause processing delays with returns and/or payments.

All D-20 filers must pay and submit pages 1-6, Schedule UB, Schedule SR, and D-2220, if applicable. All other attachments must be on a USB flash drive. The flash drive should include a copy of the entire return and indicate on the flash drive the taxpayer identification number, tax year and tax type. Images on the flash drive must be in PDF format.

#### **QHTC Filers**

In addition to the above, the Certification of Gross Revenue Worksheet, and the D-20CR (if applicable) must be attached to the return and on the flash drive.

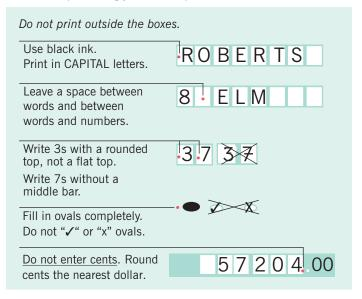
#### Combined Reporting Filers

If you are filing a combined report, the name and TIN of the business stated on the face of the return must be the same as the designated agent. Do not enter the name and TIN of a member on page 1 of the return that is not the designated agent for the group. Shade the

fill in if Combined Report' oval on page 1 of the return. Complete and submit Combined Reporting Schedules 1A, 1B, 2A, and 2B, along with the Combined Group Members' Schedule, and the Worldwide Combined Reporting Election Form, if applicable. In addition, attach Federal Schedules J, M, M-3, Federal UTP, if applicable and Federal Forms 851, 5471, 5472, 8833, 8868, 8886, 8975 (including Schedule A), 8992, 8993, Schedule K-2 and K-3 if applicable.

#### **Filling out the form**

To aid us in processing your return, please follow these rules:



#### **Personal information**

Complete the personal information as instructed using CAPITAL letters and black ink. Use one block per letter, including using a space between address fields. Please write clearly; not writing clearly can delay processing your return.

#### **Assembling your D-20 return**

- Do not staple or otherwise damage the Bar Code located in the upper right hand corner of this form and the schedule(s) being attached;
- Do not cross out the tax year on the 2024 return. If you are not filing a 2024 D-20 Corporation Franchise Tax Return, do not use this booklet. Request a booklet for the specific year you are filing by calling our Forms Center at (202) 727-4829, or visit the Customer Service Center at 1101 4th Street, SW, 2nd floor, Washington, DC 20024. You also may visit our website at <u>DC Tax Forms/Publications</u> for prior year corporation franchise tax returns.
- Attach any other supporting forms or schedules as applicable:
  - o Schedule UB Business Credits
  - o Schedule SR Small Retailer Property Tax Relief Credit
  - o Worldwide Combined Reporting Election Form
  - o Combined Group Members' Schedule
  - o Combined Reporting Schedules 1A, 1B, 2A, and 2B
  - o Federal Forms 851, 5471, 5472, 8833, 8868, 8886, and 8975 (including Schedule A)
  - o Federal Forms 8992 (including Schedules A, B), 8993, Federal K-2, and K-3
  - o Federal Schedules J, M and M-3
  - o Federal UTP
  - o DC LIHTC form D-8609
  - o Any other forms or schedules necessary to process the return.
- Staple check or money order (US dollars) to the D-20P, Payment Voucher.
- Use the appropriate mailing label on the back flap of the return envelope.

#### **Third Party Designee**

If you want to authorize another person to discuss your 2024 tax return with OTR, fill-in the oval in the Third Party Designee block on page 2 of the D-20 and enter the designee's name and phone number. If you want to authorize your paid preparer, enter 'preparer' in the 'third party designee' block.

Filling in the oval gives the designee authorization to:

- Give OTR any information missing from your return;
- Contact OTR for information about processing your return and the status of any refund or payment; and
- Request, receive and/or respond to OTR notices related to your return.

The authorization does not:

- Give the designee the right to receive your refund;
- Bind you to any additional tax liability related to your return; or
- Give them the right to otherwise represent you before OTR.

This authorization automatically ends on April 15, 2026 (without regard to extensions).

#### **Signature and verification**

An authorized officer or designated agent of the corporation must sign and date the return. A receiver, trustee, or assignee must sign any return that they are required to file for the corporation. Any person who prepared the return for compensation must also sign, date and provide the necessary identification number. If a firm or corporation prepares a return, it should be signed in the name of the entity. The signature requirement does not apply when a taxpayer's regular employee prepares the return. Please review the tax return before you allow a paid preparer to issue a return on your behalf.

#### **Email address**

Enter the email address of the person authorized to discuss your 2024 tax return with OTR. This can be the taxpayer, the third party designee, or the paid preparer if you have filled in the oval authorizing the paid preparer to discuss this return with OTR.

#### **Explanation of terms**

#### **Business income**

This is income from transactions and activities occurring in the regular course of trade or business. It includes income from tangible and intangible property if the acquisition, management and disposition of the property are part of the taxpayer's regular trade or business operations. Income of any type — manufacturing income, compensation for services, sales income, interest, dividends, rents, royalties, gains, operating and non-operating income from any class or from any source — is business income if it is from transactions and activities occurring in the regular course of a trade or business. Whether income is business or non-business depends on the underlying transactions and activities — the elements of a particular trade or business. In general, transactions and activities that depend on or contribute to the operation of your enterprise constitute your trade or business.

#### **Commercial domicile**

The principal place from which you direct or manage your trade or business.

#### Compensation

Wages, salaries, commissions and other forms of remuneration paid or accrued to employees for personal services.

#### **Non-business income**

All income except business income.

#### **Transportation company**

Any business engaged in transporting persons, goods, or property of others for hire.

#### Sales

All gross receipts which are not required to be allocated.

#### **Taxable in another state**

For purposes of allocating and apportioning income among DC and another jurisdiction, you must be subject in that jurisdiction to:

- a net income tax;
- a franchise tax measured by net income;
- a franchise tax for the privilege of doing business;
- a corporate stock tax; or
- that state has the jurisdiction to subject the taxpayer to a net income tax regardless of whether in fact, the state does or does not.

#### **Specific Instructions**

#### **Negative amounts**

If you enter a negative amount on a line, fill in the oval to the left of the entry where it states: 'Fill in if minus.' Do not enter a minus sign or parenthesis. Also, do not enter a negative number on a line that does not have a "Fill in if minus" indicator.

#### Allocation and apportionment required

You must complete Schedule F even if your operation is 100% in the District. Any corporation carrying on a trade or business in DC and another jurisdiction(s) must apportion its business income among DC and the other jurisdiction(s).

Apportion DC net income from trade or business activities using the appropriate apportionment factor. See D-20, page 4, Schedule F.

**Note:** When using the D-20 to file a combined report, do not use or fill out Schedule F on page 4 to derive the apportionment factor for the combined group. Leave Schedule F blank. Use Combined Reporting Schedule 2A instead. Likewise, when each individual member derives its individual apportionment factor, do not use Schedule F. Individual members should use Combined Reporting Schedule 2B instead to derive their apportionment factor.

#### **Non-business income**

All non-business income must be allocated.

#### **Allocating to DC**

Allocate to DC items of non-business income from sources in DC. The following gains and losses from sales or other dispositions are allocated to DC:

- Real property located in DC (other than realty used in the trade or business whether held for sale or otherwise);
- Tangible personal property (other than any tangible personal property used in the trade or business whether held for sale or otherwise) if:
  - The property had a situs in DC at the time of sale; or
  - Your principal place of business is in DC and you are not taxable in the situs state; and
- Intangible personal property (other than intangible personal property of any kind used in the trade or business whether held for sale or otherwise) is allocable to DC if the taxpayer's principal place of business is in DC.

Allocate to DC net rents and royalties from real property located in DC.

Allocate to DC any non-business interest and dividends from sources in DC unless specifically excluded from tax and/or subject to apportionment as business income.

Allocate to DC non-business rents and royalties from patents, copyrights, trademarks, service marks, secret processes and formulas, franchises and other like property (if not used in the trade or business). These royalties are allocated according to the patent's location or use, or where the copyrighted material is published or used. If DC is the principal place of business of a corporate entity, not subject to tax anywhere else, then the rent or royalty income is allocable to DC. Income from the sale of tangible personal property to the United States Government by a corporation that has its principal place of business outside DC is income from DC sources if the property is delivered from outside DC for use in DC.

All other non-business income derived from sources in DC is allocable to DC.

Where income is allocable among DC <u>and other jurisdictions</u> allocate all expenses, losses and other deductions incurred in the production of the income in the same way. Losses incurred in the production of non-business income are allowable only if profits from the transaction would be taxable.

#### **Gross Income**

**NOTE:** When OTR requests that a statement be attached, the statement should show the source of the amount and detailed explanation of the items making up the entry.

#### **Amended returns**

You must use the D-20 tax form of the year you are amending. Fill in the 'Amended Return' oval on Page 1 of the D-20 and complete the 'Tax Year Ending' box. Attach a detailed statement of the adjustment(s) and the amount of any refund received.

If the Internal Revenue Service (IRS) adjusts your federal return or if you file an amended federal return, you must file an amended DC return within 90 days of the IRS notice. If the federal adjustment makes you eligible for a DC tax refund, you must file for the DC refund within 180 days of the adjustment or filing the amended return.

Mail the amended return and any additional attachments to: Office of Tax and Revenue PO Box 96166 Washington, DC 20090-6166

#### **Final return**

If you are not required to continue filing a return due to the ending of business operations, shade the 'fill in if final return' oval on the return. OTR will then cancel your corporate tax filing requirement. Do not use this oval to indicate the return is the final for the period being reported.

#### D-20, page 1, line-by-line

#### Line 1 Gross receipts, minus returns and allowances

Enter the total gross receipts from sales and operations, minus returns and allowances.

#### Line 2 Cost of goods sold and/or operations

Enter the figure from D-20, Schedule A, Line 7. If the production, manufacture, purchase, or sale of merchandise is an incomedetermining factor in the trade or business, you must take inventories of merchandise at the start and end of the tax year. You may value them at cost or market value, whichever is lower; or by another IRS-approved method. You must continue to use the method you choose until you get permission from OTR to change. If the inventories are not consistent with the balance sheet figures, attach a statement explaining any differences.

Cost of operations (where inventories are not an income-determining factor): If the amount entered on Line 2 includes an amount associated with the cost of operations, attach a detailed statement showing: (1) salaries and wages; and (2) other costs.

#### Line 3 Gross profit from sales and/or operations

Enter the result of Line 1 minus Line 2.

#### **Line 4 Dividends**

Enter the total of all dividends reported on D-20, page 3, Schedule B with a detailed itemized listing of the source, amounts and description. Do not include Subpart F income (as defined in IRC §952); and dividends from wholly-owned subsidiaries. Include on Line 29(a) all dividends from sources outside DC that are not trade or business income. Dividends received by corporations, financial institutions, or investment firms are business income not subject to allocation. Do not include dividends paid on securities issued by the United States or its instrumentalities, if it is non-business income.

Dividends received from the following corporations with their principal place of business in DC are non-business income:

- Corporations subject to this franchise tax;
- Insurance corporations, including bonding companies and real estate title insurance companies; and
- Banks, if the bank dividends were paid to a bank-holding company.

**Note:** The District has not decoupled from the requirement to report Global Intangible Low-Taxed Income (GILTI). However, the deduction allowed under IRC § 250 is not allowed by the District. Therefore the GILTI income without IRC § 250 deduction must be reported for District taxation.

#### Line 5 Interest

Enter all the interest which the corporation received or is credited with during the tax year, including interest paid on obligations of a State, Territory of the United States, or any of their political subdivisions, except those of DC.

Exclude any interest income on obligations or securities issued by the United States or its instrumentalities which is included in income for federal tax purposes.

Interest received by a corporation not engaged in a trade or business in DC is not considered income from DC sources if it is from one of the following organizations with a principal place of business in DC:

- Corporations subject to this franchise tax;
- Insurance corporations, including bonding companies and real estate title insurance companies; and
- Banks, if the bank interest was paid to a bank-holding company.

Report this non-business interest income on Line 29(a). When interest income is related to trade or business activity, carried on or engaged in, in DC enter it on Line 5; do not enter it on Line 29(a). Attach a statement providing the detailed description and amount.

#### Line 6 Gross rental income

Enter from D-20, page 5, Schedule I the gross rental income received from real or personal property rental. Enter expenses such as repairs, interest, taxes and depreciation on the Schedule I. Enter rental income related to a trade or business on Line 6; do not enter it on Line 29(a).

**Note:** DC does not allow the additional bonus depreciation allowed under federal law and limits the additional IRC §179 expenses. If you claimed bonus depreciation on your federal return, adjust the depreciation you claim on the D-20 by that amount. Attach a computation showing that your DC claimed depreciation does not include the federal bonus depreciation and that the basis of the depreciated property for DC tax purposes has not been reduced by the additional federal bonus depreciation amount. DC allows a maximum of \$25,000 in IRC §179 expenses. If you claimed these additional expenses on your federal return, reduce such expenses taken on your D-20 by that additional amount.

#### **Line 7 Gross royalties**

Report royalty income and related expenses on the D-20 in the same manner and detail as rental income and rental expenses. Royalties from patents you developed from the licensing of processes or a trade name and sales of know-how are business income.

#### Line 8(a) Net capital gain (loss)

Capital gains or losses are treated by DC in the same manner as they are for federal corporation income tax purposes. (See detailed instructions on federal Schedule D, Form 1120, U.S. Corporation Income Tax Return.) IRC §1231 gains are business income.

**Note:** Since the federal bonus depreciation is not allowed for DC tax purposes, recalculate the capital gain/loss you reported on your federal return without taking into account the additional federal bonus depreciation. Attach a statement showing the adjustment.

**Note:** Depreciation recapture is considered ordinary income and is to be reported on the D-20.

**Line 8(b) Ordinary gain (loss)** from Part II, Federal Form 4797 Enter the total ordinary gain (or loss) from federal Form 4797 Sales of Business Property. Attach a copy of your Form 4797 to the D-20.

## Line 9 Capital gains deferred on federal return due to investment in a federal Qualified Opportunity Fund

If you have capital gains deferred on your federal return due to an investment in a federal Qualified Opportunity Fund, enter the amount of the deferment on Line 9.

#### Line 10 Other Income (loss)

Enter the total income not reported elsewhere on the return; attach a detailed statement. Enter any International Banking Facility income on Lines 10 and 29(a); attach a detailed statement listing the source of this income. Do not enter other income related to a trade or business on Line 29(a); enter it on Line 10. Attach a statement.

#### Line 11 Total gross income

Enter the total of Lines 3 - 10.

### **Deductions**

#### **Line 12 Compensation of officers**

Enter the total compensation for all officers shown on D-20, page 3, Schedule C. Include compensation for services rendered in any capacity, other than salaries connected with the production of income from U.S. Treasury securities included on Line 29(b). The District conforms to the IRS compensation limitation of officers.

#### Line 13 Salaries and wages

Enter all salaries and wages not deducted elsewhere on the return,

except salaries connected with the production of income from U.S. Treasury securities. Also, do not include wages connected with computing the Economic Development Zone incentives credit, QHTC wage credit, and Bone Marrow Credit.

#### **Line 14 Repairs**

Enter the cost of incidental repairs, including labor, supplies and other items that do not add to the value of, or appreciably prolong, the property's life. You may charge a capital account for new buildings, machinery, equipment and/or permanent improvements or betterments that increase the value or appreciably prolong the life of the property.

#### Line 15 Bad debts

Report bad debts in the same manner as you report them for federal tax purposes. Attach a copy of any information you submitted with your federal return.

#### Line 16 Rent

Enter rent paid or accrued for business property in which you have no equity. If property is leased from an affiliated corporation, or from one of the stockholders, attach a statement giving the lessor's name and address, rent paid and a description of the property.

#### Line 17 Taxes

Enter taxes reported on D-20, page 3, Schedule D. Note: Taxes reported on your federal Form 1120 must be reported on Schedule D. Do not deduct these taxes:

- Income and excess profit taxes;
- DC franchise tax; and
- Taxes assessed for local benefits of a kind tending to increase the value of the property assessed.

#### **Payments to related parties**

(Lines 18 and 23). DC legislation allows the deduction of certain interest and intangible expenses, including royalty expenses paid directly or indirectly to related parties if:

- the principal purpose of the payment was not the avoidance of tax;
- the payments were made at arm's length; and
- the related party paid income tax equal to or greater than 4.5% of the amount of interest or intangible expense in another jurisdiction.

You are allowed ordinary and necessary deductions if the income they are related to is subject to the DC corporation franchise tax and subject to IRC limitations either directly or through the inclusion of this income in the determination of the DC apportionment factor.

#### Line 18(a) Interest

Enter interest paid or accrued on business debt. Apply any federal limitation under IRC 163(j) to this deduction. If any interest income is not taxable, then the related interest expense is not deductible.

#### Line 18(b) Minus nondeductible payments to related entities

Subtract the nondeductible payments made to related parties. Refer to Payments to Related Parties instructions.

#### Line 19 Contributions and/or gifts

Enter contributions and/or gifts made in the tax year if no portion of them benefits any private stockholder or individual. The total amount claimed cannot be more than 15% of net income (Line 28) computed without regard to any deduction for contributions. Attach a statement with detailed information about contributions and gifts. Contribution and gift carry-overs are not allowed. 12

**Note:** A charitable expense incurred by a member of a combined group shall, to the extent allowable as a deduction pursuant to IRC §170 (1986), be subtracted first from the business income of the combined group, subject to the income limitations of that section applied to the entire business income of the group. Any remaining amount shall then be treated as a nonbusiness expense allocable to the member that incurred the expense, subject to the income limitations of that section applied to the nonbusiness income of that specific member.

#### **Line 20 Amortization**

Enter the amortization amount from your federal Form 4562 (or 4562FY), Depreciation and Amortization and attach a copy.

#### Line 21 Depreciation

Enter the depreciation amount from your federal Form 4562 subject to limits described herein on page 7 and in the note below.\* The depreciation allowance does not apply to inventories, stock-intrade, or land. Use the same depreciation method on your DC return as that used on your federal return. Attach a copy of your Form 4562.

\*Note: If you claimed the additional federal bonus depreciation amount and/or the additional IRC §179 expenses above \$25,000 on your federal return, do not claim them on your D-20. In addition, do not reduce the basis of the depreciable property for DC tax purposes by the additional write off and/or federal bonus depreciation. Attach a statement showing your write off and/or of the depreciation amount. The \$40,000 write off for QHTC has been repealed.

#### Line 22 Depletion

Enter the depletion amount shown on your federal form. Attach an explanation of how you determined the depletion allowance.

#### Line 23(a) Royalty payments

Royalty payments are deductible only if paid to unrelated entities. See DC Code 47-1803.03(d)(7)(D)(v) for the definition of <u>related entity</u>. See DC Code 47-1803.03(d)(7)(B) for the <u>limited exceptions</u> to the general disallowance of such payments.

#### Line 23(b) Minus nondeductible payments to related entities

If you are the recipient of a related entity's royalty payments and you are filing a return and paying tax on these payments in the District, see the instructions for Line 26 to determine whether you can deduct any of the payment amount from your income.

#### D-20, page 2, line-by-line

#### Line 24 Pension, profit-sharing plans

Enter the contributions made to employees' pension, profit-sharing, stock bonus and annuity plans. These are deductible to the same extent as they are on your federal return.

## Line 25 Capital gains deferred due to DC approved investment in a DC Qualified Opportunity Fund

If you have capital gains deferred due to an investment in a DC approved Qualified Opportunity Fund, enter the amount on Line 25, provided this amount is also included in Line 9 of the D-20 return.

#### **Line 26 Other deductions**

Enter advertising and other allowable deductions connected with the business of income production, subject to the DC corporation franchise tax. Enter deductions connected directly and indirectly with non-business income production, as well as International Banking Facility deductions, on Line 29(b). If you are the recipient of royalty, interest or

other intangible payments from a related entity that has not deducted the payment amounts on their return and you are filing a return and paying tax on these payments in the District, enter expenses related to this income on Line 26.

#### **Line 27 Total deductions**

Enter the total of Lines 12-26.

#### Line 28 Net income

Subtract Line 27 from Line 11; enter the amount on Line 28.

#### Line 29(a) Non-business income

Enter non-business income on Line 29(a).

#### Line 29(b) Expense related to non-business income

Enter expenses related to non-business income. Include expenses related to the purchase or production of income from U.S. Treasury securities. Attach a detailed explanation of income and expenses allocation.

#### Line 30 Net income subject to apportionment

Subtract Line 29(c) from Line 28 and enter the result on Line 30.

#### Line 31 DC apportionment factor

Enter the apportionment factor from Form D-20, Schedule F, column 3, Line 5. If the return is a Combined Report, enter the apportionment factor from Combined Reporting Schedule 2A, column 3, Line 9.

#### Line 32 Net income from trade or business apportioned to DC

Multiply Line 30 amount by Line 31 apportionment factor.

#### Line 33 Other income/deductions attributable to DC

Enter the Line 29(c) income/deduction attributable to the District.

**Note:** If you are a partner in a partnership that filed an unincorporated business franchise tax return and claimed a deduction for the salary allowance, you must add the post-apportioned distributive share of the unincorporated business salary allowance attributable to the partner under DC Code §47-1803.03(a)(11), and the unincorporated business exemption amount attributable to the partner under DC Code §47-1808.04, on Line 33 of the D-20. If filing a combined report, this amount will be reflected as an addition under the partner's column on Line 33 of Schedules 1A and 1B of the combined report. Also you must include a statement to reflect the specific amounts for each of following items:

- portion of Line 29(c) attributable to DC;
- portion of unincorporated business salary allowance attributable to DC;
- portion of unincorporated business exemption attributable to DC.

## Line 34 Total taxable income before apportioned NOL deduction

Line 32 plus or minus Line 33.

**Line 35 Apportioned NOL deduction** (for year 2000 and later) Enter any DC apportioned net operating loss carry-forward occurring in the year 2000 or later. Deductions for losses occurring in the tax years 2018 and later are limited to 80% of District taxable income computed without regard to the deduction. Forms for claiming the NOL for tax years 2000 and later are provided in this booklet. Complete the NOL deduction forms and submit with this return.

#### Line 36 Total DC taxable income

Enter the result of subtracting Line 35 from Line 34. If a loss, fill in the oval.

#### Line 37 Tax

Calculate the tax by multiplying any positive amount on Line 36 (Total DC taxable income) by .0825. Enter the result on Line 37.

#### Line 38 Minus nonrefundable credits

Subtract the nonrefundable credits entered from Schedule UB, Line 9. Employers who hire at least 10 DC residents after January 1, 2010, and continue to employ such DC employees for at least one year for any business project that encourages, promotes and stimulates economic development in key economic sectors, may qualify for an annual job growth tax credit. See instructions for Schedule UB Business Credits on page 15.

#### Line 39 Total DC gross receipts

From Line 4 of (MTLGR) worksheet.

#### Line 40 Net tax

Line 37 minus Line 38. Enter the result on Line 40, except:

- 1. If Line 39 is less than or equal to \$1M and Line 40 is less than \$250, enter \$250;
- 2. If Line 39 is greater than \$1M and Line 40 is less than \$1,000, enter \$1,000.

#### Line 41 Payments and refundable credits

Enter on Line 41(c) the total amount of estimated franchise tax payments made in 2024, including any credit carryforward brought forward from a prior year. Attach an explanation of detailed payments to the return.

Note: The credits cannot be shared among combined group members.

## Line 42 If this is an amended 2024 return, enter refund requested with original return.

#### Line 43 Total payments and credits.

Add Lines 41(a) through 41(d). Do not include Line 42.

#### Line 44 Estimated tax interest

If you are filing Form D-2220, Underpayment of Estimated Franchise Tax by Businesses, with your D-20 return, fill in the oval and enter the amount on Line 44. Attach the D-2220 to the return.

#### Line 45 Total Amount Due

If Line 43 is smaller than the total of Lines 40 and 44, enter the amount due.

#### Line 46 Overpayment

If Line 43 is larger than the total of Lines 40 and 44, enter the amount overpaid.

#### Line 47 Amount to be applied to 2025 estimated franchise tax

#### Line 48 Amount to be refunded

Subtract Line 47 amount from Line 46 amount and enter the result on Line 48.

## Form D-20 schedules

## Schedule E – Reconciliation of the net income reported on Federal and DC Returns

Complete this schedule, and attach statement(s) to provide details and explain any differences between the net income reported on your federal return and that reported on your D-20.

#### Schedule F – DC apportionment factor

All businesses other than financial institutions engaging in a trade or business both in and outside DC must use the single sales factor formula to apportion their business income. Businesses domiciled in DC and not subject to tax elsewhere must report 100% of their net business income as DC income and allocate 100% of their nonbusiness income to DC. Businesses carrying on a trade or business in DC and in other jurisdictions must apportion trade or business income to DC. Multiply the total income by a fraction. The numerator is the taxpayer's total sales in DC during the tax year. The denominator is the taxpayer's total sales everywhere during the tax year. Sales other than sales of tangible personal property shall be apportioned to the District by using the market-based sourcing rules.

Financial institutions must use a two-factor formula, determined by multiplying the financial institution's base (net income for the tax year) by an apportionment fraction. The numerator is the sum of the payroll factor plus the gross income factor; the denominator is 2.

#### Sales factor

- The sales factor for all businesses except financial institutions and transportation companies is a fraction. The numerator is the taxpayer's total sales in DC during the tax year. The denominator is the taxpayer's total sales everywhere during the tax year.
- Financial institutions the sales factor is a fraction. The numerator is the financial institution's gross income in DC during the tax year. The denominator is the financial institution's total gross income during the tax year.
  - A financial institution whose commercial domicile is in DC and which is subject to tax in another jurisdiction includes in the numerator of the DC income factor any income which the other jurisdiction does not require to be included in the numerator of its income factor.
  - If the predominant part of the secured property is or will be located in DC, treat all interest, loan placement fees, discount, net gain and other forms of gross income from each loan, secured primarily by real estate, as located in DC.
  - If the loan originated in DC, treat all interest, loan placement fees, discount and net gain from unsecured loans and loans secured primarily by tangible or intangible personal property, or any resulting interest, as located in DC.
  - For any financial institution whose commercial domicile is in DC, treat income from securities, investments, money market instruments, or any other source not required to be apportioned to outside DC, as located in DC. This income includes, but is not limited to, interest, dividends and net gains.
  - Treat all fees, commissions, service charges and other forms
    of gross income from sales of depository or financial services
    as located in DC if the service is performed in DC. Include
    sales or services performed in two or more tax jurisdictions
    in the numerator of the jurisdiction where the most incomeproducing activity is performed.
    - If the property is located in DC, treat gross income from leases of tangible property as located in DC.
    - If the financial institution's principal office is located in DC, then treat all income (previously described) that is located in a jurisdiction where the financial institution is not subject to tax as being located in DC.

- Transportation companies the sales factor is a fraction: the numerator is the total revenue units the company first received as originating or connecting traffic at a point in DC. Add to this the total of revenue units the company discharged or unloaded at a point in DC, upon termination of the transportation movement or upon transfer to a connecting carrier. The denominator is twice the total revenue units originated everywhere during the tax year. One ton of freight equals one revenue unit; 10 passengers equal one revenue unit. If the company's revenue is predominantly from transporting passengers, you may use the number of passengers loaded and discharged in place of the originating and terminating tonnage.
- Tangible personal property sales, including sales to the U.S. Government, are considered as taking place in DC, regardless of where title is transferred, F.O.B. point, or other sales conditions, if the property:
  - Is delivered or shipped to a purchaser in DC; or
  - Has an ultimate destination in DC, after all transportation (including that of the purchaser's) is complete; or
  - Is delivered or shipped from an office, store, factory, warehouse or other storage place in DC to a purchaser in a jurisdiction outside DC — and you are not taxable in that jurisdiction.

Except for transportation companies, non-tangible personal property sales are considered to take place in DC if the incomeproducing activity or service is performed:

- In DC; or
- The proportion of the income-producing activity or service performed in DC is greater than that performed in any other jurisdiction.

#### Payroll factor

**Financial institutions** — financial institutions must use a two-factor formula, determined by multiplying the financial institution's base (net income for the tax year) by an apportionment fraction. The numerator is the sum of the payroll factor plus the gross income factor; the denominator is 2.

The payroll factor is a fraction: the numerator is the total compensation the financial institution paid to or accrued for persons performing services in DC during the tax year. The denominator is the total compensation the financial institution paid or accrued elsewhere during the tax year. Compensation is paid in DC if it is paid to an employee located or having a regular presence in DC. Any compensation paid to an employee located in a state where the financial institution is not taxable is treated as paid in DC, if the institution's principle office is in DC.

The value of compensation paid or accrued other than cash is its fair market value on the date of the payment or accrual. Do not include in either the numerator or denominator any compensation paid or accrued to employees for personal services rendered in the production of non-business income. Also, do not include payments to independent contractors.

#### General

If your use of the income allocation and apportionment rules results in a tax that does not fairly represent your tax liability on income from your trade or business or from non-business sources in DC, you may petition for, or OTR may require, if reasonable:

- a separate accounting, unless the entity is conducting a unitary business;
- · exclusion of one or more factors;
- inclusion of one or more factors that reflect the extent of your trade or business in DC; or
- use of any other method to effect a fair allocation and apportionment of income.

#### Schedule G - Balance sheets (page 4 of Form D-20)

Submit balance sheets for the start and end of the tax year. Conform them to the corporation's books and records and your federal return. Attach an explanation of any variation. For combined reporting you may submit a separate balance sheet for each member.

#### Schedule H-1 Reconciliation of income (Loss) per Books with income (Loss) per Return and H-2 Analysis of Unappropriated Retained Earnings per Books (page 5 of Form D-20)

Generally, these schedules must conform to the corresponding schedules on the federal form filed for the corporation. Use Schedule H-1 to reconcile the difference between the income (loss) per books with income (loss) per Federal return. Attach statement(s) to provide details.

**NOTE:** If you filed a federal Schedule M-3, Net Income (Loss) Reconciliation for Corporations with Total Assets of \$10 Million or More, with your Form 1120, attach a copy of it to your D-20.

Remember, attach all requested statements to your D-20 return.

**Schedule K** - **Disregarded Entities** (page 6 of Form D-20) Use this schedule to report the name and TIN for any single member limited liability company that is treated as a disregarded entity for District franchise tax purposes, whose income is included in the income reported on this return, and which is doing business in the District.

### Supplemental Information (page 6 of Form D-20)

Provide all the information requested in this schedule.

#### **Combined Group Members' Schedule**

If filing a Combined Report, it is necessary to identify each member of the DC Combined Group subject to the franchise tax. Complete and submit the Combined Group Members' Schedule. Fill in Columns A through F for all members of the group and attach a copy of Federal Forms 851, 5471 and 8975 (including Schedule A). File this schedule each year that a DC Combined Report is filed.

#### **Worldwide Combined Reporting Election Form**

If the Worldwide Combined Reporting Election Form is completed and submitted, ensure the "Fill in if Worldwide" oval is shaded on D-20, page 1. Submit this form with the initial year of election.

#### Schedule UB, Business Credits

Use this schedule to claim: the Economic Development Zone Incentives Credits (see instructions); QHTC credits (see instructions); the Organ and Bone Marrow donor credit (see below); the Job Growth Incentive Act credit (see below); the Alternative Fuel Infrastructure Installation Credit; the Alternative Fuel Vehicle Conversion Credit (see below); the Employer-Assisted Home Purchase Tax Credit (see below); the Small Retailer Property Tax Relief Credit (see below); and the DC Low-Income Housing Tax Credit. The **Organ and Bone Marrow Donor Act of 2006** provides a credit to an employer who allows an employee up to 30 days paid leave to donate an organ and up to 7 days paid leave to donate bone marrow. This is a non-refundable credit equal to 25% of the regular salary paid to the donor-employee during the leave period. This credit may not be used to reduce the required \$250 or \$1,000 minimum tax payment. An employer claiming this credit may not also deduct the salary paid the employee for the same leave period. This credit is not available if the employee is eligible for leave under the Family and Medical Leave Act of 1993.

The 2011 Budget Support Act of 2010 authorized funds for the **Job Growth Incentive Act tax credits.** The credit must be approved by the Mayor in advance of starting the project. The process for applying for the credit is found in DC Official Code §47-1807.54. The approval will provide the amount of the allowable credit and the periods for which the credit can be claimed if the employer continues to qualify. The allowable approved amount of the credit can be claimed on Schedule UB, Business Credits, Line 4 for D-20 filers or Line 15 for D-30 filers. In order to apply for the credit, the employer must be planning a project that:

- Will bring a net job growth to DC of at least 10 new jobs with an average yearly wage of at least 120% of the average yearly wage of DC residents;
- Will increase income tax and payroll revenue for DC;
- Will result in a retention of any new positions for at least one year; and
- Would not have occurred but for the job growth tax credit.

Beginning in 2014, through the taxable year ending December 31, 2026, there are 2 non-refundable credits allowed against DC Corporate Franchise Tax for: (1) alternative fuel infrastructure installation; and, (2) alternative fuel vehicle conversion. (See DC Code §47-1807.10 and §47-1807.11)

The alternative fuel infrastructure credit is a credit in the amount of 50% of the equipment and labor costs attributable to the purchase and installation of alternative fuel storage and dispensing or charging equipment on a qualified alternative fuel vehicle refueling property. The equipment and labor costs for which this tax credit may be claimed may not include costs associated with the purchase of land, access to land, the purchase of an existing qualified alternative fuel vehicle refueling property, or construction or purchase of any structure. If the amount of the tax credit exceeds the tax otherwise due, the amount of the credit not used may be carried forward for up to 2 tax years. If the alternative fuel storage and dispensing equipment or charging equipment on a qualified alternative fuel vehicle refueling property is no longer used to dispense or sell alternative fuel to the public, any unused tax credit is forfeited and the taxpayer may not claim a tax credit for the portion of the tax year after the date on which the alternative fuel storage and dispensing equipment was no longer used to dispense or sell alternative fuel to the public.

The **alternative fuel vehicle conversion credit** is a credit in the amount of 50% of the equipment and labor costs attributable to the cost of converting a motor vehicle licensed in the District that operates on petroleum diesel or petroleum-derived gasoline to a motor vehicle that operates on an alternative fuel. This credit is limited to \$19,000 per vehicle.

The term "alternative fuel" means a fuel used to power a motor vehicle that consists of one or more of the following:

- a. At least 85% ethanol;
- b. Natural gas;
- c. Compressed natural gas;

- d. Liquefied natural gas;
- e. Liquefied petroleum gas;
- f. Biodiesel, excluding kerosene;
- g. Electricity provided by a vehicle-charging station; or
- h. Hydrogen.

The term "qualified alternative fuel vehicle refueling property" means a property in the District that contains equipment available for use by the public for storing and dispensing alternative fuel, including charging electrically.

If you are claiming one of these credits, complete the Commercial Form, Alternative Fuel Vehicle Conversion and Infrastructure Credits, available online at <u>MyTax.DC.gov.</u> Attach it to the D-20, Schedule UB.

The Department of Housing and Community Development (DHCD) Rental Accommodations Division (RAD) Housing Provider Credit is a non-refundable tax credit against income or franchise taxes that is available to certain housing providers as a result of a hardship petition filed with RAD. See DC Code § 42-3502.24 (g). To claim this credit, you must have a certification of income or franchise tax credit from RAD. Enter the amount of the certified franchise tax credit on Schedule UB, Line 6 if you are filing a D-20 return; or Line 17 if filing a D-30 return. Attach a copy of the certification.

The Employer-Assisted Home Purchase Tax Credit is a credit equal to 1/2 of the amount of the homeownership assistance provided by the employer to its eligible employees during the taxable year; provided, that: (a) the credit shall not exceed \$2,500 for any one eligible employee who receives homeownership assistance; (b) the assistance is provided through a certified employer-assisted home purchase program; (c) the assistance is used for the purchase of a qualified residential real property; and (d) the eligible employee is a new homebuyer. "Homeownership assistance" means money provided to an eligible employee for the down payment or other acquisition costs for the purchase of the principal place of residence of the employee. "New homebuyer" means an employee (and, if married or in a registered domestic partnership, the employee's spouse or registered domestic partner) who did not own a principal place of residence in the District during the previous 12 months. "Certified employer-assisted home purchase program" means a program: (a) through which an employer provides homeownership assistance to its employees; (b) which is provided uniformly to its employees; provided, that the employer may limit eligibility for the program by establishing a maximum income limit and may limit assistance to new homebuyers; and (c) which is certified by the Mayor.

To claim the credit, the employer shall attach to its tax return a statement certifying, for each person for whom the employer is claiming the credit: (i) the person is an eligible employee of the employer; (ii) the employer provided homeownership assistance to the employee under a certified employer-assisted home purchase program; (iii) the amount of homeownership assistance provided to the employee; (iv) the employee used the homeownership assistance to purchase qualified residential property; (v) the household size and household income of the employee; (vi) the address of the qualified residential real property; and (vii), the employee intends to reside in the property for at least 5 years. A copy of the certification by the Mayor of the employer's employer-assisted affordable home-ownership program must be provided. See DC Code §47-1807.07 for further details. A worksheet for computation of the credit is on the reverse side of Schedule UB.

**Small Retailer Property Tax Relief Credit.** For taxable years starting January 1, 2024, a business that has less than \$3 million in federal gross receipts or sales may claim a credit against corporate or unincorporated business franchise tax equal to the total class 2 real property taxes paid by the business for a retail owned location in the District not to exceed \$10,000; or 10% of the rent paid by the business for rental retail location not to exceed \$10,000. The Small Retailer Property Tax Relief Credit does not apply if the business is exempt from or receives any tax credits towards its real property tax; or the rental retail location or the owned retail location is otherwise exempt from real property tax.

To be eligible for the credit, the business must own or lease a building, or part of a building in the District that: is classified, in whole or in part as Class 2 Property as defined in DC Code §47-813; is the primary place of the retail business; has a Certificate of Occupancy for commercial use; and is a retail establishment from which the business of selling tangible personal property is conducted, or in or from which any retail sales are made. In addition, the business must file a Sales and Use Tax return, and must be current on all District of Columbia tax filings and payments. See Schedule SR with instructions, and DC. Code §§ 47-1807.14 and 47-1808.14 for further details.

#### **District of Columbia Opportunity Zone Tax Benefits**

The Tax Cuts and Jobs Act of 2017 included a provision called 'Opportunity Zones' which established certain tax benefits for federal taxpayers with capital gains who invest those gains into a Qualified Opportunity Fund (QOF). A QOF is an investment vehicle that files either a partnership or corporation federal income tax return and is organized for the purpose of investing in Qualified Opportunity Zone property. Pursuant to the "Aligning Opportunity Zone Tax Benefits with DC Community Priorities Emergency Act of 2020," the District of Columbia has also acted to establish certain tax benefits for DC taxpayers with capital gains who invest those gains into an approved DC QOF.

The District of Columbia Opportunity Zone Tax Benefits available to a DC taxpayer, if the taxpayer meets certain criteria, are: (1) a deferral of a capital gains tax payment for investing in a QOF; (2) a reduction of capital gains tax liability through a 10% step-up in basis, if invested in a QOF for 5 years prior to December 31, 2026, and an additional 5% step-up in basis, if invested in a QOF for 7 years prior to December 31, 2026; and (3) an abatement of capital gains tax on an investment of capital gains in a QOF for at least 10 years before December 31, 2047. DC taxpayers seeking the capital gains tax deferral, reduction or abatement at the District level must invest in a QOF that:

(1) is a QOF approved by the District of Columbia Government; and (2) has invested at least the value of the taxpayer's investment in the QOF in eligible Qualified Opportunity Zones Businesses (QOZBs) or Qualified Opportunity Zones Business Property (QOZBP) in the District of Columbia.

The District taxpayer-investor will need to submit a DC QOF Approval letter issued by the Office of the Deputy Mayor for Planning and Economic Development (DMPED) with their tax returns, along with IRS Forms 8996 and 8997 for the tax year for which the taxpayer is seeking the benefits. The taxpayer must also submit other relating federal forms, if applicable, such as federal forms 8949, 4797, and federal Schedules K-1 and Schedule D, including any other information that OTR may require to administer the benefits.

If a corporate taxpayer-investor has capital gain deferred on its federal return due to an investment in a Federal Qualified Opportunity Fund, add back the amount of the federal deferment on Line 9 of the D-20 return.

If a corporate taxpayer-investor has capital gain deferred due to an investment in a DC approved DC Qualified Opportunity Fund, enter the amount of the DC deferment on Line 25 of the D-20 return, provided this amount is also included in Line 9 of the D-20 return.

See DC Code §§ 47-1801.04(39A), (39B), (39C), (39D); and 47-1803.03(a)(20). For more information about the Qualified Opportunity Funds approval process and eligible investments, contact DMPED at <u>DCQOF@dc.gov</u> or (202) 727-6365. To apply for DC approved Opportunity Zone Tax Benefits, visit <u>OZMarketplace.dc.gov</u>.

#### **Economic Development Zone Incentives Credits**

**Supporting Documentation Required** If you are claiming Economic Development Zone Incentives (EDZI) credits against your DC franchise tax liability, you MUST attach to your return:

- 1. A copy of the DC Council resolution approving the qualification for any credits claimed;
- 2. A certification of eligible employees issued by the DC Department of Employment Services; and
- 3. A completed EDZI Credit Worksheet.

If you do not have items 1 and 2, you do not qualify for this credit.

The EDZI Amendment Act allows a qualified business, under certain circumstances, to take various credits against its franchise tax liability. A qualified business is one that is approved as qualified under Section 5 of EDZI by the DC Office of Economic Development. You MUST complete the worksheet below and include it with the other attachments to your return. The following credits are allowed under EDZI to qualified businesses:

1. A non-refundable credit (not exceeding \$7,500 per certified employee) against the franchise tax in an amount equal to 50% of the wages of all certified employees who meet the requirements

of Section 10(b) of EDZI;

- A non-refundable credit against the franchise tax in an amount equal to 50 percent of the insurance premiums attributable to all employees for whom it obtains employer liability insurance under the District of Columbia Workers Compensation Act of 1979; and
- 3. A non-refundable rent credit for lessors against the franchise tax. The credit allowed is the difference between the rental market value of the space leased to a licensed non-profit child care center and the actual rent stated in the lease agreement as indicated in the DC Council resolution approving the qualification of the business. A non-profit child care center is a child development center as defined in Section 10 of EDZI.

Economic Development Zone Incentives credits shall not reduce the minimum tax liability under DC Code §47-1807.02(b) or §47-1808.03(b). For credits 1, 2, & 3 listed above, amounts not used as an offset against the tax may be carried forward or back for up to 5 years, except that no portion of the credits shall be claimed for any taxable year in which the qualified business was not located within an economic development zone or did not employ a certified employee.

Economic Development Zone Incentives Credit Worksheet								
Column 1 - Credit Category	Column 1 - Credit Category Column 2 Column 3							
A. Certified employees wages maximum \$7,500 per certified employee in any taxable year	Total Wages \$	50% of Wages Col. 2 x .50	= \$					
B. Certified (eligible employees) workers compensation liability insurance premiums	Total Premiums \$	50% of Premiums Col. 2 x .50 =	= \$					
C. Child care center rent (lessor)	Rental market value Minus rent shown on lease agreement Total child care center credit	\$						
	Total of Column 4							
	Add any EDZI credit carry forward from	\$						
	Total EDZI credit (enter on Line 1, Sche	\$						

	<b>* *</b>	Government of the District of Columbia <b>2024</b> D-20 Corporation Franchise Tax Return	2 4		
	Тахр	Dayer Identification Number (TIN) Number of business locations	period	l ending (MMDDYYYY)	OFFICIAL USE ONLY
	Ē	In DC: Outside DC:			Vendor ID# 0000
	Nam	ne of corporation	. 1	Fill in if Amended Ret	urn Fill inif Combined Report* *You must fill in the Designated Age
			I	Fill in if Final Return	info below
	Busir	ness mailing address #1		Fill in if 52-53 week f	iler Fill inif Worldwide** **Worldwide form must be filed with this return
					Fill in if Certified QHTC
	Busi	ness mailing address #2			Fill in if QHTC located in DC Ballpar
	City		State	Zip Codo + 4	TIF Area
	City		blate	Zip Code + 4	
	Desig	gnated Agent Name		Designated Agent	t TIN
	•RE	AD INSTRUCTIONS BEFORE PREPARING RETURN• (To allocate non-business Items, see instructions)			nter dollar amounts only. ine blank; if minus, enter amount and fill in oval.
	1	Gross receipts, minus returns and allowances	1	\$	.00
	2	Cost of goods sold (from D-20 Schedule A) and/or operations (attach statement)	2	\$	.00
OME	3	Gross profit from sales and/or operations Fill in if minus:	3	\$	.00
<b>GROSS INCOME</b>	4	Dividends from Form D-20, Schedule B	4	\$	.00
SS	5	Interest (attach statement)	5	\$	.00
GRC	6	Gross rental income from D-20, Schedule I, Column 3, Line 6	6	\$	.00
	7	Gross royalties (attach statement)	7	\$	.00
	<b>8</b> (a	) Net capital gain (loss) (attach a copy of your federal Schedule D) Fill in if minus:	<b>8</b> (a	a)\$	.00
	(b	) Ordinary gain (loss) from Part II, fed. Form 4797, (attach copy) Fill in if minus:	<b>8(</b> b	o)\$	.00
	9	Capital gains deferred on federal return due to investment in a federal Qualified Opportunity Fund	9	\$	.00
	10	Other income (loss) (attach statement) Fill in if minus:	10	\$	.00
	11	Total gross income.     Add Lines 3-10.     Fill in if minus:	11	\$	.00
	12	Compensation of officers from Form D-20, Schedule C	12	\$	.00
	13	Salaries and wages	13	\$	.00
	14	Repairs	14	\$	.00
S	15	Bad debts	15	\$	.00
LION	16	Rent	16	\$	.00
DEDUCTIONS	17	Taxes from Form D-20, Schedule D	17	\$	.00
DEI	18(	a) Interest payments \$ 00			
	(	b) Minus nondeductible payments to related entities \$ 00 =	= 18	ic\$	.00
	19	Contributions and/or gifts (attach statement)	19	\$	.00
	20	Amortization (attach a copy of your federal Form 4562)	20	\$	.00
	21	Depreciation (attach a copy of your federal Form 4562. Do not include any additional IRC 179 expenses or IRC 168(k) depreciation)	21	\$	.00
	22	Depletion (attach statement)	22	2 \$	.00
	<b>2</b> 3a	a) Enter royalty payments made \$ 00			

00 = 23c§

(b) Minus nondeductible payments to related entities  $\$ 

D-20	FORM,	PAGE 2
------	-------	--------

Taxpayer Name:	

Taxpayer Identification Number:

S					ENT	FER DOLLAR AMOUNTS (	ONLY	
NO 24	4 P	ension, profit-sharing plans		24	\$		.00	)
LONCI	5 C	Pension, profit-sharing plans apital gains deferred due to DC approved investment in a D Opportunity Fund Other deductions (attach statement)	C Qualified	25	\$		.00	)
<sup>⊠</sup> 2€	5 0	ther deductions (attach statement)		26	\$		.00	)
27	7 То	otal deductions. Add lines 12-26.		27	\$		.00	)
28			if minus:	28	\$		.00	)
29	9 (a	a) Non-business income/state adjustment (attach statement) Fill in	if minus:	29a	\$		.00	ר
		b) Expense related to non-business income (attach statement)		29b			00	
			if minue		φ		00	
30			if minus:	29c	φ			
50		ine 28 minus Line 29(c)		30	<b>⊅</b>		.00	J
31		C apportionment factor from Form D-20, Schedule F, Col. 3, Line 5. Combined Report, from Combined Reporting Schedule 2A, Col. 3, Line 9.		31	~ <b></b>			
32		Iet income from trade or businessFill inpportioned to DCLine 30 amount multiplied by Line 31 factor.	if minus:	32	\$		.00	
33		Other income/deductions attributable to DC         Fill in           attach statement - see instructions)         Fill in	if minus:	33	\$		.00	)
34		otal taxable income before apportioned NOL Fill in eduction Line 32 plus or minus Line 33.	if minus:	34	\$		_00	)
35		pportioned NOL deduction (Losses occurring in year 2000 and later) (Losses occurring in tax year 2018 or later are limited to 80%. See instructio		35	\$		.00	)
36	5 Т	otal DC taxable income. Line 34 minus Line 35.	if minus: 🔘	36	\$		.00	)
37	7 T	ax: 8.25% of Line 36.		37	\$		.00	)
38	3 N	linus nonrefundable credits from Schedule UB, Line 9		38	\$		.00	)
39		otal DC gross receipts from Line '4' MTLGR Worksheet			.00			
40		let tax. Line 37 minus Line 38. The minimum tax is \$250 if DC gross	receipts					
	a	re \$1M or less or \$1,000 if DC gross receipts are greater than \$1M.		40	\$		00	J
4		'ayments and refundable credits: a) Tax paid, if any, with request for an extension of time to fil	е	41a	\$		.00	)
		b) Tax paid, if any, with original return if this is an amended		41b	\$		.00	)
	((	c) 2024 estimated franchise tax payments		41c	\$		.00	)
	((	d) Refundable credits from Schedule UB, Line 12		41d	\$		.00	
42	2 If	this is an amended 2024 return, enter refund requested with	original return	.42	\$		.00	
43		otal payments and credits. Add Lines 41(a) through 41(d). Do not inclu	de Line 42.	43	\$		.00	
44		stimated tax interest (Fill in oval if D-2220 attached)		44	\$		.00	
45	o IC W	otal Amount Due. If Line 43 is smaller than the total of Lines 40 and 44, Vill this payment come from an account outside of the U.S.? Yes No	enter amount due. See instructions.	45	\$		.00	)
46	5 C	Verpayment. If Line 43 is larger than the total of Lines 40 and 44, enter	amount overpaid.	46	\$		.00	C
47	7 A	mount you want to apply to your 2025 estimated franchise	tax.	47	\$		.00	)
48	3 A	mount to be refunded. Line 46 minus Line 47.		48	\$		.00	C
Th	nird p	arty designee To authorize another person to discuss this return with OTR, fil	II in here 🔵 an	nd enter	r the name and pl	none number of that p	person. See instruction	s.
De	esigne	ee's name			Phone number			
PLEA: SIGN	N	Under penalties of law, I declare that I have examined this return and, to the best of my ki	nowledge, it is correc	t. Declar	ation of paid prepare	r is based on the informat	ion available to the prepar	er.
HER	E	Officer's signature Title		ate		Talaphana numbar	of porcon to contact	
			D			relephone number	of person to contact	
PAIE PREPA	DED	Preparer's signature (if other than taxpayer) Date Date	Eirm	nama		Firm address		-
ONL	Y		lf	-		er to discuss this return wi	ith the Office	
Ema	ail Ac	Preparer's PTIN	of	Tax and	Revenue fill in the or	val.		
		Revised 09/2024						

Taxpayer Name:

Taxpayer Identification Number:



Schedule A - Cost of Goods Sold (See specific instructions for Line 2.)		) 5	Schedule B - Dividends (See specific instructions for Line 4.)					
1. Inventory at beginning of year	\$			NAME AND ADDR	ESS OF DECLARING C	ORPORATION	AMOUNT	
<ol> <li>Merchandise bought for manufacture or sale</li> </ol>							\$	
5								
3. Salaries and wages								
<ol> <li>Other costs per books (attach statement)</li></ol>								
5. Total	\$							
6. Minus: Inventory at end of tax year								
7. Cost of goods sold (Enter here and on D-20 Line 2.)	\$							
Method of inventory valuation:								
			Total I	Dividends				
			Minus	s deduction for Su	bpart F Income.		\$	
				s deduction for div y-owned subsidary		rom		
			ΤΟΤΑ	L (Enter here and	on D-20. Line 4.	)	\$	
Schedule C - Compensation of officers (See spec	ific instructior	ns for Line					ded.)	
Col. 1	Col. 2	Col. Percent o		Percent of ( Stock (		Col. 6	Col. 7 Expense	
Name and Address of Officer	Official Title	Devote	d to	Col. 4 Common	Col.5 Preferred	Amount of Compensation	Account	
			%	%	%	\$	\$	
			0/	0/	0/			
			%	%	%			
			%	%	%			
TOTAL COMPENSATION OF OFFICERS (Enter here an	nd on D-20, L	ine 12.)				\$		
Schedule D - Taxes (See specific instructions fo	r Line 17.)							
EXPLANATION	AN	IOUNT			EXPLANATION		AMOUNT	_
	\$						\$	
			_					
			Т	OTAL (Enter here	and on D-20, Lin	e 17.)	\$	
Schedule E - Reconciliation of the net income r	eported on F	Federal a					- <b>!</b> ·	
1. Taxable income before net operating loss deduction and sp deductions (page 1 of your Federal corporate return).	ecial \$		7. Total DC taxable income reported (from D-20, Line 36				\$	
UNALLOWABLE DEDUCTIONS AND ADDITIONAL INCOME								
2. Income taxes (see specific instructions for Line 17).			NON-TAXABLE INCOME AND ADDITIONAL DEDUCTION				S	
3. DC income taxes and franchise taxes imposed by DC Revenue Act of 1947, as amended.			8. Net income apportioned or allocated to outside DC.					
<ol> <li>Interest on obligations of states, territories of the U.S. or any Political Subdivision thereof.</li> </ol>				Other non-taxable ncluding NOL (iter		ional deductions		
<ol> <li>Other unallowable deductions and additional income (item include additional federal depreciation and additional IRC § 179 expenses).</li> </ol>	,			a)				
(a)			(	b)				
6. TOTAL of Lines 1–5.	\$		10	. TOTAL of Lines 7	7, 8 and 9.		\$	
	<u> </u>						1	

Taxpayer Name:

Taxpayer Identification Number:



.

hedule F - DC apportionment factor (See instructions) Note: If this is a combined report do not use Schedule F to derive the apportionment factor for the group. ve Schedule F blank. Use Combined Reporting Schedule 2A, Line 9 instead.						
Round cents to the nearest dollar.	cate.					
For all businesses other than financial institutions: 1. <b>SALES FACTOR:</b> All gross receipts of the business other	Column 1: TOTAL	Column 2: in DC		Column 3: Factor (Column 2 divided by Column 1)		
than gross receipts from non-business income.	\$	00 \$	.00			
For Financial Institutions:						
2. <b>SALES FACTOR:</b> All gross income of the financial institution other than gross income from non-business income.	\$	00 \$	.00			
3. <b>PAYROLL FACTOR:</b> Total compensation paid or accrued by the financial institution.	\$	.00 \$	.00			
4. SUM OF FACTORS: (For Financial Institutions add Lines 2 and 3	of Column 3)			•		

5. DC APPORTIONMENT FACTOR: For businesses other than financial institutions enter the number from Line 1, Column 3. Enter on D-20, Line 31. For financial institutions divide Line 4, Column 3 by 2. Enter on D-20, Line 31.

Sc	nedule G - Balance Sheets	Beginning o	f Taxable Year	End of Taxable Year		
		(A) Amount	(B) Total	(A) Amount	(B) Total	
	1. Cash					
	2. Trade notes and accounts receivable					
	(a) MINUS: Allowance for bad debts					
	3. Inventories					
	4. Gov't obligations: (a) U.S. and its instrumentalities					
	(b) States, subdivisions thereof, etc					
S	5. Other current assets (attach statement)					
Ĕ	6. Loans to stockholders			]		
SS	7. Mortgage and real estate loans					
۷	8. Other investments (attach statement)					
	9. Buildings and other fixed depreciable assets					
	(a) MINUS: Accumulated depreciation					
	10. Depletable assets					
	(a) MINUS: Accumulated depletion					
	11. Land (net of any amortization)					
	12. Intangible assets (amortizable only)					
	(a) MINUS: Accumulated amortization					
	13. Other assets (attach statement)					
	14. TOTAL ASSETS					
	15. Accounts payable					
Ľ	16. Mortgages, notes, bonds payable in less than 1 year.					
ITA	17. Other current liabilities (attach statement)					
CAPI	18. Loans from stockholders					
	19. Mortgages, notes, bonds payable in 1 year or more					
AND	20. Other liabilities (attach statement)					
A	21. Capital stock: (a) Preferred stock					
S	(b) Common stock					
BILITIES	22. Paid-in or capital surplus (attach statement)					
Ξ	23. Retained earnings - Appropriated (attach statement)					
B	24. Retained earnings - Unappropriated					
LIA	25. MINUS: Cost of treasury stock		( )		( )	
_	26. TOTAL LIABILITIES AND CAPITAL					

D-20 FORM, PAGE 5

Taxpayer Name:

Taxpayer Identification Number:



Schedule H-1 – Reconciliation of Income (Lo	ss) per Books With Inco	ome (Loss) per Return	
1. Net income per books	. \$	7. Income recorded on books this year and not	\$
2. Federal income tax		included in this return (itemize). Tax-exempt interest \$	
3. Excess of capital losses over capital gains			
4. Taxable income not recorded on books this year (itemize)			
		8. Deductions on this tax return and not charged	
Expenses recorded on books this year and not deducted on this return (itemize).		against book income this year (itemize).	
		(a) Depreciation \$	
(a) Depreciation \$		(b) Depletion \$	
(b) Depletion\$	5. For the of Elines 7 and 6	\$	
6. TOTAL of Lines 1 through 5	\$	10. Taxable Income (federal Form 1120, page 1, line 28 should equal Line 6 minus Line 9 of this Schedule.)	\$
Schedule H-2 – Analysis of Unappropriated F	Retained Earnings per B	ooks	
1. Balance at beginning of year	\$	5. Distributions: (a) Cash	\$
2. Net income per books		(b) Stock	
·		- (c) Property	
3. Other increases (itemize)		6. Other decreases (itemize).	
			]
		7. TOTAL of Lines 5 and 6	\$
4. TOTAL of Lines 1, 2 and 3.	\$	8. Balance at end of year (Line 4 minus Line 7)	\$

#### Schedule I – Income from Rent

Col. 1: Address of Property	Col. 2: Kind of Property	Col. 3: Gross Amount of Rent	Col. 4: Depreciation* or Amortization (Per Federal Form 4562)	Col. 5: Repairs Explain in Sch. I-1	Col. 6: Taxes, Interest and other Expenses* (Explain in Sch. I-1)
1		\$	\$	\$	\$
2					
3					
4					
5					
6. TOTAL (Enter the total of Column	1 3 on D-20, Line 6.	\$	\$	\$	\$

Enter total of Column 4, 5, and 6 on appropriate deduction lines.)

\*excludes federal depreciation and additional IRC §179 expenses.

Schedule I-1 – Explanation of deductions claimed in Columns 5 and 6 of Schedule I.

Column No.	Explanation	Amount	Column No.	Explanation	Amount
		\$			\$

Taxpayer Name:

\*



Taxpayer Identification Number:

Schedule K- Disregarded Entities (Name and TIN for purposes, whose income is included in the income rep	any single member limited ported on this return, and w	liability coı /hich is doi	npany that is treated as a dis ng business in the District).	sregarded entity for D (See instructions.)	District franchise tax
Disregarded Entity Name				TIN	
		-			
Supplemental Information					
1. STATE OR COUNTRY OF INCORPORATION	2.(a) DATE OF INCORPORATIO	N 2.(b) D		IRS SERVICE CENTER WH WAS FILED FOR PERIOD (	IERE FEDERAL RETURN COVERED BY THIS RETURN:
4. THE CORPORATION'S BOOKS ARE IN THE CARE OF –		5. LOC	ATED AT -		
<ol> <li>During 2024, has the Internal Revenue Service adjustments to your federal income tax return, returns with the IRS? YES NO</li> </ol>		ed	If you have already provide a detailed statement, ente		
If "YES," please submit separately a detailed sta submitted, to the address shown in the instruct			it was sent.		MM/DD/YYYY
7. Is this corporation unitary with another entity?	YES	◯ NO	If yes, explain:		
8. Is this return made on the accrual basis?	─ YES	<b>N</b> O	If no, indicate basis used	I: Cash Basis	Other (specify)
9. Did you file a franchise tax return with DC for the year 2023?	<u> </u>	○ NO	If no, state reason		
10. Did you withhold DC income tax from wages pa DC resident employees during 2024?	id to your YES	<u> </u>	If no, state reason:		
<ol> <li>Did you file annual information returns, federal f and 1099, relating to payment of dividends and 2024?</li> </ol>		○ NO			
12. (a) Has the business been terminated?	YES	◯ NO	If yes, explain and give o	late:	
(b) Have you moved out of DC?	◯ YES	◯ NO			
13. Did you file an annual ballpark fee return?	◯ YES	○ NO			

\*Schedule J has been deleted.









Important: Print in CAPITAL letters using black ink. Attach to your Form D-20 or D-30.

Тах	payer Identification Number Fill in fill in Fill in filling a D-20 Return Fill in fill in filling a D-30 Return		
Ent	er your business name	I	
	20 Return		
<b>NO</b> 1	<b>nrefundable Credits</b> (Nonrefundable Credits may not be applied against the required minimum tax Economic Development Zone Incentives Credits (see worksheet).	1 \$	00
2	Qualified High Technology Company Credits from Part D, Line 4a, DC Form D-20CR.	2 \$	00
3	Organ and Bone Marrow Donor Credit (see computation on reverse side).	3 \$	00
4	Job Growth Incentive Act	4 \$	00
5	Enter alternative fuel credits. See instructions 5a Alternative fuel infrastructure.		
	# of stations 5b Alternative fuel vehicle conversion.		
	# of vehicles Add Lines 5a and 5b only and enter here.	5 \$	00
6	DHCD Rental Accommodations Division Housing Provider Credit (see instructions)	6 \$	00
7	Employer-assisted Home Purchase Tax Credit (see computation on reverse side). 7a	7 \$	00
8	DC Low-Income Housing Tax Credit (see instructions). # of employees	8 \$	00
9	Total the nonrefundable D-20 credits (Lines 1-8), enter here and on Form D-20, Line 38.	9 \$	00
Po	fundable Credits		
10	RESERVED	10 \$	00
11		11 \$	00
		12 \$	00
	Total the refundable D-20 credits, enter here and on Form D-20, Line 41(d).	12 9	00
	30 Return		
	<b>nrefundable Credits</b> (Nonrefundable Credits may not be applied against the required minimum tax	13 \$	00
13	Economic Development Zone Incentives Credit (see worksheet).		
14			00
	Job Growth Incentive Act	15 \$	00
16	Enter alternative fuel credits. See instructions 16a Alternative fuel infrastructure. # of stations		
	16b Alternative fuel vehicle conversion. # of vehicles		
	Add Lines 16a and 16b only and enter here.	16 \$	00
17	DHCD Rental Accommodations Division Housing Provider Credit (see instructions)	17 \$	00
18	Employer-assisted Home Purchase Tax Credit (see computation on reverse side). 18a	18 \$	00
19	DC Low-Income Housing Tax Credit (see instructions). # of employees	19 \$	00
20	Total the nonrefundable D-30 credits (Lines 13-19), enter here and on Form D-30, Line 38.	20 \$	00
	fundable Credits	21 \$	0.0
21	Small Retailer Property Tax Relief Credit	21 \$	00
22	Total the refundable D-30 credits, enter here and on Form D-30, Line 41(d).	22 \$	00

Revised 08/2024

Schedule UB Instructions - Qualified High Technology Companies

If you claim credits on Line 2 above, attach a copy of your DC Form D-20CR to the D-20.

#### Organ and Bone Marrow Donor Credit

An employer who provides an employee with paid leave to donate an organ (up to 30 days leave) or to donate bone marrow (up to 7 days leave) is eligible to claim a credit against the franchise tax. The credit is equal to 25% of the salary paid to the employee during the leave period. If you take the credit, you may not also take a deduction for the salary paid to the donor employee for that period. This credit is not available if the employee is eligible for leave under the Family and Medical Leave Act of 1993.

	Organ and Pan	a Marrow Danar Cradit			
Organ and Bone Marrow Donor Credit — Computation —					
Column 1 Credit Category	Column 2 Total Paid Leave	Column 3 Leave Credit Calculation	Column 4 Total Credit		
Organ Donor(s)	Total Paid Leave Wages \$	Col 2 amt. × 25% \$	\$		
Bone Marrow Donor(s)	Total Paid Leave Wages \$	Col 2 amt. × 25% \$	\$		
		Total of Col. 4. Enter here and on Schedule UB.*	\$		
*Line 3 of Schedule UB for D-20 filers Line 14 of Schedule UB for D-30 filers					
Employer-Assisted Home Purchase Tax Credit — Computation —					
1. Number of Eligible Employees					
2. Amount of Homeownership Assistance provided during this period to Eligible Employeesx 50% \$					
3. Tax Credit \$ (Cannot exceed Line 2 amount and limited to \$2,500 per Eligible Employee)					

## Enter amount from Line 3 on Line 7 of Schedule UB for D-20 filers, or Line 18 of Schedule UB for D-30 filers.

Employer-Assisted Home Purchase Tax Credit

An employer who provides homeownership assistance to eligible employees through a certified home purchase program may be eligible to claim a credit against the franchise tax if certain conditions are met. See instructions and DC Code Section 47-1807.07 for further details.



2024 D-8609 District of Columbia Low-Income Housing Tax Credit Allocation and Certification



Part IA. Credit	This Section to be completed by DHCD
1. Building Address	
2a. Building Owner Name b. Building Owner Address	
3. Building Owner TIN	
4. Federal Building Identification Number	DC-
5. Maximum Allowable DC LIHTC Amount*	
6. Date of Allocation	
7. Date Building Placed in Service	
<ol> <li>Fill in          <ul> <li>if election to begin credit period the made on Federal Form 8609, Line 10a.</li> </ul> </li> </ol>	e first year after the building is placed in service was

Signature of Authorized DHCD Official

\*The amount for each year of the 10-year credit period

## Part IB. Owner Certification

Under penalties of perjury, I declare that: (1) the above building continues to qualify as a part of a qualified low-income housing development and meets the requirements of Internal Revenue Code Section 42(g) and DC Code §47-4801 and (2) the qualified basis of the building (check one) \_\_\_\_\_has \_\_\_\_has not decreased for this tax year. I have examined this form, and to the best of my knowledge and belief, it is true, correct and complete.

Signature

Taxpayer ID Number

Date

**Ownership Entity** 

Date

Name (please type or print)

Revised 06/2024

The federal Low-Income Housing Tax Credit (LIHTC) was established by the Tax Reform Act of 1986 and is a dollar-fordollar tax credit for federal taxpayers who invest in the construction and rehabilitation of housing for low and moderateincome individuals and families in the United States.

Pursuant to the District of Columbia Low-Income Housing Tax Credit Clarification Amendment Act of 2020, (D.C. Law 23-149, § 7201), and the District of Columbia Low-Income Housing Tax Credit Amendment Act of 2024 (D.C. Law 25-550 §2161) the District of Columbia has established a low-income housing tax credit for eligible projects located in the District of Columbia. An "eligible project" means a rental housing development in the District that includes more than 5 housing units; and units that will be affordable to tenants at an income level no greater than 80% of the median famiy income in the Washington Metropolitan Statistical Area.

The District of Columbia low-income housing tax credit (DC LIHTC) can be taken against income tax, franchise tax, and insurance premium tax. The credit can be claimed equally for 10 years or 120 months and subtracted from the amount of DIstrict tax otherwise due for each taxable period. The tax cannot be taken against any tax that is dedicated in whole or in part to the Healthy DC and Health Care Expansion Fund established by by DC Code §31-3514.02.

The credit is not refundable, but any amount of the credit that exceeds the tax due for a taxable year can be carried forward to any of the 10 remaining subsequent taxable years. The owner of an eligible project that qualifies for the DC LIHTC must obtain an eligibility statement issued by the Department of Housing and Community Development (DHCD) with respect to the project and submit an executed Form D-8609, District of Columbia Low-Income Housing Tax Credit Allocation and Certification.

All or any portion of District low-income tax credits may be transferred, sold, assigned, or allocated to parties who are eligible pursuant to Chapter 48 of Title 47 of the District of Columbia Official Code. There is no limit on the total number of allocations of all or part of the total credit authorized. Collectively, all transfers, sales, assignments, and allocations are subject to the maximum credit allowable to a particular qualified project.

A tax credit earned or purchased by, or transferred or assigned to, a partnership, limited liability company, S corporation, or other pass-through entity may be allocated to the partners, members, or shareholders in accordance with the provisions of any agreement among the partners, members, or shareholders and without regard to the ownership interest of the partners, members, or shareholders in the project. A partner, member, or shareholder to whom a tax credit is allocated may further allocate all or part of the allocated credit or may transfer, sell, or assign the allocated credit. Collectively all transfers, sales, assignments, and allocations are subject to the maximum credit allowable to a particular qualified project. An owner, transferee, purchaser, assignee, or taxpayer to whom a credit is allocated desiring to make a transfer, sale assignment or allocation to another transferee, purchaser, assignee or taxpayer, must submit appropriate information to the Office of Tax and Revenue (OTR) and report the amount of DC LIHTC transferred, sold, assigned, or allocated, and the recipient of the credit. Follow the steps described in the Instructions for Low-Income Housing Tax Credit (LIHTC) Allocation and Certification booklet on <u>MyTax.DC.gov</u>.

The District low-income housing tax credit can be recaptured if the owner fails to submit a copy of the eligibility statement issued by the Department with respect to the eligible project at the time of filing the return, or, if under IRC §42, a portion of any federal low-income tax credits taken on a low-income qualified project is required to be recaptured. If a recapture is required, any statement submitted to OTR as required by DC Code §47-4806(b) must include the proportion of the credit required to be captured, the identity of each transferee subject to recapture, and the amount of credit previously transferred, sold, assigned, or allocated to such transferee, purchaser, assignee, or taxpayer to whom a credit is allocated.

Except for unused credits carried forward and for credits claimed under regulations promulgated by the Department consistent with the special rule set forth in IRC §42, an eligible District of Columbia project is not eligible for any District tax credits for more than 11 taxable years.

#### Sign-Up for MyTax.DC.gov

<u>MyTax.DC.gov</u> is the web portal where you can view your available DC LIHTC amount and report credit transfers, sales, assignments and allocations to other credit recipients. All credit owners, transferors and recipients must complete a onetime registration to sign up for an online account. Credit transferors must report any credit transfers, sales, assignments and allocations on their MyTax.DC account before the credit recipients can view their portion of available DC LIHTC credit. For further information on how to view your DC LIHTC information and report transactions, please see Instructions for DC Low-Income Housing Tax Credit Allocation and Certification.

#### Claiming the Credit

The building owners of an eligible project must complete Form D-8609, District of Columbia Low-Income Housing Tax Credit Allocation and Certification, and have it signed by an authorized official from the District of Columbia Department of Housing and Community Development (DHCD). Provide the following documents to OTR by email OTRLIHTCTeam@dc.gov:

- ➤ A copy of the executed D-8609,
- > A copy of your eligibility letter issued by DHCD, and
- A copy of your federal Form 8609A, Annual Statement for Low-Income Housing Credit.

A District tax return must be filed with the credit amount on the appropriate line of the return or schedule to receive the credit. The lines to claim this credit are:

D-40 Schedule U Line 5 D-41 Line 16a D-20 Schedule UB Line 8 D-30 Schedule UB Line 19

This is a non-refundable credit. The total amount of the credit being claimed should not exceed the amount of tax due.

#### SCHEDULE SR Small Retailer 2024



**t** Government of the

Government of the District of Columbia Important: Read eligibility requirements before completing.	
Taxpayor Identification Number	SE ONLY Vendor ID#0000
Fill in if FEIN Fill in if filing a D-20 R Fill in if SSN Fill in if filing a D-30 R Enter your business name	
Mailing address (number, street and suite number if applicable)	
City State	Zip Code +4
Address of Class 2 DC Property (number, street and suite number if applicable) for which you are claiming the c	radit (if different from above)
City State	Zip Code +4
Certificate of Occupancy Permit Number	
If member of a Combined Group, Taxpayer Identification Number of Designated Agent	
<ul> <li>Do not claim this credit if your qualified business is exempt from or recei</li> </ul>	
<ul> <li>real property tax.</li> <li>The credit equals the total Class 2 real property taxes paid by a qualified corport</li> </ul>	
business for a qualified retail owned location during the taxable year not to exc rent paid by a qualified corporation or qualified unincorporated business for a exceed \$10,000.	ceed \$10,000; or 10% of the total
business for a qualified retail owned location during the taxable year not to exc rent paid by a qualified corporation or qualified unincorporated business for a	ceed \$10,000; or 10% of the total
business for a qualified retail owned location during the taxable year not to exc rent paid by a qualified corporation or qualified unincorporated business for a exceed \$10,000.	ceed \$10,000; <i>or</i> 10% of the total qualified rental retail location not to
<ul> <li>business for a qualified retail owned location during the taxable year not to exceed paid by a qualified corporation or qualified unincorporated business for a exceed \$10,000.</li> <li>1 Amount of federal gross receipts or sales. <i>Do not make claim if \$3m or more.</i></li> <li>2 If tenant, amount of rent paid in taxable year 2024 on qualified retail location.</li> <li>3 Enter the Class 2 property taxes paid in 2024 on qualified owned retail location</li> </ul>	ceed \$10,000; <i>or</i> 10% of the total qualified rental retail location not to
<ul> <li>business for a qualified retail owned location during the taxable year not to exceed paid by a qualified corporation or qualified unincorporated business for a exceed \$10,000.</li> <li>1 Amount of federal gross receipts or sales. <i>Do not make claim if \$3m or more.</i></li> <li>2 If tenant, amount of rent paid in taxable year 2024 on qualified retail location.</li> </ul>	ceed \$10,000; or 10% of the total qualified rental retail location not to         1 \$       .00         2       .00
<ul> <li>business for a qualified retail owned location during the taxable year not to exceed paid by a qualified corporation or qualified unincorporated business for a exceed \$10,000.</li> <li>1 Amount of federal gross receipts or sales. <i>Do not make claim if \$3m or more.</i></li> <li>2 If tenant, amount of rent paid in taxable year 2024 on qualified retail location.</li> <li>3 Enter the Class 2 property taxes paid in 2024 on qualified owned retail location or 10% of rent paid in taxable year 2024 on qualified retail location.</li> </ul>	1 \$       .00         2       .00         3       .00
<ul> <li>business for a qualified retail owned location during the taxable year not to exceent paid by a qualified corporation or qualified unincorporated business for a exceed \$10,000.</li> <li>1 Amount of federal gross receipts or sales. <i>Do not make claim if \$3m or more.</i></li> <li>2 If tenant, amount of rent paid in taxable year 2024 on qualified retail location.</li> <li>3 Enter the Class 2 property taxes paid in 2024 on qualified owned retail location or 10% of rent paid in taxable year 2024 on qualified retail location.</li> <li>4 Property Tax Credit Limit.</li> <li>5 Small Retailer Property Tax Relief Credit. Enter the smaller of Line 3 or Line 4 here,</li> </ul>	1 \$       00; or 10% of the total qualified rental retail location not to         1 \$       0       00         2       0       0       00         3       0       0       00         4       1       0       0       0
<ul> <li>business for a qualified retail owned location during the taxable year not to excremt paid by a qualified corporation or qualified unincorporated business for a exceed \$10,000.</li> <li>1 Amount of federal gross receipts or sales. <i>Do not make claim if \$3m or more.</i></li> <li>2 If tenant, amount of rent paid in taxable year 2024 on qualified retail location.</li> <li>3 Enter the Class 2 property taxes paid in 2024 on qualified owned retail location or 10% of rent paid in taxable year 2024 on qualified retail location.</li> <li>4 Property Tax Credit Limit.</li> <li>5 Small Retailer Property Tax Relief Credit. Enter the smaller of Line 3 or Line 4 here, and on Schedule UB, Line 11 if incorporated, or Line 21 if unincorporated.</li> <li>6 Owner/Landlord's name</li> </ul>	1 \$       00; or 10% of the total qualified rental retail location not to         1 \$       0       00         2       0       0       00         3       0       0       00         4       1       0       0       0
<ul> <li>business for a qualified retail owned location during the taxable year not to exceent paid by a qualified corporation or qualified unincorporated business for a exceed \$10,000.</li> <li>1 Amount of federal gross receipts or sales. <i>Do not make claim if \$3m or more.</i></li> <li>2 If tenant, amount of rent paid in taxable year 2024 on qualified retail location.</li> <li>3 Enter the Class 2 property taxes paid in 2024 on qualified owned retail location or 10% of rent paid in taxable year 2024 on qualified retail location.</li> <li>4 Property Tax Credit Limit.</li> <li>5 Small Retailer Property Tax Relief Credit. Enter the smaller of Line 3 or Line 4 here, and on Schedule UB, Line 11 if incorporated, or Line 21 if unincorporated.</li> </ul>	1 \$       00; or 10% of the total qualified rental retail location not to         1 \$       0       00         2       0       0       00         3       0       0       00         4       1       0       0       0
<ul> <li>business for a qualified retail owned location during the taxable year not to excremt paid by a qualified corporation or qualified unincorporated business for a exceed \$10,000.</li> <li>1 Amount of federal gross receipts or sales. <i>Do not make claim if \$3m or more</i>.</li> <li>2 If tenant, amount of rent paid in taxable year 2024 on qualified retail location.</li> <li>3 Enter the Class 2 property taxes paid in 2024 on qualified owned retail location or 10% of rent paid in taxable year 2024 on qualified retail location.</li> <li>4 Property Tax Credit Limit.</li> <li>5 Small Retailer Property Tax Relief Credit. Enter the smaller of Line 3 or Line 4 here, and on Schedule UB, Line 11 if incorporated, or Line 21 if unincorporated.</li> <li>6 Owner/Landlord's name</li> <li>Owner/Landlord's address (number and street)</li> </ul>	1 \$       00; or 10% of the total qualified rental retail location not to         1 \$       0       00         2       0       0       00         3       0       0       00         4       1       0       0       0
<ul> <li>business for a qualified retail owned location during the taxable year not to excremt paid by a qualified corporation or qualified unincorporated business for a exceed \$10,000.</li> <li>1 Amount of federal gross receipts or sales. <i>Do not make claim if \$3m or more.</i></li> <li>2 If tenant, amount of rent paid in taxable year 2024 on qualified retail location.</li> <li>3 Enter the Class 2 property taxes paid in 2024 on qualified owned retail location or 10% of rent paid in taxable year 2024 on qualified retail location.</li> <li>4 Property Tax Credit Limit.</li> <li>5 Small Retailer Property Tax Relief Credit. Enter the smaller of Line 3 or Line 4 here, and on Schedule UB, Line 11 if incorporated, or Line 21 if unincorporated.</li> <li>6 Owner/Landlord's name</li> </ul>	1 \$       00; or 10% of the total qualified rental retail location not to         1 \$       0       00         2       0       0       00         3       0       0       00         4       1       0       0       0
business for a qualified retail owned location during the taxable year not to excremt paid by a qualified corporation or qualified unincorporated business for a exceed \$10,000.         1 Amount of federal gross receipts or sales. Do not make claim if \$3m or more.         2 If tenant, amount of rent paid in taxable year 2024 on qualified retail location.         3 Enter the Class 2 property taxes paid in 2024 on qualified owned retail location.         4 Property Tax Credit Limit.         5 Small Retailer Property Tax Relief Credit. Enter the smaller of Line 3 or Line 4 here, and on Schedule UB, Line 11 if incorporated, or Line 21 if unincorporated.         6 Owner/Landlord's name         Owner/Landlord's address (number and street)	1 \$       000; or 10% of the total qualified rental retail location not to         1 \$       000         2       000         3       000         4       100       000         5       000
business for a qualified retail owned location during the taxable year not to excremt paid by a qualified corporation or qualified unincorporated business for a exceed \$10,000.         1 Amount of federal gross receipts or sales. Do not make claim if \$3m or more.         2 If tenant, amount of rent paid in taxable year 2024 on qualified retail location.         3 Enter the Class 2 property taxes paid in 2024 on qualified owned retail location.         4 Property Tax Credit Limit.         5 Small Retailer Property Tax Relief Credit. Enter the smaller of Line 3 or Line 4 here, and on Schedule UB, Line 11 if incorporated, or Line 21 if unincorporated.         6 Owner/Landlord's name         Owner/Landlord's address (number and street)         Telephone number	1       1

## Instructions for Schedule SR Small Retailer Property Tax Relief Credit

For taxable years starting January 1, 2024, a qualified corporation, or a qualified unincorporated business, may claim a credit against corporate or unincorporated business franchise tax as follows:

(1) a tax credit equal to 10% of the total rent paid by the qualified corporation/qualified unincorporated business for a qualified rental retail location during the taxable year not to exceed \$10,000: or

(2) a tax credit equal to the total Class 2 real property taxes paid by the qualified corporation/qualified unincorporated business for a qualified retail owned location during the taxable year not to exceed the lesser of the real property tax paid during the taxable year or \$10,000.

The credit in any one taxable year may exceed the qualified corporation/qualified unincorporated business's franchise tax liability, including any minimum tax due for that taxable year, and is refundable to the qualified corporation/qualified unincorporated business claiming the credit.

The credit does not apply if the qualified corporation/qualified unincorporated business is exempt from or receives any tax credits towards its real property tax, or if the qualified rental retail location or qualified owned retail location is otherwise exempt from real property tax.

### Qualified Corporation/Qualified Unincorporated Business Defined

The terms "qualified corporation" or "qualified unincorporated business" mean a corporation or unincorporated business that: is engaged in the business of making sales at retail and files a sales tax return reflecting those sales; has less than \$3,000,000 in federal gross receipts or sales; and is current on all District tax filings and payments.

## Qualified Retail Rental Location/Qualified Retail Owned Location Defined

The terms "qualified retail rental location" or "qualified retail owned location" mean a building or part of a building in the District that during the taxable year is: a retail establishment, the premises in which the business of selling tangible personal property is conducted, or in or from which any retail sales are made; the primary place of the retail business of the qualified corporation/ qualified unincorporated business; leased or owned by the qualified corporation/qualified unincorporated business; classified, in whole or in part, as Class 2 Property as defined in DC Code §47-813; and has obtained a Certificate of Occupancy for commercial use.

### Tax-Exempt and Government Properties

Businesses that lease a qualified retail rental location or own a qualified retail owned location that is exempt from real property taxation by the District (including government-owned buildings) are not eligible to claim this credit.

### Line Instructions

**Line 1** Enter the total amount of federal gross receipts or sales. If you have federal gross receipts or sales of \$3 million or more you are ineligible to claim the credit.

**Line 2** If you are a tenant, enter the amount of rent paid on the qualified retail rental location in taxable year 2024.

**Line 3** If you are an owner, enter the amount of Class 2 real property taxes paid on the qualified retail owned location in 2024, or, if you are a tenant, enter the amount of 10% of the rent paid on the qualified retail rental location in taxable year 2024.

Line 4 The credit limit is \$10,000.

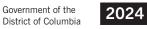
**Line 5** Enter the smaller of Line 3 or Line 4 on Line 5. This is the amount of the credit that may be claimed. Enter the Line 5 amount on Schedule UB, Line 11 if incorporated, or Line 21 if unincorporated.

**Line 6** For the qualified retail location, enter the Owner or Landlord's name, address and telephone number.

**Line 7** If the property is a qualified retail owned location, enter the Square number, Suffix number and Lot number for the property as it appears on your real property tax bill or assessment.

**Note:** In addition to other requirements as listed above, all businesses must have a sales and use tax account with the DC Office of Tax and Revenue and file all required required returns in order to qualify for this credit. The Schedule SR cannot be filed as a standalone return. It must be filed with Schedule UB and the D-20 Corporation Franchise Tax Return, or the D-30 Unincorporated Franchise Tax Return, as applicable. A business with multiple locations in the District may claim the credit for only one property owned or leased.





## Combined Group Members' Schedule NOTE: READ INSTRUCTIONS BEFORE Important: Print in CAPITAL letters using black ink.

COMPLETING THIS FORM



				O Worldwide	9
Taxpayer Identification Number of I	Designated Agent	Taxable year ending N	IMDDYYYY N	umber of members in	the combined group
Name of Designated Agent			Т	elephone number	
Business mailing address line #1					
Business mailing address line #2					
			State Zip Coo		
City			State Zip Coo	Je + 4	
A	В	С	D	E	F
List the designated agent and all combined members	Taxpayer Identification Number	Was a separate DC franchise tax return filed in the prior year?	Is the member new to the combined group?	Was gross income received from District sources?	Does the member have nexus in DC?
		Yes	Yes	Yes	Yes
		Yes	Yes	Yes	Yes
		Yes	Yes	Yes	Yes
		Yes	Yes	Yes	Yes
		Yes	Yes	Yes	Yes
		Yes	Yes	Yes	Yes
		Yes	Yes	Yes	Yes
		Yes	Yes	Yes	Yes
		Yes	Yes	Yes	Yes
		Yes	Yes	Yes	Yes
		Yes	Yes	Yes	Yes
		Yes	Yes	Yes	Yes
		Yes	Yes	Yes	Yes
		Yes	Yes	Yes	Yes

Note: If more than 14 combined members, continue list on a separate sheet of paper.

## **Combined Group Members' Schedule**

## Instructions

It is necessary to identify each member of the DC Combined Group subject to the franchise tax.

Attach a copy of Federal Forms 851, 5471, and 8975 (including Schedule A).

File this schedule each year that a DC Combined Report is filed.

Enter the number of members in the combined group.

**Column A** - List the designated agent and all combined members included in the DC Combined Report.

**Column B** - Give the Taxpayer Identification Number (TIN) for each member listed.

**Column C** - Indicate if each member listed filed a separate DC franchise tax return in the prior tax year.

**Column D** - Indicate if any members are new to the DC Combined Group.

**Column E** - Indicate if the member received gross income from DC sources.

**Column F** - Indicate if the member has nexus in DC.



## Worldwide Combined Reporting Election Form



Taxpayer Identification Number of Designated Agent	Taxable Year YYYY	Worldwide
Name of Designated Agent		Telephone number
Business address line #1		
Business address line #2		
City	State	Zip code +4
In accordance with the provisions of DC Official Code hereby made to report on a worldwide unitary combine		ne combined reporting regulations, election is
• A worldwide unitary combined reporting election is bi thereafter for a period of ten years.	inding for and applica	able to the tax year it is made and all years
<ul> <li>It may be withdrawn or reinstituted after withdrawal, request for reasonable cause based on extraordinary h policy and only with the written permission from the</li> </ul>	hardship due to unfor	reseen changes in DC tax statutes, law or
• Upon the expiration of the ten-year period, a taxpayer election.	r may withdraw from	the worldwide unitary combined reporting
• Withdrawal must be made in writing within one year years, subject to the same conditions as applied to the		ne election and is binding for a period of ten
Date Beginning Tax Period: MMDDYYYY	Date End	ing Tax Period: MMDDYYYY
Authorized Signature		
Printed Name	Date	
Under penalties of law, I declare that the designated agent has authorized this form and the information contained herein is,		

Government of the District of Columbia QHTC Corporate Business Tax Credits (File With Form D-20) 2 4 0 2 1 C 1 1 Official Use Only: VEN	0 0 0 0 0 NDOR ID# 0000
Tax Return Year Beginning, 20 and ending, 20	Initial year of
TAXPAYER IDENTIFICATION NUMBER:	certification as QHTC
BUSINESS NAME AS SHOWN ON TAX RETURN FORM D-20:	
PART A – TAX CREDIT FOR 5% OF WAGES PAID TO QUALIFIED EMPLOYEES DURING THE FIRST 24 MONTHS OF EMPLOYMENT	3
1. Number of eligible employees	
2. Total Wages paid during this period to Qualified Employees	\$
3. Tax credit – The credit per employee is limited to the lesser of 5% of the employee's wages or \$3,000. (From FP-333, Line 12, FR-399 QHTC Instruction Book).	\$
PART B – TAX CREDIT FOR 50% OF WAGES PAID TO QUALIFIED DISADVANTAGED EMPLOYEES DURING THE FIRST 24 MONTHS OF EMPLOYME	INT
1. Employees eligible in First year 2. Months in First year	
3. Total Wages paid during tax year 20_ to Qualified Disadvantaged Employees	\$
4. Tax credit -The credit is 50% of qualified disadvantaged employee wages paid during the first 24 months of	f \$
employment beginning after December 31, 2000, not to exceed \$15,000 per employee per year. (From FP-334, Line 13, FR-399 QHTC Instruction Book).	L
PART C — TAX CREDIT FOR THE COSTS OF RETRAINING QUALIFIED DISADVANTAGED EMPLOYEES DURING THE FIRST 18 MONTHS OF THEIR EMPLOY!	MENT
<ol> <li>Number of employees eligible, first 12 months.</li> <li>Total expenditures for retraining Qualified Disadvantaged Employees paid or incurred during this period.</li> </ol>	\$
3. Amount of Retraining Costs Tax Credit	\$
(Limited to \$10,000 per employee for retraining costs incurred during the first 18 months of employmen beginning after December 31, 2000.) From Retraining Costs Tax Credit Worksheet, FR-399 QHTC Instruction Book.	t
PART D – SUMMARY OF QHTC TAX CREDITS	
Non-refundable credits	
1a. Qualified Employee Wages Tax Credit (Part A , Line 3) plus any carryover*	\$
b. Amount of credit used this return	\$
c. Amount of credit carried forward	. \$
2. Qualified Disadvantaged Employee Wages Tax Credit (Part B, Line 4)	. \$
3. Retraining Costs Tax Credit (Part C, Line 3)	\$
4a. Total non-refundable QHTC Tax Credits used this return	
b. Total non-refundable QHTC Tax Credits carried forward (Line 1C)	. \$
*Note: This credit may not be carried forward unless the credit was obtained for wages of a qualified employee hired b	

## **INSTRUCTIONS FOR FORM D-20CR**

#### Who may use Form D-20CR?

A business which is a corporation, including a Limited Liability Company (LLC) which has elected to be treated as a corporation for Federal tax purposes and is certified as a Qualified High Technology Company (QHTC) may file a Form D-20CR to claim the applicable credits listed on Form D-20CR.

#### Should the Certification of Gross Revenue Worksheet be submitted with the Form D-20CR?

Yes, it must be submitted in the first year that the business is a QHTC for six or more months, and in all subsequent years.

#### Which forms are required to claim QHTC credits?

A company must file a DC corporate franchise tax return (D-20) to claim the credits entered on the Form D-20CR. The QHTC Self-Certification on <u>MyTax.DC.gov</u> must also be completed. (This is required even if the company has been previously certified as a QHTC.)

#### **Claiming a Tax Credit Carryover**

When claiming a tax credit carryover on your return please attach a copy of your form D-20CR for the year(s) from which the carryover originated.

#### Part A - Tax credit for wages paid to qualified employees during the first 24 months of employment

An incorporated QHTC is allowed a credit against the corporate franchise tax equal to the lesser of 5% of the wages paid during the first 24 calendar months to a qualified employee, or \$3,000 per qualified employee. The qualified employee must be hired after December 31, 2017 and employed in DC by the QHTC in the "permitted activities." This credit may be carried forward for 10 years if the amount of the credit allowable under this section was obtained for wages of a qualified employee hired before October 1, 2019. Use the FP-333 "Tax Credit For Wages Paid To Qualified Employees" from the FR-399 QHTC Instruction Book to determine the amount of this credit.

## Part B - Tax credit for 50% of the wages paid to qualified disadvantaged employees during the first 24 months of employment

An incorporated QHTC is allowed a credit against its corporate franchise tax equal to the lesser of 50% of the wages paid to each qualified disadvantaged employee during the first 24 calendar months of employment, or \$15,000 per employee. The credit may not be carried forward. Use the FP-334 "Tax Credit For Wages Paid To Qualified Disadvantaged Employees" from the FR-399 QHTC Instruction Book to determine the amount of this credit.

#### Part C - Tax credit for the costs of retraining qualified disadvantaged employees during the first 18 months of

**employment** An incorporated QHTC is allowed a credit against the corporate franchise tax for expenditures paid or incurred during the taxable year for retraining qualified disadvantaged employee(s). See DC Code §47-1817.04. The credit claimed under this section is limited to the lesser of the costs of retraining, or \$10,000 for each qualified disadvantaged employee during the first 18 months of employment. This credit may not be carried forward. Use the Retraining Costs Tax Credit Worksheet in the FR-399 QHTC Instruction Book to determine the amount of this credit.

#### Part D- Summary of QHTC tax credits

This is a summary of the tax credits claimed in Parts A through C. Copy the correct lines when completing Part D. Enter the amount of non-refundable credits from Line 4a of Part D on Schedule UB, Line 2.

\*Note: "TYBA" means "tax year beginning after".

	Imp	Government of the District of Columbia 2024 D-20 Corpo France France Columbia	oration chise Tax	< Return					
	Тах	payer Identification Number (TIN) Numb	er of business	locations	Тах р	eriod ending (MMDDY	YYY)	OFFICIAL USE ONLY	
		In DC:	Outside D					Vendor ID# 0000	
	Nam	ne of corporation	outside b			Fill in if Ame	nded Return Fill in	if Combined Report* *You must fill in the Designat	od Ago
						Fill in 🔵 if Final	Return	info below	eu Agei
	Busir	ness mailing address #1				Fill in O if 52-5	3 week filer Fill in	if Worldwide** **Worldwide form must be fil this return	led with
							Fill in		
	Busi	ness mailing address #2					Fill in	if QHTC located in DC E	Ballpar
								TIF Area	
	City				St	tate Zip Code	+ 4		
	Desi	gnated Agent Name				Designate	d Agent TIN		
							Enter dollar ar	nounts only	
		AD INSTRUCTIONS BEFORE PREPARING RETURN • (To allo	cate non-busine	ss Items, see instruc	tions)			ninus, enter amount and fill in	
	1	Gross receipts, minus returns and allowances	(			1 \$			00
GROSS INCOME	2	Cost of goods sold (from D-20 Schedule A) and, (attach statement)	or operation	ons		2 \$			00
	3	Gross profit from sales and/or operations Line 1 minus Line 2		Fill in if minus:	$\bigcirc$	3 \$			00
	4	Dividends from Form D-20, Schedule B				4 \$			00
SSC	5	Interest (attach statement)		5 \$			00		
GR(	6	Gross rental income from D-20, Schedule I, Column	3, Line 6			6 \$			00
	7	Gross royalties (attach statement)				7 \$			00
	8(a	) Net capital gain (loss) (attach a copy of your federal		8(a)\$			00		
	(b	(b) Ordinary gain (loss) from Part II, fed. Form 4797, (attach copy) Fill in if minus:							00
	9	Capital gains deferred on federal return due to Qualified Opportunity Fund	investmen	t in a federal		9 \$			00
	10	Other income (loss) (attach statement)		Fill in if minus:		10 \$			00
	11	Total gross income. Add Lines 3-10.		Fill in if minus:		11 \$			00
	12	Compensation of officers from Form D-20, Schedu	le C			12 \$			00
	13	Salaries and wages				13 \$			00
	14	Repairs				14 \$			00
S	15	Bad debts				15 \$			00
NOI	16	Rent				16 \$			00
DEDUCTIONS	17	Taxes from Form D-20, Schedule D				17 \$			00
DEI	18(	a) Interest payments	\$		00				
	(	b) Minus nondeductible payments to related entities	\$		00 =	18c\$			00
	19	Contributions and/or gifts (attach statement)				19 \$			00
	20	Amortization (attach a copy of your federal Form 4	562)			20 \$			00
	21	Depreciation (attach a copy of your federal Form 48 any additional IRC 179 expenses or IRC 168(k) depr		include		21 \$			00
	22	Depletion (attach statement)				22 \$			00
	<b>2</b> 3a	) Enter royalty payments made	\$		00				

00 = 23c§

(b) Minus nondeductible payments to related entities  $\$ 

D-20	FORM,	PAGE 2
------	-------	--------

Taxpayer Name	:

Taxpayer Identification Number:

24       Pension, profit-sharing plans       24       \$       24       \$       24       \$       24       \$       24       \$       26       \$       25       Capital gains deferred due to DC approved investment in a DC Qualified Opportunity Fund       25       \$       26       \$       26       \$       26       \$       26       \$       26       \$       26       \$       26       \$       26       \$       26       \$       26       \$       27	
20       20 <td< td=""><td>00 00 00 00</td></td<>	00 00 00 00
20       20 <td< td=""><td>.00 .00 .00</td></td<>	.00 .00 .00
28       Net income Line 11 minus Line 27.       Fill in if minus:       28       28       28       28       28       28       28       28       28       28       28       28       29       29a       20a	00
29       (a) Non-business income/state adjustment (attach statement)       Fill in if minus:       29a\$       29a\$       29a\$         (b) Expense related to non-business income (attach statement)       29b\$       20c\$       29b\$       20c\$	00
(b) Expense related to non-business income (attach statement)       29b\$       29b\$ <t< td=""><td></td></t<>	
(b) Expense related to non-business income (attach statement)       29b\$       29b\$ <t< td=""><td></td></t<>	
(c) 29(a) minus 29(b)Fill in if minus:29c29c30Net income subject to apportionment Line 28 minus Line 29(c)Fill in if minus:3030	
30 Net income subject to apportionment       Fill in if minus:       30 \$         30 Line 28 minus Line 29(c)       30 \$	.00
Line 28 minus Line 29(c)	00
31 DC apportionment factor from Form D-20, Schedule F, Col. 3, Line 5.       31         If Combined Report, from Combined Reporting Schedule 2A, Col. 3, Line 9.       31	
32 Net income from trade or business apportioned to DC Line 30 amount multiplied by Line 31 factor.       Fill in if minus:       32 \$	.00
33 Other income/deductions attributable to DC (attach statement - see instructions)       Fill in if minus:       33 \$ 10 10 10 10 10 10 10 10 10 10 10 10 10	.00
34 Total taxable income before apportioned NOL deduction Line 32 plus or minus Line 33.       Fill in if minus:       34 \$       34 \$	.00
35 Apportioned NOL deduction (Losses occurring in year 2000 and later)* 35 \$ 3 4 4 4 4	.00
*(Losses occurring in tax year 2018 or later are limited to 80%. See instructions.)	
36 Total DC taxable income. Line 34 minus Line 35.   Fill in if minus:   36 \$	.00
37 Tax: 8.25% of Line 36.     37 \$	.00
38 Minus nonrefundable credits from Schedule UB, Line 9   38 \$	.00
39 Total DC gross receipts from Line '4' MTLGR Worksheet \$	
40 Net tax. Line 37 minus Line 38. The minimum tax is \$250 if DC gross receipts	.00
41 Daymont and refundable credite.	00
(a) Tax paid, if any, with request for an extension of time to file	
(b) Tax paid, if any, with original return if this is an amended return       41b\$         (c) 2024 estimated franchise tax payments       41c\$	
(c) 2024 estimated tranchise tax payments       41c\$         (d) Refundable credits from Schedule UB, Line 12       41d\$	00
410 410 410 410 410 410 410 410 410 410	00
43 Total payments and credits. Add Lines 41(a) through 41(d). Do not include Line 42. 43 \$	00
44 Estimated tax interest (Fill in oval if D-2220 attached) 44 \$	00
45 Total Amount Due. If Line 43 is smaller than the total of Lines 40 and 44, enter amount due. Will this payment come from an account outside of the U.S.? Yes No See instructions.	.00
<ul> <li>Will this payment come from an account outside of the U.S.? Yes No See instructions.</li> <li>46 Overpayment. If Line 43 is larger than the total of Lines 40 and 44, enter amount overpaid.</li> <li>46 \$</li> </ul>	.00
47 Amount you want to apply to your 2025 estimated franchise tax. 47 \$	.00
48 Amount to be refunded. Line 46 minus Line 47.   48 \$	00
Third party designee To authorize another person to discuss this return with OTR, fill in here and enter the name and phone number of t	
Designee's name Phone number	
PLEASE Under penalties of law, I declare that I have examined this return and, to the best of my knowledge, it is correct. Declaration of paid preparer is based on the in SIGN	formation available to the preparer.
HERE	
Officer's signature Title Date Telephone nu	umber of person to contact
PAID PREPARER	
ONLY         Preparer's signature (if other than taxpayer)         Date         Firm name         Firm addr           If you want to allow the preparer to discuss this ref         If you want to allow the preparer to discuss this ref         If you want to allow the preparer to discuss this ref	
Preparer's PTIN of Tax and Revenue fill in the oval.	

Taxpayer Name:

Taxpayer Identification Number:



Schedule A - Cost of Goods Sold (See specific instructions for Line 2.)			Schedule B - Dividends (See specific instructions for Line 4.)					
1. Inventory at beginning of year	\$		NAME AND ADDRESS OF DECLARING CORPORATION				AMOUNT	
<ol> <li>Merchandise bought for manufacture or sale</li> </ol>							\$	
5								
3. Salaries and wages								
<ol> <li>Other costs per books (attach statement)</li></ol>								
5. Total	\$							
6. Minus: Inventory at end of tax year								
7. Cost of goods sold (Enter here and on D-20 Line 2.)	\$							
Method of inventory valuation:								
			Total I	Dividends				
			Minus	s deduction for Su	bpart F Income.		\$	
				s deduction for div y-owned subsidary		rom		
			ΤΟΤΑ	L (Enter here and	on D-20. Line 4.	)	\$	
Schedule C - Compensation of officers (See spec	ific instructior	ns for Line					ded.)	
Col. 1	Col. 2	Col. Percent o		Percent of ( Stock (		Col. 6	Col. 7 Expense	
Name and Address of Officer	Official Title	Devote	d to	Col. 4 Common	Col.5 Preferred	Amount of Compensation	Account	
			%	%	%	\$	\$	
			0/	0/	0/			
			%	%	%			
			%	%	%			
TOTAL COMPENSATION OF OFFICERS (Enter here an	nd on D-20, L	ine 12.)				\$		
Schedule D - Taxes (See specific instructions fo	r Line 17.)							
EXPLANATION	AN	IOUNT			EXPLANATION		AMOUNT	_
	\$						\$	
			_					
			Т	OTAL (Enter here	and on D-20, Lin	e 17.)	\$	
Schedule E - Reconciliation of the net income r	eported on F	Federal a					- <b>!</b> ·	
1. Taxable income before net operating loss deduction and sp deductions (page 1 of your Federal corporate return).	ecial \$		7. T	fotal DC taxable in	come reported (fr	om D-20, Line 36.	\$	
UNALLOWABLE DEDUCTIONS AND ADDITIONAL INCOME								
2. Income taxes (see specific instructions for Line 17).			NO	N-TAXABLE INCO	ME AND ADDITIC	NAL DEDUCTION	S	
3. DC income taxes and franchise taxes imposed by DC Revenue Act of 1947, as amended.			8. N	Net income apport	ioned or allocated	I to outside DC.		
<ol> <li>Interest on obligations of states, territories of the U.S. or any Political Subdivision thereof.</li> </ol>			9. Other non-taxable income and additional deductions including NOL (itemize):					
<ol> <li>Other unallowable deductions and additional income (itemize, include additional federal depreciation and additional IRC § 179 expenses).</li> </ol>				a)				
(a)			(	b)				
6. TOTAL of Lines 1–5.	\$		10	. TOTAL of Lines 7	7, 8 and 9.		\$	
	<u> </u>						1	

Taxpayer Name:

Taxpayer Identification Number:



.

Schedule F - DC apportionment factor (See instructions) Note: If this is a combined report do not use Schedule F to derive the apportionment factor for the group. .eave Schedule F blank. Use Combined Reporting Schedule 2A, Line 9 instead.								
Round cents to the nearest dollar.	Carry all factors to six decimal places and truncate.							
For all businesses other than financial institutions: 1. <b>SALES FACTOR:</b> All gross receipts of the business other	Column 1: TOTAL	Column 2: in DC		Column 3: Factor (Column 2 divided by Column 1)				
than gross receipts from non-business income.	\$	00 \$	.00					
For Financial Institutions:								
2. <b>SALES FACTOR:</b> All gross income of the financial institution other than gross income from non-business income.	\$	00 \$	.00					
3. <b>PAYROLL FACTOR:</b> Total compensation paid or accrued by the financial institution.	\$	.00 \$	.00					
4. SUM OF FACTORS: (For Financial Institutions add Lines 2 and 3	of Column 3)			•				

5. DC APPORTIONMENT FACTOR: For businesses other than financial institutions enter the number from Line 1, Column 3. Enter on D-20, Line 31. For financial institutions divide Line 4, Column 3 by 2. Enter on D-20, Line 31.

Schedule G - Balance Sheets		Beginning o	f Taxable Year	End of Taxable Year	
		(A) Amount	(B) Total	(A) Amount	(B) Total
	1. Cash				
	2. Trade notes and accounts receivable				
	(a) MINUS: Allowance for bad debts				
	3. Inventories				
	4. Gov't obligations: (a) U.S. and its instrumentalities				
	(b) States, subdivisions thereof, etc				
S	5. Other current assets (attach statement)				
Ĕ	6. Loans to stockholders			]	
SS	7. Mortgage and real estate loans				
۷	8. Other investments (attach statement)				
	9. Buildings and other fixed depreciable assets				
	(a) MINUS: Accumulated depreciation				
	10. Depletable assets				
	(a) MINUS: Accumulated depletion				
	11. Land (net of any amortization)				
	12. Intangible assets (amortizable only)				
	(a) MINUS: Accumulated amortization				
	13. Other assets (attach statement)				
	14. TOTAL ASSETS				
	15. Accounts payable				
Ľ	16. Mortgages, notes, bonds payable in less than 1 year.				
ITA	17. Other current liabilities (attach statement)				
CAPI	18. Loans from stockholders				
	19. Mortgages, notes, bonds payable in 1 year or more				
AND	20. Other liabilities (attach statement)				
A	21. Capital stock: (a) Preferred stock				
ŝ	(b) Common stock				
BILITIES	22. Paid-in or capital surplus (attach statement)				
Ξ	23. Retained earnings - Appropriated (attach statement)				
B	24. Retained earnings - Unappropriated				
LIA	25. MINUS: Cost of treasury stock		( )		( )
_	26. TOTAL LIABILITIES AND CAPITAL				

D-20 FORM, PAGE 5

Taxpayer Name:

Taxpayer Identification Number:



Schedule H-1 – Reconciliation of Income (Loss) per Books With Income (Loss) per Return								
1. Net income per books	. \$	7. Income recorded on books this year and not	\$					
2. Federal income tax		included in this return (itemize). Tax-exempt interest \$						
3. Excess of capital losses over capital gains								
4. Taxable income not recorded on books this year (itemize)								
		8. Deductions on this tax return and not charged						
5. Expenses recorded on books this year and not deducted on this return (itemize).		against book income this year (itemize).						
		(a) Depreciation \$						
(a) Depreciation \$		(b) Depletion \$						
(b) Depletion\$		9. TOTAL of Lines 7 and 8	\$					
6. TOTAL of Lines 1 through 5	\$	10. Taxable Income (federal Form 1120, page 1, line 28 should equal Line 6 minus Line 9 of this Schedule.)	\$					
Schedule H-2 – Analysis of Unappropriated F	Retained Earnings per B	ooks						
1. Balance at beginning of year	\$	5. Distributions: (a) Cash	\$					
2. Net income per books		(b) Stock						
·		- (c) Property						
3. Other increases (itemize)		6. Other decreases (itemize).						
			]					
		7. TOTAL of Lines 5 and 6	\$					
4. TOTAL of Lines 1, 2 and 3.	\$	8. Balance at end of year (Line 4 minus Line 7)	\$					

#### Schedule I – Income from Rent

Col. 1: Address of Property	Col. 2: Kind of Property	Col. 3: Gross Amount of Rent	Col. 4: Depreciation* or Amortization (Per Federal Form 4562)	Col. 5: Repairs Explain in Sch. I-1	Col. 6: Taxes, Interest and other Expenses* (Explain in Sch. I-1)
1		\$	\$	\$	\$
2					
3					
4					
5					
6. TOTAL (Enter the total of Column	1 3 on D-20, Line 6.	\$	\$	\$	\$

Enter total of Column 4, 5, and 6 on appropriate deduction lines.)

\*excludes federal depreciation and additional IRC §179 expenses.

Schedule I-1 – Explanation of deductions claimed in Columns 5 and 6 of Schedule I.

Column No.	Explanation	Amount	Column No.	Explanation	Amount
		\$			\$

Taxpayer Name:

\*



Taxpayer Identification Number:

Schedule K- Disregarded Entities (Name and TIN for any single member limited liability company that is treated as a disregarded entity for District franchise tax burposes, whose income is included in the income reported on this return, and which is doing business in the District). (See instructions.)							
Disregarded Entity Name				TIN			
		-					
		-					
Supplemental Information	2()						
1. STATE OR COUNTRY OF INCORPORATION	2.(a) DATE OF INCORPORATIO	N 2.(b) D/		S SERVICE CENTER WH AS FILED FOR PERIOD C	ERE FEDERAL RETURN COVERED BY THIS RETURN:		
4. THE CORPORATION'S BOOKS ARE IN THE CARE OF –		5. LOC/	ATED AT -				
<ol> <li>During 2024, has the Internal Revenue Service adjustments to your federal income tax return, returns with the IRS? YES NO</li> </ol>		ed	If you have already provided a detailed statement, enter t				
If "YES," please submit separately a detailed st submitted, to the address shown in the instruct			it was sent.		MM/DD/YYYY		
7. Is this corporation unitary with another entity?	─ YES	◯ NO	If yes, explain:				
8. Is this return made on the accrual basis?	◯ YES	◯ NO	If no, indicate basis used:	Cash Basis	Other (specify)		
9. Did you file a franchise tax return with DC for the year 2023?	◯ YES	◯ NO	If no, state reason				
10. Did you withhold DC income tax from wages pa DC resident employees during 2024?	id to your YES	◯ NO	If no, state reason:				
<ol> <li>Did you file annual information returns, federal 1 and 1099, relating to payment of dividends and 2024?</li> </ol>		○ NO					
12. (a) Has the business been terminated?	◯ YES	◯ NO	If yes, explain and give da	ite:			
(b) Have you moved out of DC?	◯ YES	◯ NO					
13. Did you file an annual ballpark fee return?	◯ YES	◯ NO					

\*Schedule J has been deleted.









Important: Print in CAPITAL letters using black ink. Attach to your Form D-20 or D-30.

Тах	payerIdentification Number Fill in 🧼 if FEIN Fill in 🔵 if filing a D-20 Return		
	Fill in if SSN Fill in if filing a D-30 Return	1	
Ent	er your business name		
D-2	20 Return		
No	nrefundable Credits (Nonrefundable Credits may not be applied against the required minimum tax	;)	~ ~
1	Economic Development Zone Incentives Credits (see worksheet).	1 \$	00
2	Qualified High Technology Company Credits from Part D, Line 4a, DC Form D-20CR.	2 \$	00
3	Organ and Bone Marrow Donor Credit (see computation on reverse side).	3 \$	00
4	Job Growth Incentive Act	4 \$	00
5	Enter alternative fuel credits. See instructions 5a Alternative fuel infrastructure. 5 00 # of stations		
	5b Alternative fuel vehicle conversion.		
	# of vehicles Add Lines 5a and 5b only and enter here.	5 \$	00
6	DHCD Rental Accommodations Division Housing Provider Credit (see instructions)	6 \$	00
7	Employer-assisted Home Purchase Tax Credit (see computation on reverse side). 7a	7 \$	00
8	DC Low-Income Housing Tax Credit (see <i>instructions</i> ). # of <i>employees</i>	8 \$	00
9	Total the nonrefundable D-20 credits (Lines 1-8), enter here and on Form D-20, Line 38.	9 \$	00
Do	fundable Credits		
10	RESERVED	10 \$	00
11	Small Retailer Property Tax Relief Credit		00
12	Total the refundable D-20 credits, enter here and on Form D-20, Line 41(d).	12 \$	00
<b>D-</b> 3	30 Return		
No	nrefundable Credits (Nonrefundable Credits may not be applied against the required minimum tax		00
13	Economic Development Zone Incentives Credit (see worksheet).	13 \$	
14	Organ and Bone Marrow Donor Credit (see computation on reverse side)	14 \$	00
15	Job Growth Incentive Act	15 \$	00
16	Enter alternative fuel credits. See instructions 16a Alternative fuel infrastructure. # of stations		
	16b Alternative fuel vehicle conversion. # of vehicles		
	Add Lines 16a and 16b only and enter here.	16 \$	00
17	DHCD Rental Accommodations Division Housing Provider Credit (see instructions)	17 \$	00
18	Employer-assisted Home Purchase Tax Credit (see computation on reverse side). 18a	18 \$	00
19	DC Low-Income Housing Tax Credit (see instructions). # of employees	19 \$	00
20	Total the nonrefundable D-30 credits (Lines 13-19), enter here and on Form D-30, Line 38.	20 \$	00
	fundable Credits	21 \$	00
21	Small Retailer Property Tax Relief Credit		00
22	Total the refundable D-30 credits, enter here and on Form D-30, Line 41(d).	22 \$	00

Revised 08/2024

Schedule UB Instructions - Qualified High Technology Companies

If you claim credits on Line 2 above, attach a copy of your DC Form D-20CR to the D-20.

#### Organ and Bone Marrow Donor Credit

An employer who provides an employee with paid leave to donate an organ (up to 30 days leave) or to donate bone marrow (up to 7 days leave) is eligible to claim a credit against the franchise tax. The credit is equal to 25% of the salary paid to the employee during the leave period. If you take the credit, you may not also take a deduction for the salary paid to the donor employee for that period. This credit is not available if the employee is eligible for leave under the Family and Medical Leave Act of 1993.

	Organ and Pan	a Marrow Danar Cradit	
	-	e Marrow Donor Credit	
Column 1 Credit Category	Column 2 Total Paid Leave	Column 3 Leave Credit Calculation	Column 4 Total Credit
Organ Donor(s)	Total Paid Leave Wages \$	Col 2 amt. × 25% \$	\$
Bone Marrow Donor(s)	Total Paid Leave Wages \$	Col 2 amt. × 25% \$	\$
		Total of Col. 4. Enter here and on Schedule UB.*	\$
	•	*Line 3 of Schedule UB for Line 14 of Schedule UB for	
		Home Purchase Tax Creater the Purchase Tax Cre	dit
1. Number of Eli	gible Employees	]	
	meownership Assistanc	- ce provided eesx 50%	\$
3. Tax Credit (Cannot excee Employee)	d Line 2 amount and li	mited to \$2,500 per Eligible	\$

### Enter amount from Line 3 on Line 7 of Schedule UB for D-20 filers, or Line 18 of Schedule UB for D-30 filers.

Employer-Assisted Home Purchase Tax Credit

An employer who provides homeownership assistance to eligible employees through a certified home purchase program may be eligible to claim a credit against the franchise tax if certain conditions are met. See instructions and DC Code Section 47-1807.07 for further details.

#### SCHEDULE SR Small Retailer 2024



**t** Government of the

Government of the District of Columbia Important: Read eligibility requirements before completing.	
Taxpayor Identification Number	SE ONLY Vendor ID#0000
Fill in if FEIN Fill in if filing a D-20 F Fill in if SSN Fill in if filing a D-30 F Enter your business name	
Mailing address (number, street and suite number if applicable)	
City State	Zip Code +4
Address of Class 2 DC Property (number, street and suite number if applicable) for which you are claiming the	rredit (if different from above)
City State	Zip Code +4
Certificate of Occupancy Permit Number	
If member of a Combined Group, Taxpayer Identification Number of Designated Agent	
<ul> <li>Do not claim this credit if your qualified business is exempt from or receiproperty tax, or if the qualified rental retail location or the qualified owned retained property tax.</li> <li>The credit equals the total Class 2 real property taxes paid by a qualified corpubusiness for a qualified retail owned location during the taxable year not to exercise the total class 2 real property taxes paid by a qualified corpubusiness for a qualified retail owned location during the taxable year not to exercise the total class 2 real property taxes paid by a qualified corpubusiness for a qualified retail owned location during the taxable year not to exercise the total class 2 real property taxes paid by a qualified corpubusiness for a qualified retail owned location during the taxable year not to exercise the total class 2 real property taxes paid by a qualified corpubusiness for a qualified retail owned location during the taxable year not to exercise the total class 2 real property taxes paid by a qualified corpubusiness for a qualified retail owned location during the taxable year not to exercise the total class 2 real property taxes paid by a qualified corpubusiness for a qualified retail owned location during the taxable year not to exercise the taxable yea</li></ul>	tail location is otherwise exempt from
rent paid by a qualified corporation or qualified unincorporated business for a exceed \$10,000.	ceed \$10,000; or 10% of the total
rent paid by a qualified corporation or qualified unincorporated business for a	ceed \$10,000; or 10% of the total
rent paid by a qualified corporation or qualified unincorporated business for a exceed \$10,000.	ceed \$10,000; <i>or</i> 10% of the total qualified rental retail location not to 1 \$ .00
rent paid by a qualified corporation or qualified unincorporated business for a exceed \$10,000. 1 Amount of federal gross receipts or sales. <i>Do not make claim if \$3m or more.</i>	ceed \$10,000; or 10% of the total qualified rental retail location not to
<ul> <li>rent paid by a qualified corporation or qualified unincorporated business for a exceed \$10,000.</li> <li>1 Amount of federal gross receipts or sales. <i>Do not make claim if \$3m or more.</i></li> <li>2 If tenant, amount of rent paid in taxable year 2024 on qualified retail location.</li> <li>3 Enter the Class 2 property taxes paid in 2024 on qualified owned retail location</li> </ul>	ceed \$10,000; or 10% of the total qualified rental retail location not to         1 \$       .00         2       .00
<ul> <li>rent paid by a qualified corporation or qualified unincorporated business for a exceed \$10,000.</li> <li>1 Amount of federal gross receipts or sales. <i>Do not make claim if \$3m or more.</i></li> <li>2 If tenant, amount of rent paid in taxable year 2024 on qualified retail location.</li> <li>3 Enter the Class 2 property taxes paid in 2024 on qualified owned retail location or 10% of rent paid in taxable year 2024 on qualified rental retail location.</li> </ul>	1 \$       .00         2       .00         3       .00
<ul> <li>rent paid by a qualified corporation or qualified unincorporated business for a exceed \$10,000.</li> <li>1 Amount of federal gross receipts or sales. <i>Do not make claim if \$3m or more.</i></li> <li>2 If tenant, amount of rent paid in taxable year 2024 on qualified retail location.</li> <li>3 Enter the Class 2 property taxes paid in 2024 on qualified owned retail location or 10% of rent paid in taxable year 2024 on qualified rental retail location.</li> <li>4 Property Tax Credit Limit.</li> <li>5 Small Retailer Property Tax Relief Credit. Enter the smaller of Line 3 or Line 4 here,</li> </ul>	1       1
<ul> <li>rent paid by a qualified corporation or qualified unincorporated business for a exceed \$10,000.</li> <li>1 Amount of federal gross receipts or sales. <i>Do not make claim if \$3m or more.</i></li> <li>2 If tenant, amount of rent paid in taxable year 2024 on qualified retail location.</li> <li>3 Enter the Class 2 property taxes paid in 2024 on qualified owned retail location or 10% of rent paid in taxable year 2024 on qualified rental retail location.</li> <li>4 Property Tax Credit Limit.</li> <li>5 Small Retailer Property Tax Relief Credit. Enter the smaller of Line 3 or Line 4 here, and on Schedule UB, Line 11 if incorporated, or Line 21 if unincorporated.</li> <li>6 Owner/Landlord's name</li> </ul>	1       1
<ul> <li>rent paid by a qualified corporation or qualified unincorporated business for a exceed \$10,000.</li> <li>1 Amount of federal gross receipts or sales. <i>Do not make claim if \$3m or more.</i></li> <li>2 If tenant, amount of rent paid in taxable year 2024 on qualified retail location.</li> <li>3 Enter the Class 2 property taxes paid in 2024 on qualified owned retail location or 10% of rent paid in taxable year 2024 on qualified rental retail location.</li> <li>4 Property Tax Credit Limit.</li> <li>5 Small Retailer Property Tax Relief Credit. Enter the smaller of Line 3 or Line 4 here, and on Schedule UB, Line 11 if incorporated, or Line 21 if unincorporated.</li> </ul>	1       1
rent paid by a qualified corporation or qualified unincorporated business for a exceed \$10,000.  1 Amount of federal gross receipts or sales. <i>Do not make claim if \$3m or more.</i> 2 If tenant, amount of rent paid in taxable year 2024 on qualified retail location. 3 Enter the Class 2 property taxes paid in 2024 on qualified owned retail location or 10% of rent paid in taxable year 2024 on qualified rental retail location. 4 Property Tax Credit Limit. 5 Small Retailer Property Tax Relief Credit. Enter the smaller of Line 3 or Line 4 here, and on Schedule UB, Line 11 if incorporated, or Line 21 if unincorporated. 6 Owner/Landlord's name Owner/Landlord's address (number and street)	1       1
<ul> <li>rent paid by a qualified corporation or qualified unincorporated business for a exceed \$10,000.</li> <li>1 Amount of federal gross receipts or sales. <i>Do not make claim if \$3m or more.</i></li> <li>2 If tenant, amount of rent paid in taxable year 2024 on qualified retail location.</li> <li>3 Enter the Class 2 property taxes paid in 2024 on qualified owned retail location or 10% of rent paid in taxable year 2024 on qualified rental retail location.</li> <li>4 Property Tax Credit Limit.</li> <li>5 Small Retailer Property Tax Relief Credit. Enter the smaller of Line 3 or Line 4 here, and on Schedule UB, Line 11 if incorporated, or Line 21 if unincorporated.</li> <li>6 Owner/Landlord's name</li> </ul>	1       1
rent paid by a qualified corporation or qualified unincorporated business for a exceed \$10,000.         1 Amount of federal gross receipts or sales. Do not make claim if \$3m or more.         2 If tenant, amount of rent paid in taxable year 2024 on qualified retail location.         3 Enter the Class 2 property taxes paid in 2024 on qualified owned retail location or 10% of rent paid in taxable year 2024 on qualified rental retail location.         4 Property Tax Credit Limit.         5 Small Retailer Property Tax Relief Credit. Enter the smaller of Line 3 or Line 4 here, and on Schedule UB, Line 11 if incorporated, or Line 21 if unincorporated.         6 Owner/Landlord's name         Owner/Landlord's address (number and street)         Telephone number	1       1
rent paid by a qualified corporation or qualified unincorporated business for a exceed \$10,000.         1 Amount of federal gross receipts or sales. Do not make claim if \$3m or more.         2 If tenant, amount of rent paid in taxable year 2024 on qualified retail location.         3 Enter the Class 2 property taxes paid in 2024 on qualified owned retail location or 10% of rent paid in taxable year 2024 on qualified rental retail location.         4 Property Tax Credit Limit.         5 Small Retailer Property Tax Relief Credit. Enter the smaller of Line 3 or Line 4 here, and on Schedule UB, Line 11 if incorporated, or Line 21 if unincorporated.         6 Owner/Landlord's name         Owner/Landlord's address (number and street)         Telephone number	1       1

### Instructions for Schedule SR Small Retailer Property Tax Relief Credit

For taxable years starting January 1, 2024, a qualified corporation, or a qualified unincorporated business, may claim a credit against corporate or unincorporated business franchise tax as follows:

(1) a tax credit equal to 10% of the total rent paid by the qualified corporation/qualified unincorporated business for a qualified rental retail location during the taxable year not to exceed \$10,000: or

(2) a tax credit equal to the total Class 2 real property taxes paid by the qualified corporation/qualified unincorporated business for a qualified retail owned location during the taxable year not to exceed the lesser of the real property tax paid during the taxable year or \$10,000.

The credit in any one taxable year may exceed the qualified corporation/qualified unincorporated business's franchise tax liability, including any minimum tax due for that taxable year, and is refundable to the qualified corporation/qualified unincorporated business claiming the credit.

The credit does not apply if the qualified corporation/qualified unincorporated business is exempt from or receives any tax credits towards its real property tax, or if the qualified rental retail location or qualified owned retail location is otherwise exempt from real property tax.

### Qualified Corporation/Qualified Unincorporated Business Defined

The terms "qualified corporation" or "qualified unincorporated business" mean a corporation or unincorporated business that: is engaged in the business of making sales at retail and files a sales tax return reflecting those sales; has less than \$3,000,000 in federal gross receipts or sales; and is current on all District tax filings and payments.

### Qualified Retail Rental Location/Qualified Retail Owned Location Defined

The terms "qualified retail rental location" or "qualified retail owned location" mean a building or part of a building in the District that during the taxable year is: a retail establishment, the premises in which the business of selling tangible personal property is conducted, or in or from which any retail sales are made; the primary place of the retail business of the qualified corporation/ qualified unincorporated business; leased or owned by the qualified corporation/qualified unincorporated business; classified, in whole or in part, as Class 2 Property as defined in DC Code §47-813; and has obtained a Certificate of Occupancy for commercial use.

### Tax-Exempt and Government Properties

Businesses that lease a qualified retail rental location or own a qualified retail owned location that is exempt from real property taxation by the District (including government-owned buildings) are not eligible to claim this credit.

### Line Instructions

**Line 1** Enter the total amount of federal gross receipts or sales. If you have federal gross receipts or sales of \$3 million or more you are ineligible to claim the credit.

**Line 2** If you are a tenant, enter the amount of rent paid on the qualified retail rental location in taxable year 2024.

**Line 3** If you are an owner, enter the amount of Class 2 real property taxes paid on the qualified retail owned location in 2024, or, if you are a tenant, enter the amount of 10% of the rent paid on the qualified retail rental location in taxable year 2024.

Line 4 The credit limit is \$10,000.


**Line 5** Enter the smaller of Line 3 or Line 4 on Line 5. This is the amount of the credit that may be claimed. Enter the Line 5 amount on Schedule UB, Line 11 if incorporated, or Line 21 if unincorporated.

**Line 6** For the qualified retail location, enter the Owner or Landlord's name, address and telephone number.

**Line 7** If the property is a qualified retail owned location, enter the Square number, Suffix number and Lot number for the property as it appears on your real property tax bill or assessment.

**Note:** In addition to other requirements as listed above, all businesses must have a sales and use tax account with the DC Office of Tax and Revenue and file all required required returns in order to qualify for this credit. The Schedule SR cannot be filed as a standalone return. It must be filed with Schedule UB and the D-20 Corporation Franchise Tax Return, or the D-30 Unincorporated Franchise Tax Return, as applicable. A business with multiple locations in the District may claim the credit for only one property owned or leased.





### Combined Group Members' Schedule NOTE: READ INSTRUCTIONS BEFORE Important: Print in CAPITAL letters using black ink.

COMPLETING THIS FORM



				O Worldwide	9
Taxpayer Identification Number of	Designated Agent	Taxable year ending N	MDDYYYY N	umber of members in	the combined group
Name of Designated Agent			Т	elephone number	
Business mailing address line #1					
Business mailing address line #2					
City			State Zip Coo		
City					
A	В	С	D	E	F
List the designated agent and all combined members	Taxpayer Identification Number	Was a separate DC franchise tax return filed in the prior year?	Is the member new to the combined group?	Was gross income received from District sources?	Does the member have nexus in DC?
		Yes	Yes	Yes	Yes
		Yes	Yes	Yes	Yes
		Yes	Yes	Yes	Yes
		Yes	Yes	Yes	Yes
		Yes	Yes	Yes	Yes
		Yes	Yes	Yes	Yes
		Yes	Yes	Yes	Yes
		Yes	Yes	Yes	Yes
		Yes	Yes	Yes	Yes
		Yes	Yes	Yes	Yes
		Yes	Yes	Yes	Yes
		Yes	Yes	Yes	Yes
		Yes	Yes	Yes	Yes
		Yes	Yes	Yes	Yes

Note: If more than 14 combined members, continue list on a separate sheet of paper.

# **Combined Group Members' Schedule**

## Instructions

It is necessary to identify each member of the DC Combined Group subject to the franchise tax.

Attach a copy of Federal Forms 851, 5471, and 8975 (including Schedule A).

File this schedule each year that a DC Combined Report is filed.

Enter the number of members in the combined group.

**Column A** - List the designated agent and all combined members included in the DC Combined Report.

**Column B** - Give the Taxpayer Identification Number (TIN) for each member listed.

**Column C** - Indicate if each member listed filed a separate DC franchise tax return in the prior tax year.

**Column D** - Indicate if any members are new to the DC Combined Group.

**Column E** - Indicate if the member received gross income from DC sources.

**Column F** - Indicate if the member has nexus in DC.



### Worldwide Combined Reporting Election Form



Taxpayer Identification Number of Designated Agent	Taxable Year YYYY	O Worldwide
Name of Designated Agent		Telephone number
Business address line #1		
Business address line #2		
City	State	Zip code +4
In accordance with the provisions of DC Official Code hereby made to report on a worldwide unitary combine		the combined reporting regulations, election is
• A worldwide unitary combined reporting election is bi thereafter for a period of ten years.	nding for and applic	able to the tax year it is made and all years
<ul> <li>It may be withdrawn or reinstituted after withdrawal, request for reasonable cause based on extraordinary h policy and only with the written permission from the l</li> </ul>	hardship due to unfo	preseen changes in DC tax statutes, law or
• Upon the expiration of the ten-year period, a taxpayer election.	r may withdraw from	n the worldwide unitary combined reporting
• Withdrawal must be made in writing within one year years, subject to the same conditions as applied to th		the election and is binding for a period of ten
Date Beginning Tax Period: MMDDYYYY	Date End	ding Tax Period: MMDDYYYY
Authorized Signature		
Printed Name	Date	
Under penalties of law, I declare that the designated agent has authorized this form and the information contained herein is,		

Government of the District of Columbia QHTC Corporate Business Tax Credits (File With Form D-20) 2 4 0 2 1 C 1 1 Official Use Only:VEN	0 0 0 0 0 VDOR ID# 0000
Tax Return Year Beginning, 20 and ending, 20	Initial year of
TAXPAYER IDENTIFICATION NUMBER:	certification as QHTC
BUSINESS NAME AS SHOWN ON TAX RETURN FORM D-20:	
PART A – TAX CREDIT FOR 5% OF WAGES PAID TO QUALIFIED EMPLOYEES	
DURING THE FIRST 24 MONTHS OF EMPLOYMENT	
1. Number of eligible employees	
2. Total Wages paid during this period to Qualified Employees	\$
3. Tax credit – The credit per employee is limited to the lesser of 5% of the employee's wages or \$3,000. (From FP-333, Line 12, FR-399 QHTC Instruction Book).	\$
PART B – TAX CREDIT FOR 50% OF WAGES PAID TO QUALIFIED DISADVANTAGED EMPLOYEES DURING THE FIRST 24 MONTHS OF EMPLOYME	INT
1. Envelopera alimitela in Einsteinan	
1. Employees eligible in First year       2. Months in First year         3. Total Wages paid during tax year 20 to Qualified Disadvantaged Employees	¢
<ol> <li>Tax credit -The credit is 50% of qualified disadvantaged employee wages paid during the first 24 months c employment beginning after December 31, 2000, not to exceed \$15,000 per employee per year. (From</li> </ol>	<sup>i†</sup> \$
FP-334, Line 13, FR-399 QHTC Instruction Book).	
PART C — TAX CREDIT FOR THE COSTS OF RETRAINING QUALIFIED DISADVANTAGED EMPLOYEES DURING THE FIRST 18 MONTHS OF THEIR EMPLOYI	MENT
<ol> <li>Number of employees eligible, first 12 months.</li> <li>Total expenditures for retraining Qualified Disadvantaged Employees paid or incurred during this period.</li> </ol>	\$
3. Amount of Retraining Costs Tax Credit	\$
(Limited to \$10,000 per employee for retraining costs incurred during the first 18 months of employmen beginning after December 31, 2000.) From Retraining Costs Tax Credit Worksheet, FR-399 QHTC Instruction Book.	t
PART D – SUMMARY OF QHTC TAX CREDITS	
Non-refundable credits	
1a. Qualified Employee Wages Tax Credit (Part A , Line 3) plus any carryover *	\$
b. Amount of credit used this return	\$
c. Amount of credit carried forward	. \$
2. Qualified Disadvantaged Employee Wages Tax Credit (Part B, Line 4)	\$
3. Retraining Costs Tax Credit (Part C, Line 3)	\$
4a. Total non-refundable QHTC Tax Credits used this return	\$
b. Total non-refundable QHTC Tax Credits carried forward (Line 1C)	\$
*Note: This credit may not be carried forward unless the credit was obtained for wages of a qualified employee hired b	

### **INSTRUCTIONS FOR FORM D-20CR**

#### Who may use Form D-20CR?

A business which is a corporation, including a Limited Liability Company (LLC) which has elected to be treated as a corporation for Federal tax purposes and is certified as a Qualified High Technology Company (QHTC) may file a Form D-20CR to claim the applicable credits listed on Form D-20CR.

#### Should the Certification of Gross Revenue Worksheet be submitted with the Form D-20CR?

Yes, it must be submitted in the first year that the business is a QHTC for six or more months, and in all subsequent years.

#### Which forms are required to claim QHTC credits?

A company must file a DC corporate franchise tax return (D-20) to claim the credits entered on the Form D-20CR. The QHTC Self-Certification on <u>MyTax.DC.gov</u> must also be completed. (This is required even if the company has been previously certified as a QHTC.)

#### **Claiming a Tax Credit Carryover**

When claiming a tax credit carryover on your return please attach a copy of your form D-20CR for the year(s) from which the carryover originated.

#### Part A - Tax credit for wages paid to qualified employees during the first 24 months of employment

An incorporated QHTC is allowed a credit against the corporate franchise tax equal to the lesser of 5% of the wages paid during the first 24 calendar months to a qualified employee, or \$3,000 per qualified employee. The qualified employee must be hired after December 31, 2017 and employed in DC by the QHTC in the "permitted activities." This credit may be carried forward for 10 years if the amount of the credit allowable under this section was obtained for wages of a qualified employee hired before October 1, 2019. Use the FP-333 "Tax Credit For Wages Paid To Qualified Employees" from the FR-399 QHTC Instruction Book to determine the amount of this credit.

# Part B - Tax credit for 50% of the wages paid to qualified disadvantaged employees during the first 24 months of employment

An incorporated QHTC is allowed a credit against its corporate franchise tax equal to the lesser of 50% of the wages paid to each qualified disadvantaged employee during the first 24 calendar months of employment, or \$15,000 per employee. The credit may not be carried forward. Use the FP-334 "Tax Credit For Wages Paid To Qualified Disadvantaged Employees" from the FR-399 QHTC Instruction Book to determine the amount of this credit.

#### Part C - Tax credit for the costs of retraining qualified disadvantaged employees during the first 18 months of

**employment** An incorporated QHTC is allowed a credit against the corporate franchise tax for expenditures paid or incurred during the taxable year for retraining qualified disadvantaged employee(s). See DC Code §47-1817.04. The credit claimed under this section is limited to the lesser of the costs of retraining, or \$10,000 for each qualified disadvantaged employee during the first 18 months of employment. This credit may not be carried forward. Use the Retraining Costs Tax Credit Worksheet in the FR-399 QHTC Instruction Book to determine the amount of this credit.

#### Part D- Summary of QHTC tax credits

This is a summary of the tax credits claimed in Parts A through C. Copy the correct lines when completing Part D. Enter the amount of non-refundable credits from Line 4a of Part D on Schedule UB, Line 2.

\*Note: "TYBA" means "tax year beginning after".



### **2024** D-2220 Underpayment of Estimated Franchise Tax By Businesses

IMPORTANT: Please read the instructions on the reverse before completing this form

Business Name (from your D-20 or D-30 return)	Taxpayer Identification Number (TIN)
Person to contact if there are questions	Daytime telephone number

### No underpayment interest is due and this form should not be filed if:

A. Your tax liability on taxable income after deducting DC applicable credits and estimated tax payments is less than \$1001, or
 B. You have made the required periodic DC estimated franchise tax payments and the total is equal to or more than 110% of last year's taxes or 90% of the current year's taxes. Note: In order to use the prior year 110% exception, you must have filed a DC franchise tax return last year and you must have been in business in DC for the entire year.

	Computation of Underpayme	ent Interest			
2 1	2024 DC franchise tax liability <i>from Forms D-20, or D-30.</i> Multiply the amount on Line 1 by 90% (.90). 2023 DC franchise tax liability <i>from Forms D-20, or D-30 X 110</i> %	6.	\$ \$ \$		
5 I /	Minimum estimated tax requirement for tax year 2024 (lesser of L Multiply the amount on Line 4 by 25% (.25). Note: If your income was not evenly received over 4 periods, see instructions on the reverse of this form on the "Annualized Income" method.		). \$ \$		
	dates shown are for calendar year; for fiscal year, use the $15^{th}$ day of the $4^{th}$ , $9^{th}$ and $12^{th}$ months after the end of the fiscal year.	1 <sup>st</sup> Period 04/15/24	Due date c 2 <sup>nd</sup> Period 06/15/24	of Payments 3 <sup>rd</sup> Period 09/15/24	4 <sup>th</sup> Period 12/15/24
F	Enter the amount from Line 5 or the annualized amount in each period (the 2 <sup>nd</sup> period includes the 1 <sup>st</sup> period amount, 3 <sup>rd</sup> period includes the 1 <sup>st</sup> and 2 <sup>nd</sup> period amounts, the 4 <sup>th</sup> period includes all period amounts).				
C	Check here if you are using the "Annualized Income" method.				
	DC estimated taxes paid each period (the 2 <sup>nd</sup> period includes the 1 <sup>st</sup> period amount, 3 <sup>rd</sup> period includes 1 <sup>st</sup> and 2 <sup>nd</sup> period amounts, the 4 <sup>th</sup> period includes all period amounts).				
8 l	Underpayment each period (Line 6 minus Line 7).				
9 l	Underpayment Interest Factors.	.0175	.0265	.0262	.0348
10	Line 8 multiplied by Line 9.				
	Underpayment Interest - Total of amounts from Line 10. Pay this a (See D-2220 instructions).	amount.		\$	

### **Estimated Tax Interest**

DC law requires any business that expects its DC franchise tax liability to exceed \$1000 for the tax year to file a declaration of estimated franchise tax using the payment vouchers in:

- D-20ES Declaration of Estimated Franchise Tax for Corporations; or
- D-30ES Declaration of Estimated Franchise Tax for Unincorporated Businesses.

The law states that any business required to file and pay estimated tax that fails to pay the amount required by the due date is subject to interest on the underpayment of estimated franchise tax.

# When is interest assessed for Underpayment of Estimated Franchise Tax?

A 10% interest, compounded daily, is assessed if your total DC estimated franchise tax payments compared to your DC franchise tax liability do not equal at least the smaller of:

- 90% of the tax due on your 2024 DC franchise tax return; or
- 110% of the tax due on your 2023 DC franchise tax return (consisting of 12 months).

You must have filed a 2023 DC franchise tax return to use the 110% exception.

A penalty will be assessed if any statement made on an estimated tax payment voucher is not true and accurate to the best of the signatory's knowledge.

#### Are there any exceptions?

You are not subject to interest for underpayment of estimated franchise tax if:

- You had no DC franchise tax liability for the tax year 2023 and in that year, you did business in DC for the entire 12 months;
- The franchise tax due for 2024, minus any estimated tax payments, is less than \$1001;
- Your total DC estimated franchise tax payments are equal to or greater than 110% of your 2023 DC franchise tax liability for the entire year; or
- Your remaining tax due after totaling all credits and estimated tax payments is less than 10% of your total DC franchise tax liability for the year.

### When do you use this form?

- You may use this form to calculate your underpayment interest. If you do, attach it to your tax return and enter the underpayment interest on Line 44 of Forms D-20 or D-30. Fill in the oval if the D-2220 is attached. If you do not wish to calculate the interest, OTR will do it when your return is processed and will notify you of the amount due.
- You may also complete this form if you believe the interest amount assessed by OTR for underpayment of estimated franchise tax is incorrect.

#### How do you file this form?

Attach it to your return if you complete the form <u>before</u> filing your tax return. If you complete the D-2220 <u>after</u> filing and receiving a notice of interest assessment, send it to:

Office of Tax and Revenue 1101 4th St SW, 2nd Floor Washington DC 20024

### Completing this form

### Line 1

Enter the amount from your 2024 D-20 or D-30.

#### Line 2 Multiply

Multiply the amount on Line 1 by 90% (.90). Your estimated franchise tax payments must be equal to or greater than this amount.

#### Line 3

Enter 110% of the amount from your 2023 DC Forms D-20 or D-30. If your 2023 return was amended or corrected, multiply 110% times the corrected amount.

#### Line 4

Enter the lesser of the amounts on Line 2 and Line 3. If you did not file a DC franchise tax return for 2023, you may only use Line 2. This is your minimum estimated franchise tax payment for 2024.

#### Line 5

Multiply the amount on Line 4 by 25% (.25). This gives you an even distribution of your tax liability over the four periods of the tax year.

#### Line 6

Enter the amount required from Line 5 under each of the payment columns. For example, if Line 5 is \$2000, you would enter \$2000 for the  $1^{st}$  period, \$4000 for the  $2^{nd}$  period, \$6,000 for the  $3^{rd}$  period and \$8,000 for the  $4^{th}$  period.

**Annualized income method:** If your income was different for each period, determine the percentage for each period (divide the period income by the full year's income). Multiply Line 4 by each period's percentage and enter the amounts earned by period on Line 6. Accumulate the periodic amounts as shown above. Check the "Annualized Income" box.

#### Line 7

Enter the amount of estimated franchise tax payments made in each period. Include the amounts from the previous period with the  $2^{nd}$ ,  $3^{rd}$  and  $4^{th}$  periods. For example, if your estimated payment amount is \$1,000 in each period, you would enter \$1,000 in the  $1^{st}$  period, \$2,000 in the  $2^{nd}$  period, \$3,000 in the  $3^{rd}$  period and \$4,000 in the  $4^{th}$  period.

#### Line 8 Underpayment each period

For each column, subtract Line 7 from Line 6. If Line 7 exceeds Line 6, you have no underpayment interest. If there is an amount remaining, this is your periodic underpayment amount.

#### Line 9 Underpayment Interest Factors

These are the underpayment interest factors by period.

#### Line 10

For each period, multiply the amount on Line 8 by the factor on Line 9. This is your underpayment interest amount by period.

#### Line 11 Underpayment Interest

Add the amounts on Line 10 for each period. This is your total underpayment of estimated franchise tax penalty.

- If you are filing the D-2220 with your D-20 or D-30 return, enter the amount on Line 44 and pay the total amount with the return. Fill in the oval on Line 44 and attach the D-2220 to the return.
- If you are filing the D-2220 form separately, pay the amount you owe and attach to the D-20P or D-30P Payment Voucher, using the applicable mailing address.

Make the check or money order payable to the **DC Treasurer**. Make sure your check or electronic payment will clear. You will be charged a \$65 fee if your check or electronic payment is not honored by your financial institution and returned to OTR.

### D-20P PAYMENT VOUCHER See instructions on back

Detach at perforation and mail the voucher, with payment attached. See mailing address on back.

Imn	the [	Distric		Colum					Со		atio				r for Tax												
Am (do	ontan ollars payer	t of p )	bayr	nent				usii					<b>)0</b> g (MM[	DDYYY	Y)	То	avoid			nd in	teres	Vene t, you the d	r pay	ment	t musi	t be p	arked no
Bus	iness	name	or D	esign	ated Ag	gent i	name												Tele	phone	e nun	nber of	f perso	on to	conta	ct	
						Т																					
Bus	iness	mailir	ng ad	dress	(numb	er, s	treet a	nd suit	e/apai	tment	numbe	er if ap	plicab	le)													
Bus	iness	mailir	ng ad	dress	(numb	er, st	treet ar	nd suit	e/apar	tment	numbe	er if ap	plicabl	le)													
City	,																Sta	te	Zip	o Cod	e + 4	1					
	vised (																										 
* *	Gove the [	ernme Distric	nt of t of (	Colum			024 etters		Сс	)PP prpor	ratic	nent on F	t Voi ranc	uche	er fo e Ta	or   X				2							
<b>★ ★</b> Imp	Gove the [	ernme Distric nt: F	nt of t of ( Print	in C	APIT				Сс	orpo	ratic	nent on F	t Voi ranc	uche	er fo e Ta:	x						Veno					
★ ★ Imp Arr (do	Gove the I portai	ernme Distric nt: F	nt of t of ( Print payr	in C	APIT				Co g bla	orpol	ratic <sup>k.</sup>	on F	ranc	chise	er fo e Ta:	x	avoid							ment	t musi	t be p	arked no
★ ★ Imp Arr (do	Gove the I portai	ernme Distric nt: F	nt of t of ( Print payr	in C	APIT				Co g bla	orpo	ratic <sup>k.</sup>	on F	ranc	chise	er fo e Ta	x	avoid							ment	t musi	t be p	
★ ★ Imp (dc Tax	Gove the I portai	ernme Distric nt: F t of	nt of t of ( Print payı ficati	in C nen on N	APIT,		etters		Co g bla	orpol	ratic <sup>k.</sup>	on F	ranc	chise	er fo e Ta	x	avoid		ties ar	nd in	teres		ır payı	ment tha	t mus an the	t be p e due	
★ ★ Imp (dc Tax	Gove the I portai	ernme Distric nt: F t of	nt of t of ( Print payı ficati	in C nen on N	APIT		etters		Co g bla	orpol	ratic <sup>k.</sup>	on F	ranc	chise	er fo e Ta:	x	avoid		ties ar	nd in	teres	t, you	ır payı	ment tha	t mus an the	t be p e due	
★ ★ Imp An (dc Tax) Bus	Gove the I oortai ollars payer	ernme Distric nt: F t of   .) Identi	nt of ( Print payı ficati	in C men on N esign	APIT	AL I	etters	usir	g bla	orpol	k. od end	on F		ryyy	er fo e Ta	x	avoid		ties ar	nd in	teres	t, you	ır payı	ment tha	t mus an the	t be p e due	
★ ★ Imp An (dc Tax) Bus	Gove the I oortai ollars payer	ernme Distric nt: F t of   .) Identi	nt of ( Print payı ficati	in C men on N esign	APIT	AL I	etters	usir	g bla	orpol	k. od end	on F		ryyy	er fo e Ta	x	avoid		ties ar	nd in	teres	t, you	ır payı	ment tha	t mus an the	t be p e due	
Am (dc Tax) Bus	Gove the I oortai noun Dillars payer iiness	ernme Distric nt: F t of ) Identi name	nt of ( Print payı ficati	in Colum in Comen on N esign dress	APIT.	AL I	etters name treet ar	usir d suit	Co g bla 1 e/apar	orpol	numbe	on F	IMDDY	YYYY le)	er fo e Ta:	x	avoid		ties ar	nd in	teres	t, you	ır payı	ment tha	t mus an the	t be p e due	
Am (dc Tax) Bus	Gove the I oortai noun Dillars payer iiness	ernme Distric nt: F t of ) Identi name	nt of ( Print payı ficati	in Colum in Comen on N esign dress	APIT.	AL I	etters name treet ar	usir d suit	Co g bla 1 e/apar	Tax peri	numbe	on F	IMDDY	YYYY le)	er fo e Ta:	x	avoid		ties ar	nd in	teres	t, you	ır payı	ment tha	t mus an the	t be p e due	
Am (dc Tax) Bus	Gove the I oortal bollars payer iness iness	ernme Distric nt: F t of ) Identi name	nt of ( Print payı ficati	in Colum in Comen on N esign dress	APIT.	AL I	etters name treet ar	usir d suit	CC g bla	Tax peri	numbe	on F	IMDDY	YYYY le)	er fo e Ta	x	avoid	penali	Telep	nd in	e num	<i>t, you</i>	ır payı	ment tha	t mus an the	t be p e due	

### Instructions for D-20P PAYMENT VOUCHER - please print clearly

Use the D-20P Payment Voucher to make any payment due on your D-20 return.

- Do not use this voucher to make estimated tax payments.
- Enter your Taxpayer Identification Number (TIN).
- Enter name and address exactly as they appear on your return.
- Enter the amount of your payment.
- Make the check or money order (US dollars) payable to the DC Treasurer.
- Write your TIN and "2024 D-20" on your payment.
- Staple your check or money order to the D-20P voucher only. Do not attach your payment to your D-20 return.
- Mail the D-20P with, but not attached to, your D-20 tax return in the envelope provided in this tax booklet. If you do not have the return envelope, make sure to address your envelope to: Office of Tax and Revenue PO Box 96166, Washington DC 20090-6166.

#### Notes:

- If your payment exceeds \$5,000 in any period, you must pay electronically. Visit <u>MyTax.DC.gov.</u>
- For electronic filers, in order to comply with banking rules, you will be asked the question "Will the funds for this payment come from an account outside of the United States." If the answer is yes, you will be required to pay by money order (US dollars) or credit card. Please notify this agency if your response changes in the future. Make sure your check or electronic payment will clear. You will be charged a\$65 fee if your check or electronic payment is not honored by your financial institution and returned to OTR.

### FR-120 Extension of Time to File a DC Corporation Franchise Tax Return Worksheet

	ENTER DOLLAR AMOUNTS ONLY
1 Total estimated corporation franchise tax liability for the tax period.	1 \$
2 Estimated franchise tax payments (include any tax overpayment credit).	2 \$
3 Other payments.	3 \$
4 Total payments and credits (add Lines 2 and 3).	4 \$
	5 \$
5 Balance due ( <i>Line 1 minus Line 4</i> ). <i>Payment in full must be submitted with this form or your request will be denied.</i> (Note: you will be subject to the failure-to-pay penalty and interest on any tax due that is not paid with this form.)	
Detach at perforation and mail the voucher, with payment attached, to th	he Office of Tax and Revenue. (See addresses on b
Government of the District of Columbia <b>2024</b> FR-120 Extension of Time to File a DC Corporation Franchise Tax Return	
Important: Print in CAPITAL letters using black ink. Amount of payment	
(dollars only)     Image: Constraint of the second se	00 OFFICIAL USE ONLY Vendor ID# 0000
Business Name or Designated Agent name	Fill in if Combined Report Fill in if Living or Traveling Outside the U.S
Business mailing address (number, street and suite/apartment number if applicable)	Fill in if 52-53 week filer
City	State Zip Code +4
A 6 or 7 month extension of time to file until 15, 2025, for calendar year 2024 year ending, is requested.	, or until,, for fiscal
Government of the District of Columbia Important: Print in CAPITAL letters using black ink.	
Amount of payment (dollars only)	00 OFFICIAL USE ONLY
Taxpayer Identification Number Tax period ending (MMDDYYYY)	Vendor ID# 0000
	Fill in if Combined Report
Business Name or Designated Agent name	Fill inif Living or Traveling Outside the U.
Business Name or Designated Agent name Business mailing address (number, street and suite/apartment number if applicable)	
Business mailing address (number, street and suite/apartment number if applicable)	Fill in if Living or Traveling Outside the U. Fill in if 52-53 week filer
	Fill in if Living or Traveling Outside the U.

. \_ \_ \_ \_

\_ \_ \_ \_

### Instructions for Form FR-120 (Corporation Franchise Tax)

#### Purpose

Use Form FR-120 to request a 6-month extension of time to file a Corporation Franchise Tax Return (Form D-20) or a 7-month extension of time to file if you are a Combined Reporting filer.

#### When to file

The request for an extension of time to file must be submitted no later than the due date of the return.

#### Where to submit your request

Mail the completed FR-120 with your payment in full of any tax due for D-20 to: Office of Tax and Revenue, PO Box 96019 Washington, DC 20090-6019. Make your payment out to the DC Treasurer. Include your TIN and the words "2024 FR-120" on the payment.

#### Extension of time to file

A 6-month extension of time to file (7-month extension for Combined Reporting filers) will be allowed if you complete this form properly, file it on time and **pay the full amount of any tax due** shown on Line 5 of the Worksheet. When you file your return (D-20), attach a copy of the FR-120 which you filed. A separate extension request must be filed for each return. Blanket requests for extensions will not be accepted.

#### Federal extension forms

The Office of Tax and Revenue (OTR) does not accept the federal application for an extension of time to file. **You must use DC Form FR-120.** 

#### Additional extension of time

No additional extension of time to file will be granted beyond the 6-month extension unless the taxpayer is outside the continental limits of the United States. In that case, an additional extension up to 6 months may be granted, but in no case shall such extension be granted for more than one year. To request the additional extension of time for living or traveling outside the U.S., fill in the corresponding oval on the front of this form.

#### Notes:

• If your payment exceeds \$5,000 in any period, you must pay electronically. Visit <u>MyTax.DC.gov</u>.

• For electronic filers, in order to comply with new banking rules, you will be asked the question "Will the funds for this payment come from an account outside of the United States." If the answer is yes, you will be required to pay by money order (US dollars) or credit card. Please notify OTR if your response changes in the future. Make sure your check or electronic payment will clear. You will be charged a \$65 fee if your check or electronic payment is not honored by your financial institution and returned to OTR.



# **D-20 NOL** Net Operating Loss Deduction for Tax Years 2000 to 2017

Complete a separate D-20 NOL for each business carrying forward a NOL. Please attach this form to your D-20.

Name of corporation	1		Taxpayer Identification Number
Year	DC net income/loss	Losses claimed	Losses remaining
Oldest loss year	\$	\$	\$
Subsequent year 1			
2			
3			
4			
5			
6			
7			
8			
9			
10			
11			
12			
13			
14			
15			
16			
17			
18			
19			
20			
	Summary:	Total losses claimed. \$	Total losses remaining (to be carried forward).

• Add these totals to Form D-20 NOL Net Operating Loss Deduction for Tax Years 2018 and later.



# **D-20 NOL** Net Operating Loss Deduction for Tax Years 2018 and Later

Complete a separate D-20 NOL for each business carrying forward a NOL. Please attach this form to your D-20.

Name of corporation	]		Taxpayer Identification Number
Year - 2018 and Later	DC net income/loss	Losses claimed*	Losses remaining
Oldest loss year	\$	\$	\$
Subsequent year 1			
2			
3			
4			
5			
6			
7			
8			
9			
10			
Year 2000 to 2017 From D-20 NOL Deduction for Tax Years 2000-2017	DC net income/loss	Losses claimed	Losses remaining

Summary: Add losses claimed for tax years 2000 to 2017 to losses claimed for tax years 2018 and later.

\*Deductions for DC apportioned net operating losses occurring in tax years 2018 and later are limited to 80% of District taxable income computed without regard to the deduction.

Total losses claimed.	Total losses remaining (to be carried forward).
\$	\$

• Enter loss on Form D-20, Line 35.

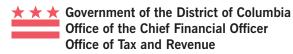
### **15 DAY NOTICE OF BULK SALE REQUIREMENT**

Pursuant to DC Code §47-4461, the purchaser, transferee, or assignee of all or a part of the inventory, furnishings, equipment, materials, or supplies ("property") of a business, must, at least 15 days before taking possession of or paying for the property, notify the Office of Tax and Revenue by registered or certified mail. The notice must identify the price, terms, and conditions of the sale, including a description of the property being sold, its location, and the identity of the seller, transferor, or assignor ("seller"). The notice is required whether or not the seller has represented to, or informed, the purchaser that it owes tax to the District of Columbia, or whether taxes are in fact owing.

If the purchaser fails to give the required notice, or OTR informs the purchaser that a possible claim for tax exists: (1) The money or other consideration which the purchaser is required to pay for the sale will be subject to a first priority right and lien for the taxes determined to be due from the seller to the District of Columbia; and (2) The purchaser shall not pay the seller any money or other consideration to the extent of the amount of the lien. A purchaser who fails to comply with the Notice of Bulk Sale requirement will be personally liable for the payment to the District of Columbia of the taxes determined to be due from the seller to the extent of the assets transferred.

The required Notice of Bulk Sale must be sent by certified or registered mail to:

Office of Tax and Revenue Marc Aronin, Branch Chief, Enforcement Branch, Collection Enforcement Administration 1101 4th Street, SW, Washington, DC 20024



# **Key Website Resources**

DC Official Code www.lexisnexis.com/hottopics/dccode/

DC Regulations www.dcregs.dc.gov/

US Department of State Tax Exemption Cards <a href="http://www.state.gov/ofm/tax/">www.state.gov/ofm/tax/</a>

**DC Tax Forms/Publications** https://otr.cfo.dc.gov/page/tax-forms-and-publications

Mailing Address for Returns https://otr.cfo.dc.gov/page/tax-forms-and-publications

### **Need assistance?**

FILE OR PAY ONLINE: <u>MyTax.DC.gov.</u>

**GET TAX FORMS** Download forms at <u>DC Tax Forms/Publications</u> Request forms by mail: 202-727-4829

#### **Ask tax questions**

Contact our Customer Service Administration: 202-727-4TAX (4829) Hours: 8:15 am-5:30 pm, Monday-Friday

#### Visit our Walk-in Center / Pick up forms

1101 4th St SW, 2nd Floor Hours: 9:00 am-4:00 pm, Monday-Friday

Do you need help	[Spanish] Si necesita ayuda en Español, por favor llame al <u>(202) 727-4829</u> para
with this form?	proporcionarle un intérprete <u>de manera gratuita</u> .
Visit our Walk-In	[Vietnamese] Nếu quý vị cần giúp đỡ về tiếng Việt, xin gọi <u>(202) 727-4829</u> để chúng tôi
Center, at 1101 4th St SW	thu xếp có thông dịch viên đến giúp quý vị <u>miễn phí</u> .
Suite W270 Washington,	[French] Si vous avez besoin d'aide en Français appelez-le <u>(202) 727-4829</u> et l'assistance
DC 20024	d'un interprète vous sera <u>fournie gratuitement</u> .
Are you unable to hear	[Amharic] በአማርኛ እርዳታ ክሌለጉ በ <u>(202) 727-4829</u> ይደውሉ።  የ <u>ነፃ</u> አስተርንሚ ይመደብልዎታል።
or speak? Call the DC Relay Service, 202-727-3363.	[Korean] 한국어로 언어 지원이 필요하신 경우 <u>(202) 727-4829</u> 로 연락을 주시면 <mark>무료로</mark> 통역이 제공됩니다.
	[Chinese] 如果您需要用(中文)接受幫助,請電洽 (202) 727-4829 將 <b>預費</b> 向您提供口譯員服務。

**Electronic Funds Transfer (EFT) Guide** https://otr.cfo.dc.gov/publication/eft-guide

NACHA Guidelines www.nacha.org/

Social Security Administration

Internal Revenue Service www.irs.gov