

# **TABLE OF CONTENTS**

ALL FTB TAX FORMS	4
Introduction	4
What's New for 2023	4
Important Reminders	4
Form Year Indicator	4
Font	4
Scannable Format	5
Instructional Text	5
Hard Coded Zeroes	
Margins	
Type Style	
Paper	
Ink	
Internal Control Numbers (ICN)	
Claiming Additional Credits on Personal and Business Entity Tax Forms	
Form 100, Form 100s, and Form 100W	
Return Processing (RP) Box	6
"Amount of payment" – Exception for all Scannable Estimate Payment Forms (Forms /Vouchers	6
100-ES, 540-ES, 541-ES, and FTB 3536)	
Substitute Tax Forms and Vouchers	
Scannable Payment Forms/Vouchers (Forms 100-ES, 540-ES, 541-ES, and forms FTB 3519, 3522, 3536, 3537, 3538,	
3539, 3563, 3582, 3582X, 3586, 3587, 3588, 3843, and 3893)	
Voucher Size	
Reproduced Tax Form	
"DO NOT PAPER FILE" Message Requirements	
Example of "Do Not Paper File" message	
Who Must Get Approval for Substitute, Scannable, Absolute Positioning and Reproduced Tax Forms	
Absolute Positioning, Substitute and Scannable Forms	
Reproductions of Official FTB Tax Forms	7
Bottom Margin Registration Marks, Anchor Marks, Document ID, and CTP ID Specifications	8
Bottom Margin Registration Marks	
Anchor Marks	
Document ID	
CTP ID	
How Does the Forms Approval Process Work?	
Electronic Forms Review Process	
What the Company Should Do for its Customers and Clients	
Submitting Forms to FTB for Approval	
First Submission	
Second and subsequent review for approval	. 10
and Reproduced Tax Forms	11
Consequences of Not Following the Guidelines for the Development and Use of Substitute,	. 11
Scannable, Absolute Positioning, and Reproduced Tax Forms	11
How to Contact FTB Regarding Substitute, Scannable, Absolute Positioning, and Reproduced Tax Forms	
DOC ID LIST (Form Number to Use in Document ID "String")	
Samples of Internal Control Number (ICN) Placement, Bottom Line Registration Marks,	
and Document ID Placement	. 13
Forms That Require FTB Approval	
Standard Abbreviations	
State or U.S. Possessions	
Country Abbreviation List	
Credit Names, Acronyms, and Code Number List	
Repealed Credits with Carryover Provisions	. 22

# TABLE OF CONTENTS

SUBSTITUTE TAX FORMS	23
Monetary Amounts	23
Negative Amounts	23
Layout	
Keying Symbols	
Source Codes	
Final Forms on the FTB Website	
Shading Requirements	
How to Gain Additional Room on a Form	
Guidelines for Printing Taxpayer Entity Information for Substitute Forms 100, 100S, 100W, 100X, 565, and 568 and	
Schedules K-1 (100S), K-1 (565), and K-1 (568)	
, ,	
ABOSOLUTE POSITIONING TAX FORMS	
Introduction	
Guidelines for Preparing Absolute Positioning Tax forms	
Monetary Amounts	
Negative Amounts	
Layout	
Keying Symbols	
Paper Filing Survey Code	
Font	
Printing	
Document ID String	
PIT Entity Entry Instructions.	
Mailing and Assembly Instructions for absolute positioning forms	
Assembly and Mailing Instructions for absolute positioning forms	
Return Mailing Addresses for Absolute Positioning forms	
Absolute Positioning Form Approval Checklist	
Absolute Positioning Form 540 Specifications	
Absolute Positioning Form 540 Entity Area Record Layout	
Absolute Positioning Form 540 2EZ Specifications	
Absolute Positioning Form 540 2EZ Entity Area Record Layout	62
Absolute Positioning Form 540NR Specifications	
Absolute Positioning Form 540NR Entity Area Record Layout	
Absolute Positioning Form FTB 3514 Specifications	
Absolute Positioning Form FTB 3514 Entity Area Record Layout	
Absolute Positioning Form FTB 5805 Specifications	
Absolute Positioning Form FTB 5805 Entity Area Record Layout	
Absolute Positioning Schedule CA (540) Specifications	
Absolute Positioning Schedule CA (540) Entity Area Record Layout	
Absolute Positioning Schedule W-2 Specifications	
Absolute Positioning Schedule X-2 Entity Area Record Layout	
Absolute Positioning Schedule X Entity Area Record Layout	
GUIDELINES FOR BUSINESS ENTITY (BE) SUBSTITUTE FORMS WITH SCANNABLE ENTITIES	
Substitute Forms 100, 100S, 100W, and 100X Specifications	127
Substitute Forms 100, 100S, 100W, and 100X Specifications	
Substitute Forms 565 and 568 Specifications	
Substitute Forms 565 and 568 Entity Area Record Layout	
Substitute Schedule K-1 (100S) Specifications	
Substitute Schedule K-1 (100S) Entity Area Record Layout	
Substitute Schedule K-1 (565 and 568) Specifications.	
Substitute Schedule K-1 (565 and 568) Entity Area Record Layout	

GUIDELINES FOR PERSONAL INCOME TAX (PIT) SCANNABLE PAYMENT FORMS/VOUCHERS	150
Submitting PIT Scannable Payment Forms 540-ES, 541-ES, FTB 3519, 3563, 3582, 3582X and 3843	
Approval Checklist	150
Scannable Form 540-ES Specifications	
Scannable Form 540-ES Record Layout	153
Scannable Form 541-ES Specifications	154
Scannable Form 541-ES Record Layout	
Scannable Form FTB 3519 Specifications	
Scannable Form FTB 3519 Record Layout	
Scannable Form FTB 3563 Specifications	
Scannable Form FTB 3563 Record Layout	
Scannable Form FTB 3582 Specifications	
Scannable Form FTB 3582 Record Layout	
Scannable Form FTB 3582X Specifications	
Scannable Form FTB 3582X Record Layout	
Scannable Form FTB 3843 Specifications	
Scannable Form FTB 3843 Record Layout	171
GUIDELINES FOR BUSINESS ENTITY (BE) SCANNABLE PAYMENT FORMS/VOUCHERS	172
Business Entity Entry Instructions	172
Business Entity Information Examples	173
Submitting BE Scannable Payment Forms 100-ES, FTB 3522, 3536, 3537, 3538, 3539, 3586, 3587,	
3588, and 3893 Approval Checklist	174
Scannable Form 100-ES Specifications	
Scannable Form 100-ES Record Layout	178
Scannable Form FTB 3522 Specifications	
Scannable Form FTB 3522 Record Layout	
Scannable Form FTB 3536 Specifications	
Scannable Form FTB 3536 Record Layout	
Scannable Form FTB 3537 Specifications	
Scannable Form FTB 3537 Record Layout	
Scannable Form FTB 3538 Specifications	
Scannable Form FTB 3538 Record Layout	
Scannable Form FTB 3539 Specifications	
Scannable Form FTB 3539 Record Layout	
Scannable Form FTB 3586 Specifications	
Scannable Form FTB 3586 Record Layout	
Scannable Form FTB 3587 Specifications	
Scannable Form FTB 3587 Record Layout	
Scannable Form FTB 3588 Specifications	
Scannable Form FTB 3588 Record Layout	
Scannable Form FTB 3893 Specifications	
Scannable Form FTB 3893 Record Layout	205

# **All FTB Tax Forms**

#### Introduction

The Franchise Tax Board (FTB) prescribes the format of California tax returns, schedules, statements, and declarations. California Revenue and Taxation Code Section 18621.5 gives the FTB the authority to approve or reject any substitute or scannable tax form that is commercially printed, computer-produced, or computer-programmed that do not meet the specifications as defined by the FTB. In exercising this authority, the FTB's primary objectives are to ensure that the tax forms:

- Are compatible with the FTB's automated processing and system needs
- Result in the accurate assessment of the taxpayer's tax liability
- Present information in a uniform pattern

These guidelines are for computerized tax processors, developers of tax software, computer programmers, commercial printers, and others (hereafter referred to as CTPs) who develop and use substitute, scannable, and reproduced tax forms, or who must get the FTB's approval of their substitute, scannable, and reproduced tax forms.

Unless stated otherwise, the term "form" as used in these guidelines includes tax returns, schedules, statements, and declarations.

## What's New for 2023

**Absolute Positioning** – There are no new absolute positioning forms for the 2023 season.

Schedule X, California Explanation of Amended Return Changes – This schedule, currently has a write-in field for the tax year. Starting with tax year 2023, the write-in field will be removed. This schedule also, will be converting to a hard coded tax year for 2023.

High-Road Cannabis Tax Credit – For taxable years beginning on or after January 1, 2023, and before January 1, 2028, the High-Road Cannabis Tax Credit (HRCTC) will be available to licensed commercial cannabis businesses that meet the qualifications. The HRCTC allows as a tax credit 25% of qualified expenditures in the taxable year, up to the credit limit of \$250,000. Unused credit may be carried forward up to eight years. All types of entities, except for exempt organizations, are eligible to claim this credit.

A qualified taxpayer must request a tentative credit reservation from the Franchise Tax Board (FTB) during the month of July for each taxable year or within 30 days of the start of their taxable year if the qualified taxpayer's taxable year begins from August 1st through December 31st.

For more information, get form FTB 3820, High-Road Cannabis Tax Credit, see California Revenue and Taxation Code (R&TC) Section 17053.64, or go to **ftb.ca.gov** and search for **hrctc**.

Cannabis Equity Tax Credit – For taxable years beginning on or after January 1, 2023, and before January 1, 2028, a Cannabis Equity Tax Credit (CETC) is available to equity licensees that have received approval, including approval contingent upon the availability of funds, for the fee waiver and deferral program administered by the Department of Cannabis Control (DCC). The allowable credit is \$10,000 per taxable year. Unused credit may be carried forward up to eight years. All types of entities, except for exempt organizations, are eligible to claim this credit. For more information, get form FTB 3821, Cannabis Equity Tax Credit, see R&TC Section 17053.82, or go to ftb.ca.gov and search for cetc.

**Obsolete Forms** – There are no obsolete forms for the 2023 season.

### **New Forms**

- FTB 3820, High-Road Cannabis Tax Credit
- FTB 3821, Cannabis Equity Tax Credit

# **Voluntary Contribution Funds**

Please note the following information regarding the voluntary contributions:

**Repealed Voluntary Contribution Funds** – The following Voluntary Contributions were removed from the returns:

- 431 Prevention of Animal Homelessness and Cruelty Voluntary Tax Contribution Fund
- 446 California Community and Neighborhood Tree Voluntary Tax Contribution Fund

#### Legislative Update

For information regarding legislative changes, go to **ftb.ca.gov/law.** 

# Important Reminders

### Form Year Indicator

Change the Form Year Indicator on all substitute and scannable, absolute positioning, and 2D forms to "23." Exception: For scannable payment Forms 100-ES, 540-ES, 541-ES, and FTB 3522 and 3536 use "24."

#### Font

Use Courier New 12-point font, **not bold**, for taxpayer data, CTP ID, and Document ID on **all** substitute and scannable tax forms and payment forms. Contact the Substitute Forms Program for specific instances where a smaller font may be used for taxpayer data.

For imaging processing, program tax software to **always** print all alpha characters in upper case.

#### **Scannable Format**

In an effort to expedite processing, reduce costs, and minimize manual intervention, the FTB requests that software companies no longer produce or support the forms below in a format other than scannable:

- Scannable voucher Form 100-ES
- Scannable voucher Form 540-ES
- Scannable voucher Form 541-ES
- Scannable voucher FTB 3519

- Scannable voucher FTB 3522
- Scannable voucher FTB 3536
- Scannable voucher FTB 3537
- Scannable voucher FTB 3538.
- Scannable voucher FTB 3539
- Scannable voucher FTB 3563
- Scannable voucher FTB 3582
- Scannable voucher FTB 3582X
- Scannable voucher FTB 3586
- Scannable voucher FTB 3587
- Scannable voucher FTB 3588
- Scannable voucher FTB 3843
- Scannable voucher FTB 3893

#### **Instructional Text**

Companies may only omit instructional text from their forms. When doing so, be consistent. Examples of such text are: "See instructions," "Attach to Form 540," and "Attach schedule."

#### **Hard Coded Zeroes**

CTPs that produce forms and schedules that have hard coded zeroes, DO NOT allow your software to print zeroes in the fields affected.

### **Margins**

Substitute tax forms must have margins on all sides at least as large as the margins on the official forms. Generally, margins on the official forms are 1/2" or larger.

# Type Style

The FTB designs California tax forms using InDesign in increments of 6 lines per inch and 10 strike zones per inch. Substitute tax forms must closely resemble the style and type size used on the official forms.

# **Paper**

Print substitute tax forms on good quality, white, standard, stock machine paper (20 lb.). Use paper that is 8½" x 11".

### Ink

Use black ink.

# **Internal Control Numbers (ICN)**

- Personal Income Tax Returns Tax software companies may not print Internal Control Numbers (ICN) in the bottom margin on Side 1. Instead, print the ICN in the upper right margin above the form number. Side 1 (in no larger than an 8-point font). See "Side 1 - Example of ICN placement in top margin". On the other Sides (2, 3, 4, etc.) of the forms, tax software companies may choose to print the ICN, or symbols, in either the top right or left margin or the bottom left or right margin. When using the bottom margin the ICN, or symbols. must print completely away from the bottom line registration marks and document ID string. See "Samples of Internal Control Number (ICN) Placement, Bottom Line Registration Marks, and **Document ID Placement."**
- Payment forms/vouchers Do not place the ICN in the instructional area above print line 45. Instead, print the ICN in the bottom margin. The FTB will not approve payment forms/vouchers that do not have the ICN in the bottom margin.

# Claiming Additional Credits on Personal and Business Entity Tax Forms

#### Form 540 and Form 540NR

Follow the instructions below to program additional credits for Form 540 and Form 540NR. If the taxpayer claims only one or two credits; the credit name; code number (use credit acronyms and code numbers shown on the Credit Names, Acronyms, and Code Number List); and amount should print on the applicable lines of Form 540 and Form 540NR. When a taxpayer claims a credit on Schedule P (540 or 540NR) and the credit is listed in more than one section, total column (b) of the credits that have the same code number and bring the total forward to the applicable line of the form being filed. If the taxpayer has any other credits to claim on Schedule P (540 or 540NR), add the amounts from column (b) for those credits and bring the total forward to the applicable line of the form being filed. It is not sufficient to print "See Schedule P" or "Schedule P Attached" in the "credits" area on Form 540 and Form 540NR. The software **must** bring the credits forward to the applicable line of the form being filed. It is unacceptable to use the "more than two credits" line or the "total credits" line if the individual credit lines are blank on Form 540 and Form 540NR.

### Form 100, Form 100S, and Form 100W

Follow the instructions below to program additional credits for Forms 100, 100S, and 100W. If the taxpayer claims only one or two credits; the credit name; code number (use credit acronyms and code numbers shown on the Credit Names, Acronyms, and Code Number List); and amount should print on the applicable lines of Forms 100,100S, and 100W. When a taxpayer claims a credit on Schedule P (100 or 100W), and the credit is listed in more than one section, total column (b) of the credits that have the same code number and bring the total forward to the applicable line of the form being filed. If the taxpayer has any other credits to claim on Schedule P (100 or 100W), add the amounts from column (b) for those credits and bring the total forward to the applicable line of the form being filed. It is not sufficient to print "See Schedule P" or "Schedule P Attached" in the "credits" area on Forms 100, 100S, or 100W. The software **must** bring the credits forward to the applicable line of the form being filed. It is unacceptable to use the "more than two credits" line or the "total credits" line if the individual credit lines are blank on Forms 100, 100S, or 100W. For a list of current and repealed credits (with carryover provisions), see the Credit Names, Acronyms, and Code Number List and Repealed Credits with Carryover Provisions List.

Return Processing (RP) Box – Program Codes for Disaster, Taxpayer and Spouse/RDP Deceased Dates, Outside the USA, Military, and CFC Motion Picture Credit

 Processing codes in the ARRP "RP" box help identify personal income tax (PIT) taxpayers with special processing requirements for disaster, taxpayer and spouse/RDP deceased dates, IRC 965 income, outside of the USA, and military designations on all computer-generated absolute positioning Forms 540,

540 2EZ, and 540NR tax returns. The ARRP codes should be hard coded. Use the following "RP" codes PIT returns.

9 = Disaster

C = Spouse/RDP deceased

D = Taxpayer deceased

E = IRC 965

O = Outside the USA

U = Military - Combat Zone/Overseas

See the absolute positioning 540 specifications for details on how to program the processing codes in the "RP" box.

 For Business Entity (BE) Income Tax Returns, processing codes in the "RP" box help identify taxpayers with special processing requirements for disaster, IRC 965 income, and CFC motion picture credit on all computer-generated substitute Forms 100, 100S, 100W, 100X, 565, and 568 tax returns. Use the following BE "RP"codes.

9 = Disaster

E = IRC 965

F = CFC Motion Picture Credit

U = Military — Combat Zone/Overseas

See the substitute Forms 100, 100S, 100W, and 100X specifications and substitute Forms 565 and 568 specifications for more information.

FTB Pub. 1095D, Tax Practitioner Guidelines for Computer-Prepared Returns, includes specific instructions about how practitioners should handle their clients' special processing needs.

# "Amount of Payment" – Exception for all Scannable Estimate Payment Forms (Forms/Vouchers 100-ES, 540-ES, 541-ES, and FTB 3536)

To better meet taxpayers' expectations and enable the FTB to optimize efficient processing of scannable estimate payment forms/vouchers (Forms 100-ES, 540-ES, 541-ES, and FTB 3536), we will allow software programs to leave the taxpayer's "Amount of payment" dollar amount blank. This provides a solution for those taxpayers who determine their estimate payment amount at a later date, allowing them to enter the payment amount by hand.

# Definitions of Substitute, Scannable, Absolute Positioning, and Reproduced Tax Forms and Vouchers

## **Substitute Tax Forms and Vouchers**

A form or voucher, other than the official FTB form or voucher, that is:

- Computer-produced
- Computer-programmed
- Commercially typeset and printed

The FTB must be able to process substitute tax forms and vouchers in the same manner as the official "handprint" forms and vouchers. Substitute tax forms and vouchers that are electronically processed must duplicate the appearance and layout of the official form and voucher including size of margins, special keying symbols, line numbers, and code numbers.

Scannable Payment Forms/Vouchers (Forms 100-ES, 540-ES, 541-ES, and forms FTB 3519, 3522, 3536, 3537, 3538, 3539, 3563, 3582, 3582X, 3586, 3587, 3588, 3843, and 3893).

The FTB will process all business entity (BE) and personal income tax (PIT) scannable vouchers through an automated imaging system. The scannable vouchers are similar to their official counterparts, with the following exception:

A taxpayer entity information layout

#### **Voucher Size**

Vouchers should measure 3½" x 8½." To ensure that the "height" of a voucher is not larger than 4 inches, the FTB will measure from the "DETACH HERE/DO NOT MAIL" line to the edge of the bottom margin, and will not approve any voucher that is more than 4 inches in height.

## **Reproduced Tax Form**

A photocopy (or scanned image) of the official FTB form.

# "DO NOT PAPER FILE" Message Requirements

If your company releases a software package that includes **any** substitute, scannable, absolute positioning, or 2D form that does not have FTB approval, a "DO NOT PAPER FILE" message **must** print on the form in the taxpayer entity area and, if applicable, signature area.

The "DO NOT PAPER FILE" message **must** be large enough to deter users from "whiting it out" and filing the form. The FTB will not provide specifications for "building" the "DO NOT PAPER FILE" message. Software developers may duplicate the "DO NOT PAPER FILE" message example shown on this page, or develop their own. Companies that choose to develop their own "DO NOT PAPER FILE" message must keep the size and type style similar to the example shown on this page.

# Who Must Get Approval for Substitute, Scannable, Absolute Positioning and Reproduced Tax Forms

# Absolute Positioning, Substitute and Scannable Forms

Any company, including commercial printers or business forms companies, that develop and use Absolute Positioning, substitute and/or scannable tax forms must get approval from the FTB.

The company must get approval from the FTB if it develops:

- Absolute positioning, substitute and/or scannable tax forms using its own tax software programs.
- Tax software programs to be used with absolute Positioning, substitute and/or scannable tax forms developed by another company.
- Absolute positioning, substitute and/or scannable tax forms for other companies to use with their tax software programs.

The company must get forms approval from the FTB annually, **before** it releases or distributes absolute positioning, substitute and/or scannable tax forms (that require approval) to its customers or clients.

If your company is described above, your customers or clients do not need to get additional approval from the FTB to use your FTB-approved absolute positioning, substitute and/or scannable tax forms. However, they should verify that your absolute positioning, substitute and/or scannable tax forms have the FTB's approval.

Examples of customers or clients who should verify approval, by asking you for a copy of your FTB approval letter(s), are:

- Tax practitioners who purchase software that produces absolute positioning, substitute and/or scannable tax forms.
- Tax practitioners who purchase absolute positioning, substitute and/or scannable tax forms from commercial printers or business forms companies.
- Software providers who sell the products of tax software developers who design absolute positioning, substitute and/or scannable tax forms.

# **Reproductions of Official FTB Tax Forms**

The FTB will accept reproductions of official handprint forms with approval if the reproductions are:

- Facsimiles of the official form produced by photo-offset, photoengraving, photocopying, or other similar reproduction processes.
- Facsimiles of scanned images of the official form.

- Printed with black ink on white paper of substantially the same weight, texture, and quality as the official forms.
- Legible in both the original text of the form and the filled-in data.
- The same dimensions as the official form, including the paper and the image reproduced on it.

The signatures on the reproduced forms must be original.

The FTB will accept one-sided reproduced tax forms even if the official form is two-sided.

Taxpayers may not file reproduced tax forms that do not meet the preceding guidelines. The FTB considers reproduced tax forms that deviate from the official forms to be substitute tax forms. NOTE:

- Your customers and clients may **not** reproduce any scannable payment form to fill-in by hand. Scannable payment forms/vouchers are strictly for your customers and clients that use a computer to prepare them.
- Publishers may reduce the size of official forms to make them suitable to fit within bound reference material. However, publishers must clearly state on the forms: "DO NOT PAPER FILE."
- Do not include any scannable payment forms/vouchers in CD-ROM "Reader" or Library products that your customers will use to print and fill-in by hand.

# **Example of "DO NOT PAPER FILE" message**

	_ · · · · · ·				
<b>IMPORTANT:</b> Se	ee the instructions to find out if you should attacl	n a copy of your complete t	ederal tax return.		
Our privacy notice of to locate FTB 1131 l	an be found in annual tax booklets or online. Go to <b>ftb.c</b> EN-SP, Franchise Tax Board Privacy Notice on Collection	a.gov/privacy to learn about ou . To request this notice by mail,	r privacy policy statement, or go call 800.338.0505 and enter for	to <b>ftb.ca.gov/f</b> m code <b>948</b> wh	forms and search for 113 en instructed.
Under penalties of is true, correct, and	perjury, I declare that I have examined this tax return, d complete.	including accompanying sch	edules and statements, and to	the best of my	knowledge and belief, it
Your signature		Date	Spouse's/RDP's signature (i	a joint tax retu	ırn, both must sign)
	Your email address. Enter only one email address.			Preferr	red phone number
Sign					
Here It is mlawfut to for the	Peid preparer's signature (declaration of proparer is	based on all information of	which proparer has any know	FI	LE
spouse's/ RDP's signature.					
o.g. a.a.	Firm's address				● Firm's FEIN
Joint tax return?					
(See instructions)	Do you want to allow another person to discuss	s this tax return with us? S	ee instructions	Yes	No
	Print Third Party Designee's Name			Telephone	Number

# Bottom Margin Registration Marks, Anchor Marks, Document ID, and CTP ID Specifications

# Bottom Margin Registration Marks (For all forms)

- Use a .25 (1/4) line weight rule at print line 62, at position 6 through 28; and at position 58 through 80. [Note: If your company cannot program a .25 (1/4) line weight rule, use a 1-point rule for these positions. See "Samples of Internal Control Number (ICN) Placement, Bottom Line Registration Marks, and Document ID Placement."]
- Use a 2-point rule (bold) at print line 62, between position 31 through 35 and position 51 through 55.
- A vertical bold line (2-point rule) at vertical position 35 (between print position 35/36) and 50 (between print position 50/51) at print line 62; end at print line 63.
- All bottom margin registration marks (brackets) are a 2-point rule.
- Where possible, allow at least 1/8 of an inch of white space around the bottom margin registration brackets.
   Otherwise, 1/16 of an inch is acceptable.
- Companies may omit instructional text that begins above or below the form on Side 1, Side 2, etc.
   However, the bottom margin registration brackets and document ID string must remain as shown on the official form.

## **Anchor Marks** (For all forms)

Three solid, black, square anchor marks are required on each side/page of the forms.

- The size of the anchor mark is 3/16 of an inch square.
- Where possible, allow 1/4 of an inch of white space around the anchor marks. (Exception: Registration marks on print line 62 can touch the bottom anchor marks.)
- Top anchor mark on print line 4, at print positions 59-60.
- Bottom left anchor mark on print line 63, at print positions 6-7.
- Bottom right anchor mark on print line 63, at print positions 79-80.

**Document ID** (Position of contents within the "string")

All substitute and scannable tax forms **must** contain a document ID string in the bottom margin. Center the document ID string between the brackets of the bottom registration marks (print positions 40 and 46). There **must** be four blank spaces **before**, **after**, **top** and **bottom** the document ID string in this open space.

<u>Position</u>	<u>Contents</u>
1-3	Doc ID Number (360, 610, etc.)
4	Side/Page number (1-digit number, exclude text)
5-6	Tax year (2 digits, i.e., "23")
7	Source code ("4" = absolute positioning or substitute form
	"6" = scannable form)

 If the form is single-sided (no second side as on payment forms/vouchers), the document ID string will print on the side with form/instructions. Identify side number in document ID string as "1."

- Multi-sided/paged forms must have a document ID string on all pages. Exception: Companies are not required to print the bottom registration marks and document ID string on Side/Page 2, 3, etc., if it contains instructions only.
- The document ID string must contain the updated tax year (i.e., "23" for 2023 tax year forms). Exception: Scannable estimate vouchers [Forms 100-ES, 540-ES, 541-ES, FTB 3536, and FTB 3522] will use "24" as the tax year in the document ID string.
- Companies must maintain all margins.
- The FTB assigns generic number to use as
   Document ID. See "DOC ID LIST (Form Number to
   Use in Document ID 'String')" for a list of Document
   IDs for each form.
- Courier New font 12-point. Do not use bold font.

## CTP ID (For all forms)

The CTP ID is a three-digit number that the FTB assigns to each software company who wants to develop and use substitute, scannable, and/or reproduced tax forms. Software companies will keep the same CTP ID as long as they participate in the Substitute Forms Program. The FTB will disapprove any substitute and scannable form without a CTP ID.

- Forms without bottom registration marks and a Doc ID (eg., form FTB 8453) must show the company's three-digit CTP ID in the upper left-hand margin on all sides of the form.
- Developers of Forms Only

Program the software company's CTP ID to print in the upper left-hand corner on each page of each substitute tax form.

 Developers of Software to be Used with Another Company's Forms

CTPs must program their three-digit CTP ID to print on print line 63, in print positions 32, 33, and 34. One blank space will follow the CTP ID in position 35 followed by the vertical portion of the left bottom registration mark. See "Bottom Margin Registration Marks, Anchor Marks, Document ID, and CTP ID Specifications" and "Samples of Internal Control Number (ICN) Placement, Bottom Line Registration Marks, and Document ID Placement".

- Developers of Forms and Software
  CTPs must program their three-digit CTP ID to print
  on print line 63, in print positions 32, 33, and 34.
  One blank space will follow the CTP ID in position
  35 followed by the vertical portion of the left bottom
  registration mark. See "Bottom Margin Registration
  Marks, Anchor Marks, Document ID, and CTP ID
  Specifications" and "Samples of Internal Control
  Number (ICN) Placement, Bottom Line Registration
  Marks, and Document ID Placement".
- Forms Without Bottom Line Registration Marks and Document ID

Forms without bottom registration marks and a Document ID, **must** have the three-digit CTP ID in the upper left-hand margin on all sides of the form.

Courier New font 12-point. Do not use bold font.

# **How Does the Forms Approval Process Work?**

- Complete and submit FTB Letter of Intent (LOI).
   Once completed, return the LOI to FTB via one
   of three options: email the completed form to
   FTBLOI@ftb.ca.gov, mail it to the address on the LOI
   or fax to 916.845.4788. Once the FTB receives your
   company's completed LOI, the FTB will:
  - Assign your company a three-digit CTP ID number, if your company is new to the program. Otherwise, companies keep and use the same number previously assigned.
  - Acknowledge receipt of the LOI and provide the access to the State Exchange System (SES).
  - Add your company's name to the Substitute Forms
    Program email distribution list to receive advance
    drafts and final proofs of California tax forms and
    instructions (and other pertinent information that
    your company may need).
- Submit all forms that require approval to the FTB for review before you distribute or release them, or related products, to your customers or clients. See the "DO NOT PAPER FILE Message Requirements" and "Submitting Forms to the FTB for Approval" for more information.

Do not submit forms for review until the FTB posts the final version on the State Exchange System (SES).

- 3. When we receive your company's review package, we will acknowledge receipt by using email or SWIFT. The acknowledgement will include the following information:
  - Company contact name
  - Company name
  - The package number
  - Review package cover letter date
  - The expected review completion date
  - The contents of the review package
- 4. When we complete our review, we will respond back to vendors electronically using email or SWIFT¹, dependent on method used to submit packages (see "Submitting Forms to the FTB for Approval").

Please note the following:

- Companies do not have to resubmit forms with "conditionally approves" result. However, companies must make all necessary corrections before they release those forms to their customers or clients.
- If the results of the review indicate a form is "disapproved," companies must resubmit the form after they make the corrections. For instructions on how to resubmit a "disapproved form," see "Submitting Forms to the FTB for Approval."
- The FTB does not review or approve the logic of specific software programs or confirm the calculations entered on all tax forms output from software programs. The accuracy of software programs is the responsibility of the software developer, distributor, and user.

 If you submit forms printed from different printers, identify the printer type with a removable note on the front of the form (or write the printer type on the back). (This applies to those forms submitted to the FTB via hard copy, not through SWIFT.)

### **Electronic Forms Review Process**

For 2023 we will continue to use the electronic forms review process SWIFT, with the zip file naming convention as revised last year. The naming convention should contain all of the following:

- 3-digit CTP ID number
- 4-digit year (YYYY)
- 2-digit month (MM)
- 2-digit day (DD)
- 2-digit version (XX) followed by .zip: (ex. 0512021081201.zip)

Files the company submits through SWIFT with an incorrect file name will receive an automatic acknowledgement response stating the package was rejected and give reasons why. To ensure an efficient transmission, please refer to the naming convention above.

# What the Company Should Do for its Customers and Clients

Provide your customers and clients with all of the information and instructions they need to produce accurate substitute and scannable tax forms. The information and instructions that you provide should clearly inform your customers and clients about:

- The hardware requirements they will need to successfully "run" your software product.
- The printer requirements necessary to print FTB-approved forms (including a complete list of printers that your software does **not** support; the printer fonts they will need to print the required graphics, etc.; and how to use printer font cartridges, if applicable).
- How to get software enhancements and the importance of "loading" them to their PCs.
- The importance of registering their business name and address with your company, if applicable.
- The importance of complying with error messages and edit checks, that they may see as a "pop-up" message on their PC screen.
- All other information that helps to ensure they use your software products correctly.
- How to enter taxpayer name and address information in the entity area on all personal income tax returns.

Also, upon request:

- Provide your customers and clients with a copy of your FTB forms approval letter(s).
- Provide a copy of notice(s) of correction(s) to software sent to your customers and clients.

<sup>&</sup>lt;sup>1</sup>In most cases, FTB will complete the first review of your form(s) within ten business days of receipt.

# **Submitting Forms to FTB for Approval**

**Do not** submit forms for review until the FTB posts the final version on the State Exchange System (SES). Doing so will increase delays in the review process. Before a company submits any forms to the FTB for approval, we recommend a review of the following:

- "What's New for 2023"
- "Important Reminders"
- "Forms That Require the FTB Approval"
- "Substitute Tax Forms"
- "Guidelines for Personal Income Tax (PIT) Scannable Payment Forms/Vouchers"
- "Guidelines for Business Entity (BE) Scannable Payment Forms/Vouchers"
- "Guidelines for Absolute Positioning"

#### First Submission

To avoid delays in the review process, follow these instructions:

- 1. Include a cover letter with every review package.
- 2. If your company's software product does not support a particular field or field size, etc., indicate this fact in the company's cover letter. **This is very important.**
- 3. Number of forms that you **must** submit:

Substitute Forms 100, 100S, 100W, 100X, 565, and 568; and Substitute Schedules K-1 (100S), K-1 (565), and K-1 (568): For electronic process, submit 3 original samples with different taxpayer information. For paper process, submit 2 copies of 3 original samples with different taxpayer information.

Scannable PIT and BE Payment Forms/Vouchers: For electronic process, submit 3 original samples with different taxpayer information. For paper process, submit 2 copies of 3 original samples with different taxpayer information.

All other forms: For electronic process, submit 1 original max filled sample with taxpayer information. For the 8000 series forms, please submit for review through SWIFT under a separate package from other FTB forms. For paper process, submit 2 copies of 1 original max filled sample with taxpayer information. Sample pages should not be double-sided. Do not submit any blank forms.

- Use the Absolute Positioning Tax Form Approval Checklist
- Use the Submitting PIT Scannable Payment Forms/vouchers 540-ES, 541-ES, FTB 3519, 3563, 3582, 3582X, and 3843 Approval Checklist
- Use the Submitting BE Scannable Payment Forms/Vouchers 100-ES, FTB 3522, 3536, 3537, 3538, 3839, 3586, 3587, 3588, and 3893 Approval Checklist

- 4. The FTB recommends that you use a courier, freight, or UPS service when you submit your forms for review. This will help ensure that the Tax Forms Dev & Dist Section receives your review package on the same day it is received at the FTB. If you prefer to use the U.S. Postal Service "regular mail service," see "How to Contact the FTB Regarding Substitute, Scannable, Absolute Positioning, and Reproduced Tax Forms."
  - For electronic review process, send forms by SWIFT Select the ToFTB folder
    - Click "Upload File" button
  - For paper review process, send forms by courier, freight, or UPS to:

ATTN: Substitute Forms
TAX FORMS DEV & DIST SECTION
FRANCHISE TAX BOARD
9646 BUTTERFIELD WAY M/S F 284
SACRAMENTO CA 95827

 Due to the pandemic, we highly recommend that electronic submissions are submitted because we are not currently in the office to receive any paper submissions.

In most cases, FTB will complete the first review of your form(s) within ten business days of receipt.

# Second and subsequent review for approval Paper/Electronic Resubmission

Include a cover letter with your resubmitted review package and indicate in caps, "RESUBMISSION" where it can be easily seen. This is critical. If your company's software product does not support a particular field or field size, etc., indicate this fact in the company's cover letter.

If any forms in a 2D package need to be resubmitted, you can resubmit them individually for review. For more information on submitting 2D barcode forms, see the **Publication 1098 Part II, Annual Requirements and Specifications for the Development of 2D Barcode.** 

To avoid delays in any second review process, follow these instructions:

- 1. Make all corrections identified at first review.
- If you submit paper forms printed from different printers, identify the printer type with a removable note on the front of the form (or write the printer type on the back).
- 3. If you submit paper forms, you must resubmit a hard copy document for us to review.
- 4. Do not mix resubmit form(s) with first time form(s) submission. The turnaround time response back to vendors with these type of forms are different.

# Benefits of Following the Guidelines for the Development and Use of Substitute, Scannable, Absolute Positioning and Reproduced Tax Forms

- The FTB will be able to complete its review and respond quickly (within ten business days from date received).
- The FTB will be able to process approved CTP tax forms which will result in fast, accurate processing, and quick refunds for your customers' clients.
- Software companies will have satisfied customers and clients who have confidence in the software product(s) they use.

# Consequences of Not Following the Guidelines for the Development and Use of Substitute, Scannable, Absolute Positioning, and Reproduced Tax Forms

The FTB will work with CTPs to correct any errors found on their tax forms during review. However, if a software company releases forms that fail to follow the "Guidelines for the Development and Use of Substitute, Scannable, Absolute Positioning and Reproduced Tax Forms," the FTB:

- Will require the software company contact person to send proof (e.g., revised forms, excerpts from revised user manuals, release letters for new versions of software, etc.) that the company corrected all errors and notified their customers and clients of the corrections.
- Will publish the software company name in certain publications and the FTB website, stating that the software company did not follow the "Guidelines for the Development and Use of Substitute, Scannable, Absolute Positioning and Reproduced Tax Forms." The FTB will publicize such a violation even if the software company subsequently corrects all errors.
- May notify taxpayers, if the software company fails to correct all errors, that their refund was delayed because the software company's tax forms did not have the FTB approval.

# How to Contact the FTB Regarding Substitute, Scannable, Absolute Positioning and Reproduced Tax Forms

For questions about the Substitute Forms Program, contact your assigned account agent or send email to **substituteforms@ftb.ca.gov**.

To mail correspondence regarding substitute, scannable, and reproduced tax forms and related issues:

ATTN: SUBSTITUTE FORMS
TAX FORMS DEV & DIST SECTION
FRANCHISE TAX BOARD
PO BOX 1468 M/S F 284
SACRAMENTO CA 95812-1468

# **DOC ID LIST (Form Number to Use in Document ID "String")**

TIB Form No.   Doc ID No.	ETD E N	In In I
100-ES         610           100S         361           100W         362           100-WE         700           100X         363           109         364           199         365           540         310           540-ES         120           540 2EZ         311           540NR         313           541         316           541-A         701           541-B         702           541-ES         121           541-QFT         317           541-T         703           565         366           568         367           570         368           587         704           588         705           589         810           590         706           590-P         707           592         708           592-P         707           592-B         710           592-F         808           592-PTE         861           592-Q         862           592-V         127           593         860	FTB Form No.	Doc ID No.
100S       361         100W       362         100-WE       700         100X       363         109       364         199       365         540       310         540-ES       120         541-ES       121         541-B       702         541-ES       121         541-B       703         565       366         565       366         56		i e
100W         362           100-WE         700           100X         363           109         364           199         365           540         310           540-ES         120           540 2EZ         311           540NR         313           541         316           541-A         701           541-B         702           541-ES         121           541-QFT         317           541-T         703           565         366           568         367           570         368           587         704           588         705           589         810           590 -P         707           592 -P         707           592 -P         708           592-P         808           592-PTE         861           592-P         862           592-V         127           593         860           593-V         812           1067A         716           1067B         717           1115         <		•
100-WE         700           100X         363           109         364           199         365           540         310           540-ES         120           540 2EZ         311           540NR         313           541         316           541-A         701           541-B         702           541-ES         121           541-QFT         317           541-T         703           565         366           568         367           570         368           587         704           588         705           589         810           590         706           590-P         707           592         708           592-A         709           592-B         710           592-F         808           592-PTE         861           592-V         127           593         860           593-V         812           1067A         716           1067B         717           1115         718		
100X       363         109       364         199       365         540       310         540-ES       120         540 2EZ       311         540NR       313         541       316         541-A       701         541-B       702         541-ES       121         541-QFT       317         541-T       703         565       366         568       367         570       368         587       704         588       705         589       810         590       706         590-P       707         592       708         592-P       707         592-B       710         592-F       808         592-PTE       861         592-Q       862         592-V       127         593       860         593-V       812         1067A       716         1067B       717         1115       718         1117       719         2416       720	100W	362
109       364         199       365         540       310         540-ES       120         540 2EZ       311         540NR       313         541       316         541-A       701         541-B       702         541-ES       121         541-QFT       317         541-T       703         565       366         568       367         570       368         587       704         588       705         589       810         590       706         590-P       707         592       708         592-P       709         592-B       710         592-F       808         592-PTE       861         592-Q       862         592-V       127         593       860         593-V       812         1067A       716         1067B       717         1115       718         1117       719         2416       720         2424       721		700
199       365         540       310         540-ES       120         540 2EZ       311         540NR       313         541       316         541-A       701         541-B       702         541-ES       121         541-QFT       317         541-T       703         565       366         568       367         570       368         587       704         588       705         589       810         590       706         590-P       707         592       708         592-A       709         592-B       710         592-F       808         592-PTE       861         592-Q       862         592-V       127         593       860         593-V       812         1067A       716         1067B       717         1115       718         1117       719         2416       720         2424       721         3461       870	100X	363
540         310           540-ES         120           540 2EZ         311           540 NR         313           541         316           541-A         701           541-B         702           541-ES         121           541-QFT         317           541-T         703           565         366           568         367           570         368           587         704           588         705           589         810           590         706           590-P         707           592         708           592-A         709           592-B         710           592-F         808           592-PTE         861           592-Q         862           592-V         127           593         860           593-V         812           1067A         716           1067B         717           1115         718           1117         719           2416         720           2424         7	109	364
540-ES         120           540 2EZ         311           540NR         313           541         316           541-A         701           541-B         702           541-ES         121           541-QFT         317           541-T         703           565         366           568         367           570         368           587         704           588         705           589         810           590         706           590-P         707           592         708           592-A         709           592-B         710           592-F         808           592-PTE         861           592-Q         862           592-V         127           593         860           593-V         812           1067A         716           1067B         717           1115         718           1117         719           2416         720           2424         721           3461         8	199	365
540 2EZ         311           540NR         313           541         316           541-A         701           541-B         702           541-ES         121           541-QFT         317           541-T         703           565         366           568         367           570         368           587         704           588         705           589         810           590         706           590-P         707           592         708           592-A         709           592-B         710           592-F         808           592-PTE         861           592-Q         862           592-V         127           593         860           593-V         812           1067A         716           1067B         717           1115         718           1117         719           2416         720           2424         721           3461         870           3500         722	540	310
540NR         313           541         316           541-A         701           541-B         702           541-ES         121           541-QFT         317           541-T         703           565         366           568         367           570         368           587         704           588         705           589         810           590         706           590-P         707           592         708           592-A         709           592-B         710           592-F         808           592-PTE         861           592-Q         862           592-V         127           593         860           593-V         812           1067A         716           1067B         717           1115         718           1117         719           2416         720           2424         721           3461         870           3500         722           3500A         809 </td <td>540-ES</td> <td>120</td>	540-ES	120
541         316           541-A         701           541-B         702           541-ES         121           541-QFT         317           541-T         703           565         366           568         367           570         368           587         704           588         705           589         810           590         706           590-P         707           592         708           592-A         709           592-B         710           592-F         808           592-PTE         861           592-Q         862           592-V         127           593         860           593-V         812           1067A         716           1067B         717           1115         718           1117         719           2416         720           2424         721           3461         870           3500         722           3500A         809           3503         724 <td>540 2EZ</td> <td>311</td>	540 2EZ	311
541-A         701           541-B         702           541-ES         121           541-QFT         317           541-T         703           565         366           568         367           570         368           587         704           588         705           589         810           590         706           590-P         707           592         708           592-A         709           592-B         710           592-F         808           592-PTE         861           592-Q         862           592-V         127           593         860           593-V         812           1067A         716           1067B         717           1115         718           1117         719           2416         720           2424         721           3461         870           3500         722           3500A         809           3502         850           3506         725 </td <td>540NR</td> <td>313</td>	540NR	313
541-B         702           541-ES         121           541-QFT         317           541-T         703           565         366           568         367           570         368           587         704           588         705           589         810           590         706           590-P         707           592         708           592-A         709           592-B         710           592-F         808           592-PTE         861           592-Q         862           592-V         127           593         860           593-V         812           1067A         716           1067B         717           1115         718           1117         719           2416         720           2424         721           3461         870           3500         722           3500A         809           3502         850           3503         724           3506         725 <td>541</td> <td>316</td>	541	316
541-ES         121           541-QFT         317           541-T         703           565         366           568         367           570         368           587         704           588         705           589         810           590         706           590-P         707           592         708           592-A         709           592-B         710           592-F         808           592-PTE         861           592-Q         862           592-V         127           593         860           593-V         812           1067A         716           1067B         717           1115         718           1117         719           2416         720           2424         721           3461         870           3500         722           3500A         809           3502         850           3503         724           3506         725           3507         726 <td>541-A</td> <td>701</td>	541-A	701
541-ES         121           541-QFT         317           541-T         703           565         366           568         367           570         368           587         704           588         705           589         810           590         706           590-P         707           592         708           592-A         709           592-B         710           592-F         808           592-PTE         861           592-Q         862           592-V         127           593         860           593-V         812           1067A         716           1067B         717           1115         718           1117         719           2416         720           2424         721           3461         870           3500         722           3500A         809           3502         850           3503         724           3506         725           3507         726 <td>541-B</td> <td>702</td>	541-B	702
541-QFT         317           541-T         703           565         366           568         367           570         368           587         704           588         705           589         810           590         706           590-P         707           592         708           592-A         709           592-B         710           592-F         808           592-PTE         861           592-Q         862           592-V         127           593         860           593-V         812           1067A         716           1067B         717           1115         718           1117         719           2416         720           2424         721           3461         870           3500         722           3500A         809           3502         850           3503         724           3506         725           3507         726		i
541-T       703         565       366         568       367         570       368         587       704         588       705         589       810         590       706         590-P       707         592       708         592-A       709         592-B       710         592-F       808         592-PTE       861         592-Q       862         592-V       127         593       860         593-V       812         1067A       716         1067B       717         1115       718         1117       719         2416       720         2424       721         3461       870         3500       722         3500A       809         3502       850         3503       724         3506       725         3507       726		
565         366           568         367           570         368           587         704           588         705           589         810           590         706           590-P         707           592         708           592-A         709           592-B         710           592-F         808           592-PTE         861           592-Q         862           592-V         127           593         860           593-V         812           1067A         716           1067B         717           1115         718           1117         719           2416         720           2424         721           3461         870           3500         722           3500A         809           3502         850           3503         724           3506         725           3507         726		
568         367           570         368           587         704           588         705           589         810           590         706           590-P         707           592         708           592-A         709           592-B         710           592-F         808           592-PTE         861           592-Q         862           592-V         127           593         860           593-V         812           1067A         716           1067B         717           1115         718           1117         719           2416         720           2424         721           3461         870           3500         722           3500A         809           3502         850           3503         724           3506         725           3507         726		<del>•</del>
570         368           587         704           588         705           589         810           590         706           590-P         707           592         708           592-A         709           592-B         710           592-F         808           592-PTE         861           592-Q         862           592-V         127           593         860           593-V         812           1067A         716           1067B         717           1115         718           1117         719           2416         720           2424         721           3461         870           3500         722           3500A         809           3502         850           3503         724           3506         725           3507         726		<del> </del>
587         704           588         705           589         810           590         706           590-P         707           592         708           592-A         709           592-B         710           592-F         808           592-PTE         861           592-Q         862           592-V         127           593         860           593-V         812           1067A         716           1067B         717           1115         718           1117         719           2416         720           2424         721           3461         870           3500         722           3500A         809           3502         850           3503         724           3504         852           3507         726		
588         705           589         810           590         706           590-P         707           592         708           592-A         709           592-B         710           592-F         808           592-PTE         861           592-Q         862           592-V         127           593         860           593-V         812           1067A         716           1067B         717           1115         718           1117         719           2416         720           2424         721           3461         870           3500         722           3500A         809           3502         850           3503         724           3504         852           3507         726		i
589         810           590         706           590-P         707           592         708           592-A         709           592-B         710           592-F         808           592-PTE         861           592-Q         862           592-V         127           593         860           593-V         812           1067A         716           1067B         717           1115         718           1117         719           2416         720           2424         721           3461         870           3500         722           3500A         809           3502         850           3503         724           3506         725           3507         726		<del> </del>
590         706           590-P         707           592         708           592-A         709           592-B         710           592-F         808           592-PTE         861           592-Q         862           592-V         127           593         860           593-V         812           1067A         716           1067B         717           1115         718           1117         719           2416         720           2424         721           3461         870           3500         722           3500A         809           3502         850           3503         724           3504         852           3507         726		1
590-P         707           592         708           592-A         709           592-B         710           592-F         808           592-PTE         861           592-Q         862           592-V         127           593         860           593-V         812           1067A         716           1067B         717           1115         718           1117         719           2416         720           2424         721           3461         870           3500         722           3500A         809           3502         850           3503         724           3504         852           3507         726		1
592         708           592-A         709           592-B         710           592-F         808           592-PTE         861           592-Q         862           592-V         127           593         860           593-V         812           1067A         716           1067B         717           1115         718           1117         719           2416         720           2424         721           3461         870           3500         722           3500A         809           3502         850           3503         724           3504         852           3507         726		1
592-A         709           592-B         710           592-F         808           592-PTE         861           592-Q         862           592-V         127           593         860           593-V         812           1067A         716           1067B         717           1115         718           1117         719           2416         720           2424         721           3461         870           3500         722           3500A         809           3502         850           3503         724           3504         852           3507         726		1
592-B         710           592-F         808           592-PTE         861           592-Q         862           592-V         127           593         860           593-V         812           1067A         716           1067B         717           1115         718           1117         719           2416         720           2424         721           3461         870           3500         722           3500A         809           3502         850           3503         724           3504         852           3507         726		1
592-F       808         592-PTE       861         592-Q       862         592-V       127         593       860         593-V       812         1067A       716         1067B       717         1115       718         1117       719         2416       720         2424       721         3461       870         3500       722         3500A       809         3502       850         3503       724         3504       852         3507       726		<del>†</del>
592-PTE         861           592-Q         862           592-V         127           593         860           593-V         812           1067A         716           1067B         717           1115         718           1117         719           2416         720           2424         721           3461         870           3500         722           3500A         809           3502         850           3503         724           3504         852           3507         726		i
592-Q         862           592-V         127           593         860           593-V         812           1067A         716           1067B         717           1115         718           1117         719           2416         720           2424         721           3461         870           3500         722           3500A         809           3502         850           3503         724           3504         852           3507         726		
592-V         127           593         860           593-V         812           1067A         716           1067B         717           1115         718           1117         719           2416         720           2424         721           3461         870           3500         722           3500A         809           3502         850           3503         724           3504         852           3506         725           3507         726		<del> </del>
593         860           593-V         812           1067A         716           1067B         717           1115         718           1117         719           2416         720           2424         721           3461         870           3500         722           3500A         809           3502         850           3503         724           3504         852           3506         725           3507         726		<del>†</del>
593-V         812           1067A         716           1067B         717           1115         718           1117         719           2416         720           2424         721           3461         870           3500         722           3500A         809           3502         850           3503         724           3504         852           3506         725           3507         726		
1067A     716       1067B     717       1115     718       1117     719       2416     720       2424     721       3461     870       3500     722       3500A     809       3502     850       3503     724       3504     852       3507     726		i
1067B 717 1115 718 1117 719 2416 720 2424 721 3461 870 3500 722 3500A 809 3502 850 3503 724 3504 852 3506 725 3507 726		
1115     718       1117     719       2416     720       2424     721       3461     870       3500     722       3500A     809       3502     850       3503     724       3504     852       3506     725       3507     726		1 1 2
1117     719       2416     720       2424     721       3461     870       3500     722       3500A     809       3502     850       3503     724       3504     852       3506     725       3507     726		
2416     720       2424     721       3461     870       3500     722       3500A     809       3502     850       3503     724       3504     852       3506     725       3507     726		1
2424     721       3461     870       3500     722       3500A     809       3502     850       3503     724       3504     852       3506     725       3507     726		i
3461     870       3500     722       3500A     809       3502     850       3503     724       3504     852       3506     725       3507     726		i e
3500     722       3500A     809       3502     850       3503     724       3504     852       3506     725       3507     726		i e
3500A     809       3502     850       3503     724       3504     852       3506     725       3507     726		<del>•</del>
3502     850       3503     724       3504     852       3506     725       3507     726		i
3503     724       3504     852       3506     725       3507     726		1
3504     852       3506     725       3507     726		<del>†</del>
3506 725 3507 726		i
3507 726		•
		i e
3509  831		i
	3509	831

FTB Form No.	Doc ID No.
3510	728
3514	846
3519	122
3520 PIT	855
3520 BE	856
3520 RVK	857
3521	730
3522	611
3523	731
3525	834
3526	732
3531	844
3532	848
3533	733
3533-B	851
3534	858
3535	859
3536	622
3537	612
3538	621
3539	614
3540	735
3541	830
3544	863
3544A	822
3546	736
3547	737
3548	738
3551	829
3554	843
3563	123
3568	869
3574	741
3576	124
3577	+
	615
3578	616
3579	617
3580	742
3581	807
3582	125
3582-X	130
3586	618
3587	619
3588	620
3592	845
3593	849
3596	847
3725	743
3726	813
3800	744

FTB Form No.	Doc ID No.
3801	745
3801-CR	746
3802	747
3803	748
3804	876
3804-CR	877
3805E	750
3805P	751
3805 Q	752
3805V	753
3805Z	754
3807	756
3808	757
3809	758
3814	854
3820	880
3821	881
3831	878
3832	759
3834	760
3835	879
3840	842
3843	128
3853	866
3864	761
3885	762
3885A	763
3885F	764
3885L	765
3885P	766
3893	623
3895	865
3913	873
4197	868
5805	767
5805F	768
5806	769
5870A	770
B (100S)	771

FTB Form No.	Doc ID No.
C (100S)	772
CA (540)	773
CA (540NR)	774
D (100S)	775
D (540)	776
D (540NR)	777
D (541)	778
D (565)	779
D (568)	780
D-1	781
EO (565)	832
EO (568)	833
G-1	782
H (100)	783
H (100S)	784
H (100W)	785
J (541)	786
K-1 (100S)	787
K-1 (541)	788
K-1 (565)	789
K-1 (568)	790
P (100)	795
P (100W)	796
P (540)	797
P (540NR)	798
P (541)	799
QS	800
R	801
S	802
W-2	804
Χ	853
RDP Worksheet	811

For a full 7-digit Document ID, the positions are parsed as follows:

Position Contents

1-3. . . . . . . Doc ID Number (360, 610, etc.)

4 . . . . . . . Side/Page number (1-digit number, exclude text)


5-6 . . . . . . Tax year (2 digits, i.e., "23")

7 . . . . . . . Source code ("4" = substitute form,

"6" = scannable form)

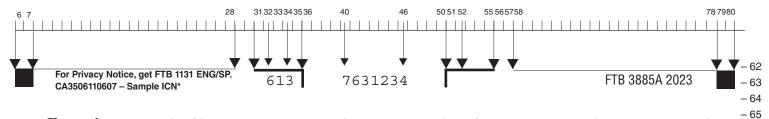
# Samples of Internal Control Number (ICN) Placement, Bottom Line Registration Marks, and Document ID Placement

• Side 1 – Example of ICN placement in top margin. Required on Form 540NR.



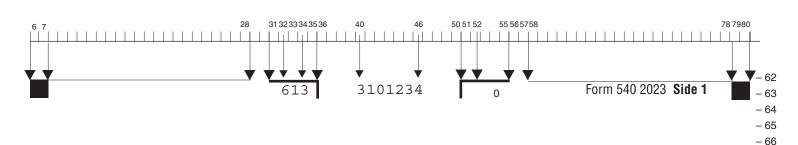
- Example of ICN, Bottom Registration Marks, and Document ID
  - Use on Side 1 of all substitute forms and vouchers.
  - Use on Side 2 of ALL forms and vouchers.

Example includes the document ID string with CTP ID, Anchor Marks, and sample ICN placement.



• Exception: Example of bottom registration marks. To use on Side 1 of Form 540NR. No data must print in the footer on these forms.

(Example uses absolute positioning 540 document ID.)



- 66

<sup>\*</sup> Other than the *Exception Example* forms on Side 1, companies may place the ICN in the bottom margin on either the left or right of the bottom registration marks. The ICN should print between print positions 11 and 28 on the left, or print positions 57 through 75 on the right.

# Forms That Require FTB Approval

Do not submit any blank forms. Number of forms that you must submit:

- Substitute Forms 100, 100S, 100W, 100X, 540, 540 2EZ, 540NR, 565, 568, 3514, 5805; and Substitute Schedules CA (540), K-1 (100S), K-1 (565), K-1 (568), W-2, and X: For electronic process submit 3 original samples with different taxpayer information. For paper process, submit 2 copies of 3 original samples with different taxpayer information. Sample pages should not be double-sided.
- Scannable PIT and BE Payment Forms/Vouchers: For electronic process submit 3 original samples with different taxpayer information. For paper process, submit 2 copies of 3 original samples with different taxpayer information. Sample pages should not be double-sided.
- All other forms: For electronic process submit 1 original sample with taxpayer information. For paper process, submit 2 copies of 1 original sample with taxpayer information. Sample pages should not be double-sided.

Form	What FTB will review	
Form 100	form, shading, entity data placement (including codes for "RP" box), keying symbols, CTP ID, document ID, anchor marks, bottom registration marks, source code "4"	
Scannable Form 100-ES*	conventional form, line geometry, entity data placement, tax data placement, CTP ID, document ID, form size, anchor marks, bottom registration marks, source code "6"	
Form 100S	form, shading, entity data placement (including codes for "RP" box), keying symbols, CTP ID, document ID, anchor marks, bottom registration marks, source code "4"	
Form 100W	form, shading, entity data placement (including codes for "RP" box), keying symbols, CTP ID, document ID, anchor marks, bottom registration marks, source code "4"	
Form 100-WE	form, keying symbols, CTP ID, document ID, anchor marks, bottom registration marks, source code "4"	
Form 100X	form, shading, entity data placement (including codes for "RP" box), keying symbols, CTP ID, document ID, anchor marks, bottom registration marks, source code "4"	
Form 109	form, keying symbols, CTP ID, document ID, anchor marks, bottom registration marks, source code "4"	
Form 199	form, keying symbols, CTP ID, document ID, anchor marks, bottom registration marks, source code "4"	
Scannable Form 540-ES*	conventional form, line geometry, entity data placement, tax data placement, CTP ID, document ID, anchor marks, form size, bottom registration marks, source code "6"	
Form 540	form, shading, entity data placement (including codes for ARRP "RP" box), keying symbols, CTP ID, document ID, anchor marks, bottom registration marks, source code "4", paper filing survey code	
Form 540 2EZ	form, shading, entity data placement (including codes for ARRP "RP" box), keying symbols, CTP ID, document ID, anchor marks, bottom registration marks, source code "4", paper filing survey code	
Form 540NR	form, shading, entity data placement (including codes for ARRP "RP" box), keying symbols, 4-digit decimal placement on Side 2, line 36, line 38, and line 54, CTP ID, document ID, anchor marks, bottom registration marks, source code "4", paper filing survey code	
Form 541	form, keying symbols, CTP ID, document ID, anchor marks, bottom registration marks, source code "4"	
Form 541-A	form, keying symbols, CTP ID, document ID, anchor marks, bottom registration marks, source code "4"	
Form 541-B	form, keying symbols, CTP ID, document ID, anchor marks, bottom registration marks, source code "4"	
Form 541-QFT	form, keying symbols, CTP ID, document ID, anchor marks, bottom registration marks, source code "4"	
Form 541-T	form, CTP ID, document ID, anchor marks, bottom registration marks, source code "4"	
Scannable Form 541-ES*	conventional form, line geometry, entity data placement, tax data placement, CTP ID, document ID, form size, anchor marks, bottom registration marks, source code "6"	
Form 565	form, shading, entity data placement (including codes for "RP" box), keying symbols, CTP ID, document ID, anchor marks, bottom registration marks, source code "4"	
Form 568	form, shading, entity data placement (including codes for "RP" box), keying symbols, CTP ID, document ID, anchor marks, bottom registration marks, source code "4"	
Form 570	CTP ID, document ID, anchor marks, bottom registration marks, source code "4"	
Form 587	CTP ID, document ID, anchor marks, bottom registration marks, source code "4"	
Form 588	form, keying symbols, CTP ID, document ID, anchor marks, bottom registration marks, source code "4"	
Form 589	form, keying symbols, CTP ID, document ID, anchor marks, bottom registration marks, source code "4"	
Form 590	CTP ID, document ID, anchor marks, bottom registration marks, source code "4"	
Form 590-P	CTP ID, document ID, anchor marks, bottom registration marks, source code "4"	
Form 592	form, keying symbols, CTP ID, document ID, anchor marks, bottom registration marks, source code "4"	
Form 592-A*	form, CTP ID, document ID, anchor marks, bottom registration marks, source code "4"	
Form 592-B	form, CTP ID, document ID, anchor marks, bottom registration marks, source code "4"	
Form 592-F	form, keying symbols, CTP ID, document ID, anchor marks, bottom registration marks, source code "4"	

Form	What FTB will review		
Form 592-PTE	form, CTP ID, document ID, anchor marks, bottom registration marks, source code "4"		
Form 592-Q*	form, CTP ID, document ID, anchor marks, bottom registration marks, source code "4"		
Form 592-V*	form, CTP ID, document ID, anchor marks, bottom registration marks, source code "4"		
Form 593	form, keying symbols, CTP ID, document ID, anchor marks, bottom registration marks, source code "4"		
Form 593-V*	form, CTP ID, document ID, anchor marks, bottom registration marks, source code "4"		
FTB 1067A	form, keying symbols, CTP ID, document ID, anchor marks, bottom registration marks, source code "4"		
FTB 1067B	CTP ID, document ID, anchor marks, bottom registration marks, source code "4"		
FTB 1115	CTP ID, document ID, anchor marks, bottom registration marks, source code "4"		
FTB 1117	CTP ID, document ID, anchor marks, bottom registration marks, source code "4"		
FTB 2416	CTP ID, document ID, anchor marks, bottom registration marks, source code "4"		
FTB 2424	CTP ID, document ID, anchor marks, bottom registration marks, source code "4"		
FTB 3461	CTP ID, document ID, anchor marks, bottom registration marks, source code "4"		
FTB 3500	form, CTP ID, document ID, anchor marks, bottom registration marks, source code "4"		
FTB 3500A	form, CTP ID, document ID, anchor marks, bottom registration marks, source code "4"		
FTB 3502	form, keying symbols, CTP ID, document ID, anchor marks, bottom registration marks, source code "4"		
FTB 3504	CTP ID, document ID, anchor marks, bottom registration marks, source code "4"		
FTB 3503	CTP ID, document ID, anchor marks, bottom registration marks, source code "4"		
FTB 3506	form, keying symbols, CTP ID, document ID, anchor marks, bottom registration marks, source code "4"		
FTB 3507	keying symbols, CTP ID, document ID, anchor marks, bottom registration marks, source code "4"		
FTB 3507	CTP ID, document ID, anchor marks, bottom registration marks, source code "4"		
	<u> </u>		
FTB 3510	form, keying symbols, CTP ID, document ID, anchor marks, bottom registration marks, source code "4"		
FTB 3514	form, keying symbols, CTP ID, document ID, anchor marks, bottom registration marks, source code "4"		
Scannable FTB 3519*	conventional form, line geometry, entity data placement, tax data placement, CTP ID, document ID, anchor marks, bottom registration marks, source code "6"		
FTB 3520-PIT	form, keying symbols, CTP ID, document ID, anchor marks, bottom registration marks, source code "4"		
FTB 3520-BE	form, keying symbols, CTP ID, document ID, anchor marks, bottom registration marks, source code "4"		
FTB 3520-RVK	form, keying symbols, CTP ID, document ID, anchor marks, bottom registration marks, source code "4"		
FTB 3521	keying symbol, CTP ID, document ID, anchor marks, bottom registration marks, source code "4"		
Scannable FTB 3522*	conventional form, line geometry, entity data placement, tax data placement, CTP ID, document ID, anchor marks, bottom registration marks, source code "6"		
FTB 3523	form, keying symbols, CTP ID, document ID, anchor marks, bottom registration marks, source code "4"		
FTB 3525	form, keying symbols, CTP ID, document ID, anchor marks, bottom registration marks, source code "4"		
FTB 3526	form, keying symbols, CTP ID, document ID, anchor marks, bottom registration marks, source code "4"		
FTB 3531	form, keying symbols, CTP ID, document ID, anchor marks, bottom registration marks, source code "4"		
FTB 3532	form, keying symbols, CTP ID, document ID, anchor marks, bottom registration marks, source code "4"		
FTB 3533-B	CTP ID, document ID, anchor marks, bottom registration marks, source code "4"		
FTB 3533	CTP ID, document ID, anchor marks, bottom registration marks, source code "4"		
FTB 3534	form, keying symbols, CTP ID, document ID, anchor marks, bottom registration marks, source code "4"		
FTB 3535	form, keying symbols, CTP ID, document ID, anchor marks, bottom registration marks, source code "4"		
Scannable FTB 3536*	conventional form, line geometry, entity data placement, tax data placement, CTP ID, document ID, anchor marks, bottom registration marks, source code "6"		
Scannable FTB 3537*	conventional form, line geometry, entity data placement, tax data placement, CTP ID, document ID, anchor marks, bottom registration marks, source code "6"		
Scannable FTB 3538*	conventional form, line geometry, entity data placement, tax data placement, CTP ID, document ID, anchor marks, bottom registration marks, source code "6"		
Scannable FTB 3539*	conventional form, line geometry, entity data placement, tax data placement, CTP ID, document ID, anchor marks, bottom registration marks, source code "6"		
FTB 3540	CTP ID, document ID, anchor marks, bottom registration marks, source code "4"		
FTB 3541	CTP ID, document ID, anchor marks, bottom registration marks, source code "4"		

Form	What FTB will review		
FTB 3544	CTP ID, document ID, anchor marks, bottom registration marks, source code "4"		
FTB 3546	CTP ID, document ID, anchor marks, bottom registration marks, source code "4"		
FTB 3547	CTP ID, document ID, anchor marks, bottom registration marks, source code "4"		
FTB 3548	CTP ID, document ID, anchor marks, bottom registration marks, source code "4"		
FTB 3551	keying symbol, CTP ID, document ID, anchor marks, bottom registration marks, source code "4"		
FTB 3554	keying symbol, CTP ID, document ID, anchor marks, bottom registration marks, source code "4"		
Scannable FTB 3563*	conventional form, line geometry, entity data placement, tax data placement, CTP ID, document ID, anchor marks, bottom registration marks, source code "6"		
FTB 3568	CTP ID, document ID, anchor marks, bottom registration marks, source code "4"		
FTB 3574	CTP ID, document ID, anchor marks, bottom registration marks, source code "4"		
FTB 3576	form, CTP ID, document ID, anchor marks, bottom registration marks, source code "4"		
FTB 3577	form, CTP ID, document ID, anchor marks, bottom registration marks, source code "4"		
FTB 3578	form, CTP ID, document ID, anchor marks, bottom registration marks, source code "4"		
FTB 3579	form, CTP ID, document ID, anchor marks, bottom registration marks, source code "4"		
FTB 3580	CTP ID, document ID, anchor marks, bottom registration marks, source code "4"		
FTB 3581	form, CTP ID, document ID, anchor marks, bottom registration marks, source code "4"		
Scannable FTB 3582*	conventional form, line geometry, entity data placement, tax data placement, CTP ID, document ID, anchor marks, bottom registration marks, source code "6"		
Scannable FTB 3582X*	conventional form, line geometry, entity data placement, tax data placement, CTP ID, document ID, anchor marks, bottom registration marks, source code "6"		
Scannable FTB 3586*	conventional form, line geometry, entity data placement, tax data placement, CTP ID, document ID, anchor marks, bottom registration marks, source code "6"		
Scannable FTB 3587*	conventional form, line geometry, entity data placement, tax data placement, CTP ID, document ID, anchor marks, bottom registration marks, source code "6"		
Scannable FTB 3588*	conventional form, line geometry, entity data placement, tax data placement, CTP ID, document ID, anchor marks, bottom registration marks, source code "6"		
FTB 3592	form, CTP ID, document ID, anchor marks, bottom registration marks, source code "4"		
FTB 3596	form, keying symbols, CTP ID, document ID, anchor marks, bottom registration marks, source code "4"		
FTB 3725	form, CTP ID, document ID, anchor marks, bottom registration marks, source code "4"		
FTB 3726	form, CTP ID, document ID, anchor marks, bottom registration marks, source code "4"		
FTB 3800	CTP ID, document ID, anchor marks, bottom registration marks, source code "4"		
FTB 3801	form, keying symbols, CTP ID, document ID, anchor marks, bottom registration marks, source code "4"		
FTB 3801-CR	CTP ID, document ID, anchor marks, bottom registration marks, source code "4"		
FTB 3802	CTP ID, document ID, anchor marks, bottom registration marks, source code "4"		
FTB 3803	CTP ID, document ID, anchor marks, bottom registration marks, source code "4"		
FTB 3804	CTP ID, document ID, anchor marks, bottom registration marks, source code "4"		
FTB 3804-CR	CTP ID, document ID, anchor marks, bottom registration marks, source code "4"		
FTB 3805E	form, keying symbols, CTP ID, document ID, anchor marks, bottom registration marks, source code "4"		
FTB 3805P	form, CTP ID, document ID, anchor marks, bottom registration marks, source code "4"		
FTB 3805Q	CTP ID, document ID, anchor marks, bottom registration marks, source code "4"		
FTB 3805V	form, keying symbols, CTP ID, document ID, anchor marks, bottom registration marks, source code "4"		
FTB 3805Z	form, keying symbols, CTP ID, document ID, anchor marks, bottom registration marks, source code "4"		
FTB 3807	CTP ID, document ID, anchor marks, bottom registration marks, source code "4"		
FTB 3808	form, keying symbols, CTP ID, document ID, anchor marks, bottom registration marks, source code "4"		
FTB 3809	form, keying symbols, CTP ID, document ID, anchor marks, bottom registration marks, source code "4"		
FTB 3814	form, entity data placement, keying symbols, CTP ID, document ID, anchor marks, bottom registration marks, source code "4"		
FTD 0000 (NEW)	CTP ID, document ID, anchor marks, bottom registration marks, source code "4"		
FTB 3820 (NEW)	OTF ID: GOCGIIICIIL ID: GIICIOI IIIGINS: DOLLOIII ICUISLIGIIOII IIIGINS: SOUICE COUE 4		

Form	What FTB will review
FTB 3831	CTP ID, document ID, anchor marks, bottom registration marks, source code "4"
FTB 3832	CTP ID, document ID, anchor marks, bottom registration marks, source code "4"
FTB 3834	CTP ID, document ID, anchor marks, bottom registration marks, source code "4"
FTB 3835	CTP ID, document ID, anchor marks, bottom registration marks, source code "4"
FTB 3840	form, keying symbols, CTP ID, document ID, anchor marks, bottom registration marks, source code "4"
Scannable FTB 3843*	conventional form, line geometry, entity data placement, tax data placement, CTP ID, document ID,
	anchor marks, bottom registration marks, source code "6"
FTB 3853	CTP ID, document ID, anchor marks, bottom registration marks, source code "4"
FTB 3864	form, keying symbols, CTP ID, document ID, anchor marks, bottom registration marks, source code "4"
FTB 3885	CTP ID, document ID, anchor marks, bottom registration marks, source code "4"
FTB 3885A	form, keying symbols, CTP ID, document ID, anchor marks, bottom registration marks, source code "4"
FTB 3885F	CTP ID, document ID, anchor marks, bottom registration marks, source code "4"
FTB 3885L	CTP ID, document ID, anchor marks, bottom registration marks, source code "4"
FTB 3885P	CTP ID, document ID, anchor marks, bottom registration marks, source code "4"
Scannable FTB 3893	conventional form, line geometry, entity data placement, tax data placement, CTP ID, document ID, anchor marks, bottom registration marks, source code "6"
FTB 3895	CTP ID, document ID, anchor marks, bottom registration marks, source code "4"
FTB 3913	CTP ID, document ID, anchor marks, bottom registration marks, source code "4"
FTB 4197	CTP ID, document ID, anchor marks, bottom registration marks, source code "4"
FTB 5805	form, entity data placement, keying symbols, CTP ID, document ID, anchor marks, bottom registration marks, source code "4"
FTB 5805F	form, keying symbols CTP ID, document ID, anchor marks, bottom registration marks, source code "4"
FTB 5806	CTP ID, document ID, anchor marks, bottom registration marks, source code "4"
FTB 5870-A	CTP ID, document ID, anchor marks, bottom registration marks, source code "4"
FTB 8453	form, 3-digit CTP ID in upper left-hand top margin
FTB 8453-C	form, 3-digit CTP ID in upper left-hand top margin
FTB 8453-EO	form, 3-digit CTP ID in upper left-hand top margin
FTB 8453-FID	form, 3-digit CTP ID in upper left-hand top margin
FTB 8453-FID (PMT)	form, 3-digit CTP ID in upper left-hand top margin
FTB 8453-LLC	form, 3-digit CTP ID in upper left-hand top margin
FTB 8453-OL	form, 3-digit CTP ID in upper left-hand top margin
FTB 8453-P	form, 3-digit CTP ID in upper left-hand top margin
FTB 8453 (PMT)	form, 3-digit CTP ID in upper left-hand top margin
FTB 8453-BE (PMT)	form, 3-digit CTP ID in upper left-hand top margin
FTB 8454	form, 3-digit CTP ID in upper left-hand top margin
FTB 8455	form, 3-digit CTP ID in upper left-hand top margin
FTB 8455-FID	form, 3-digit CTP ID in upper left-hand top margin
FTB 8879	form, 3-digit CTP ID in upper left-hand top margin
FTB 8879-FID	form, 3-digit CTP ID in upper left-hand top margin
FTB 8879 (PMT)	form, 3-digit CTP ID in upper left-hand top margin
SCH B (100S)	CTP ID, document ID, anchor marks, bottom registration marks, source code "4"
SCH C (100S)	CTP ID, document ID, anchor marks, bottom registration marks, source code "4"
SCH CA (540)	form, entity data placement, keying symbols, CTP ID, document ID, anchor marks, bottom registration marks, source code "4"
SCH CA (540NR)	form, shading, keying symbols, CTP ID, document ID, anchor marks, bottom registration marks, 4-digit decimal placement on Part IV, line 4, source code "4"
SCH D (100S)	CTP ID, document ID, anchor marks, bottom registration marks, source code "4"
SCH D (540)	form, keying symbols, CTP ID, document ID, anchor marks, bottom registration marks, source code "4"
SCH D (540NR)	form, keying symbols CTP ID, document ID, anchor marks, bottom registration marks, source code "4"
SCH D (541)	CTP ID, document ID, anchor marks, bottom registration marks, source code "4"
SCH D (565)	CTP ID, document ID, anchor marks, bottom registration marks, source code "4"
( )	,

Form	What FTB will review
SCH D (568)	CTP ID, document ID, anchor marks, bottom registration marks, source code "4"
SCH D-1	form, keying symbols CTP ID, document ID, anchor marks, bottom registration marks, source code "4"
SCH EO (565)	CTP ID, document ID, anchor marks, bottom registration marks, source code "4"
SCH EO (568)	CTP ID, document ID, anchor marks, bottom registration marks, source code "4"
SCH G-1	form, keying symbols CTP ID, document ID, anchor marks, bottom registration marks, source code "4"
SCH H (100)	CTP ID, document ID, anchor marks, bottom registration marks, source code "4"
SCH H (100S)	CTP ID, document ID, anchor marks, bottom registration marks, source code "4"
SCH H (100W)	CTP ID, document ID, anchor marks, bottom registration marks, source code "4"
SCH J (541)	CTP ID, document ID, anchor marks, bottom registration marks, source code "4"
SCH K-1 (100S)	form, entity placement, Shareholder name and identifying number in new fields, shading, keying symbols, CTP ID, document ID, anchor marks, bottom registration marks, source code "4"
SCH K-1 (541)	form, shading, keying symbols, CTP ID, document ID, anchor marks, bottom registration marks, source code "4"
SCH K-1 (565)	form, entity placement, Partner name and identifying number in new fields, shading, keying symbols, CTP ID, document ID, anchor marks, bottom registration marks, source code "4"
SCH K-1 (568)	form, entity placement, Member name and identifying number in new fields, shading, keying symbols, CTP ID, document ID, anchor marks, bottom registration marks, source code "4"
SCH P (100)	form, shading, keying symbols, CTP ID, document ID, anchor marks, bottom registration marks, source code "4"
SCH P (100W)	form, shading, keying symbols, CTP ID, document ID, anchor marks, bottom registration marks, source code "4"
SCH P (540)	form, shading, keying symbols, CTP ID, document ID, anchor marks, bottom registration marks, source code "4"
SCH P (540NR)	form, shading, keying symbols, 4-digit decimal placement on Side 2, line 38 and line 42, CTP ID, document ID, anchor marks, bottom registration marks, source code "4"
SCH P (541)	form, shading, CTP ID, document ID, anchor marks, bottom registration marks, source code "4"
SCH QS	CTP ID, document ID, anchor marks, bottom registration marks, source code "4"
SCH R (includes SCH R-7)	form, keying symbols, CTP ID, document ID, anchor marks, bottom registration marks, source code "4"
SCH S	form, keying symbols, CTP ID, document ID, anchor marks, bottom registration marks, source code "4"
SCH W-2	form, keying symbols, CTP ID, document ID, anchor marks, bottom registration marks, source code "4"
SCH X	form, entity data placement, keying symbols, CTP ID, document ID, anchor marks, bottom registration marks, source code "4"
RDP Worksheet	form, shading, CTP ID, document ID, anchor marks, bottom registration marks, source code "4"

<sup>\*</sup> Form **must** print at the bottom of the paper. Scannable Forms 100-ES, 540-ES, and 541-ES and substitute payment Forms 592-A, 592-V, 592-Q, and 593-V: **Do not** print more than one payment form/voucher per sheet of paper.

All forms must have the bottom margin registration marks, if applicable, and must include the correct document ID string. When two official forms print on the same sheet of paper, the form on top is the FTB form number used in the document ID string.

See "DOC ID LIST (Form Number to Use in Document ID "String")" for a complete list of the FTB forms and the correct "Doc ID Number" to use.

Also see "Samples of Internal Control Number (ICN) Placement, Bottom Line Registration Marks, and Document ID Placement," for more information.

Please note the following:

- If forms and schedules have hard coded zeroes, DO NOT allow your software to print zeroes in the fields affected
- When you develop your forms DO NOT include combed lines. Computer-generated forms DO NOT require hand-constrained
  monetary boxes for alpha characters (i.e., name and address). However, all alpha characters must print in upper case.
- Forms that don't have bottom margin registration marks and a Doc ID **must** include the company's 3-digit CTP ID in the upper left-hand margin on all sides of the form.

Standard Abbreviation	ns	
AIR FORCE BASE	AFB	ALABAMA
		ALASKA
APARTMENT	APT	AMERICAN SAMO
AVENUE	AV	ARIZONA
BOULEVARD	BL	ARKANSAS
BUILDING	BLDG	CALIFORNIA
CAUSEWAY	CSWY	COLORADO
CENTER	CTR	CONNECTICUT DELAWARE
		DISTRICT OF COLUM
CIRCLE	CIR	FEDERATED STATES (
COURT	CT	MICRONESIA
CROSSING	XING	FLORIDA
DEPARTMENT	DEPT	GEORGIA
DRIVE	DR	GUAM HAWAII
EAST*	Е	IDAHO
EXPRESSWAY	EXPY	ILLINOIS
		INDIANA
FLOOR	FL	IOWA
FREEWAY	FWY	KANSAS
HIGHWAY	HWY	KENTUCKY
LANE	LN	LOUISIANA MAINE
LOOP	LP	MARSHALL ISLANDS
		MARYLAND
NORTH*	N	MASSACHUSETTS
NORTHEAST*	NE	MICHIGAN
NORTHWEST*	NW	MINNESOTA
NUMBER/#	NO (Do not use # sign)	MISSISSIPPI
PARKWAY	PKY	MISSOURI MONTANA
PLACE	PL	NEBRASKA
		NEVADA
PLAZA	PLZ	NEW HAMPSHIRE
POINT	PT	NEW JERSEY
POST OFFICE BOX	PO BX	NEW MEXICO
ROAD	RD	NEW YORK
ROOM	RM	NORTH DAKOTA
SAN/SANTO	SN	NORTH DAKOTA NORTHERN MARIANA
		ISLANDS
SOUTH*	S	OHIO
SOUTHEAST*	SE	OKLAHOMA
SOUTHWEST*	SW	OREGON
SPACE	SP	PALAU
SQUARE	SQ	PENNSYLVANIA
		PUERTO RICO
STREET	ST	RHODE ISLAND SOUTH CAROLINA
SUITE	STE	SOUTH CAROLINA SOUTH DAKOTA
TERRACE	TER	TENNESSEE
TRACK	TRAK	TEXAS
UNIT	UN	UTAH
	WK	VERMONT
WALK		VIRGIN ISLANDS
WALKWAY	WKWY	VIRGINIA
WAY	WY	WASHINGTON WEST VIRGINIA
WEST*	W	WISCONSIN
		WYOMING

 $<sup>^{\</sup>ast}$  ABBREVIATE ONLY WHEN USED AS A DIRECTION.

<b>Country</b>	<b>Abbreviation</b>	List
----------------	---------------------	------

Country Abbreviatio	n L	IST	
Aruba	AA	Equatorial Guinea	EK
Antigua and Barbuda	AC	Estonia	ΕN
United Arab Emirates	AE	Eritrea	ER
Afghanistan	_	El Salvador	ES
Algeria		Ethiopia	ET
Azerbaijan	AJ	Czech Republic	EZ
Albania	AL	Finland	FI
Armenia	AM	Fiji	FJ
Andorra	AN	Falkland Islands (Islas	FK
Angola	AO	Malvinas) Federated States of	FM
American Samoa	AQ	Micronesia	LIVI
Argentina	AR	Faroe Islands	FO
Australia	AS	French Polynesia	FP
Ashmore and Cartier Islands	AT	Baker Island	FQ
Austria	AU	France	FR
Anguilla Akrotiri	AX	French Southern and Antarctic	
Antarctica	AY	Lands	
Bahrain	BA	The Gambia	GA
Barbados	BB	Gabon	GB
Botswana	BC	Georgia	GG
Bermuda	BD	Ghana	GH
Belgium	BE	Gibraltar	GI
Bahamas	BF	Grenada	GJ
Bangladesh	BG	Guernsey	GK
Belize	BH	Greenland	GL
Bosnia and Herzegovina	BK	Germany	GM
Bolivia	BL	Guam	GQ
Burma	ВМ	Greece	GR GT
Benin	BN	Guatemala	GV
Belarus	ВО	Guinea	GY
Solomon Islands	BP	Guyana Haiti	HA
Navassa Island	BQ	Hong Kong	HK
Brazil	BR	Heard Island and McDonald	HM
Bhutan	BT	Islands	1 1101
Bulgaria	BU	Honduras	НО
Bouvet Island	BV	Howland Island	HQ
Brunei	BX	Croatia	HR
Burundi	BY	Hungary	HU
Canada	CA	Iceland	IC
Cambodia Chad	CB	Indonesia	ID
	CD CE	Man, Isle of	IM
Sri Lanka Congo (Brazzaville)	CF	India	IN
Congo (Kinshasa)		British Indian Ocean Territory	10
China China	CH	Clipperton Island	IP
Chile	CI	IIaii	IR
Cayman Islands	CJ	Israel	IS
Cocos (Keeling) Islands	CK	Italy	IT
Cameroon	CM	Côte d'Ivoire (Ivory Coast)	IV IZ
Comoros	CN	Iraq Japan	JA
Colombia	CO	Jersey	JE
Northern Mariana Islands	CQ	Jamaica	JM
Coral Sea Islands	CR	Jan Mayen	JN
Costa Rica	CS	Jordan	JO
Central African Republic	CT	Johnston Atoll	JQ
Cuba	CU	Kenya	KE
Cape Verde	CV	Kyrgyzstan	KG
Cook Islands	CW	Korea, Democratic People's	KN
Cyprus	CY	Republic of (North)	
Denmark	DA	Kingman Reef	KQ
Djibouti	DJ	Kiribati	KR
Dominica	DO	Korea, Republic of (South)	KS
Jarvis Island		Christmas Island	KT
Dominican Republic		Kuwait	KU
Dhekelia	DX	Kosovo	ΚV
Ecuador	EC	Kazakhstan	KZ
Egypt	EG	Laos	LA
Ireland	El	Lebanon	LE

Latvia	LG	South Africa	SF
Lithuania	LH	Senegal	SG
Liberia	LI	St. Helena	SH
Slovakia	LO	Slovenia	SI
Palmyra Atoll	LQ	Sierra Leone	SL
Liechtenstein	LS	San Marino	SM
Lesotho	LT	Singapore	SN
Luxembourg	LU	Somalia	SO
Libya	LY	Spain	SP
Madagascar	MA	St. Lucia Island	ST
Macau		Sudan Svalbard	SU
Moldova Mongolia	1	Sweden	SV
	MH		SX
Montserrat Malawi	MI	Sandwich Islands	OX
Montenegro	MJ	Syria	SY
Macedonia	MK	Switzerland	SZ
Mali	ML	Saint Barthélemy	ТВ
Monaco	MN	Trinidad and Tobago	TD
Morocco	MO	Thailand	TH
Mauritius	MP	Tajikistan	TI
Midway Islands	MQ	Turks and Caicos Islands	TK
Mauritania	MR	Tokelau	TL
Malta	MT	Tonga	TN
Oman	MU	Togo	TO
Maldives	MV	São Tomé and Príncipe	TP
Mexico	MX	Tunisia	TS
Malaysia	MY	East Timor	TT
Mozambique	MZ	Turkey	TU
New Caledonia	NC	Tuvalu	TV
Niue	NE	Taiwan	TW
Norfolk Island	NF	Turkmenistan	TX
Niger	NG	Tanzania	TZ
Vanuatu	NH	Curação	UC
Nigeria	NI	Uganda	UG
Netherlands	NL	United Kingdom (England, Northern Ireland, Scotland,	UK
Sint Maarten	NN	and Wales)	
Norway	NO		UP
Nepal	NP	Burkina Faso	UV
Nauru	NR	Uruguay	UY
Suriname	NS	Uzbekistan	UZ
Nicaragua	NU	St. Vincent and the	VC
New Zealand	NZ	Grenadines	
Other Country	OC	10110-010101	VE
South Sudan	OD	British Virgin Islands	VI
Paraguay		Vietnam	VM
Pitcairn Islands	PC	Virgin Islands	VQ
Peru	PE	Holy See	VT
Paracel Islands	PF	Namibia	WA
Spratly Islands	PG	Wallis and Futuna	WF
Pakistan	PK		WI
Poland	PL	Wake Island	WC
Panama Portugal	PM PO	- Carrio	WS
Papua New Guinea	PP	Swaziland	WZ
Palau	PS	Yemen (Aden)	YM
Guinea-Bissau	PU	Zambia	ZA
Qatar	QA	Zimbabwe	ZI
Serbia	RI		
Marshall Islands	RM		
Saint Martin	RN		
Romania	RO		
Philippines	RP		
Puerto Rico	RQ		
Russia	RS		
Rwanda	RW.		

RW

SA SB SC SE

Rwanda

Saudi Arabia St. Pierre and Miquelon

St. Kitts and Nevis Seychelles

# Credit Names, Acronyms, and Code Number List

Include this list in your user manual. \*PIT = Personal Income Tax \*CT = Corporation Tax

<u>Credit Name</u>	<u>Acronym</u>	<u>Code</u>	PIT*	CT*
California Competes Tax	CA COMPETES	233	Χ	Χ
California Earned Income Tax	CA EITC	NONE	Χ	
California Motion Picture and Television Production	MOVIETVPROD	223	Χ	Χ
Cannabis Equity Tax Credit	CETC	247	Χ	Χ
Child Adoption Costs	CHILD ADOPT	197	Χ	
Child and Dependent Care Expenses	CHILDDEP EXP	232	Χ	
College Access Tax	COLLEGE FUND	235	Χ	Χ
Dependent Parent	DEP PARENT	173	Χ	
Disabled Access for Eligible Small Businesses	DSABL ACCESS	205	Χ	Χ
Donated Agricultural Products Transportation	DONATE AGTRN	204	Χ	Χ
Enhanced Oil Recovery	ENHNC OILREC	203	Χ	Χ
High-Road Cannabis Tax Credit	HRCTC	246	Χ	Χ
Homeless Hiring Tax Credit	HHTC	244	Χ	Χ
Joint Custody Head of Household	JT CSTDY HOH	170	Χ	
Low-Income Housing	LOW-INC HOUS	172	Χ	Χ
Natural Heritage Preservation	HERITAGE	213	Χ	Χ
New Advanced Strategic Aircraft	ADV STR AIR	236		Χ
New California Motion Picture and Television Production	NEW MOVTVPRD	237	Χ	Χ
New Donated Fresh Fruits or Vegetables credit	NEW FRUITVEG	238	Χ	Χ
New Employment	NEW EMPLMNT	234	Χ	Χ
Nonrefundable Renter's	NONE	NONE	Χ	
Other State Tax	OTHER STATE	187	Χ	
Pass-Through Entity Elective Tax	PTE ELECT	242	Χ	
Prior Year Alternative Minimum Tax	PRIOR YR AMT	188	Χ	Χ
Prison Inmate Labor	INMATE LABOR	162	Χ	Χ
Program 3.0 California Motion Picture and Television Production	CA MOVTVPRD	239	Χ	
Research	RESEARCH	183	Χ	Χ
Senior Head of Household	SR HOH	163	Χ	
Soundstage Filming Tax Credit	STG FLM CRDT	245	Χ	Χ
State Historic Rehabilitation Tax Credit	ST HIST REHB	243	Χ	Χ
Young Child Tax Credit	YCTC	NONE	Χ	

See "Repealed Credits with Carryover Provisions" list.

# **Repealed Credits with Carryover Provisions**

Include this list in your user manual. \*PIT = Personal Income Tax \*CT = Corporation Tax

Credit Name	<u>Acronym</u>	<u>Code</u>	PIT*	CT*
Agricultural Products	AGRI PRODUCT	175	Χ	X
Commercial Solar Electric System	COMSLR EL CO	196	Χ	Χ
Commercial Solar Energy	COM SLR NRG	181	Χ	Χ
Contribution of Computer Software	CTB COMPSOFT	202		Χ
Donated Fresh Fruits or Vegetables	DONATE FRESH	224	Χ	Χ
Employee Ridesharing:				
Employee Vanpool Program	R/S EMPLE VN	194	Χ	
Employer Child Care Contribution	CHLDCARE CTB	190	Χ	Χ
Employer Child Care Program	CHLDCARE PRG	189	Χ	Χ
Employer Ridesharing:				
Large Employer	R/S LG EMPLR	191	Χ	Χ
Small Employer	R/S SM EMPLR	192	Χ	Χ
Transit Passes	R/S TRANSIT	193	Χ	Χ
Energy Conservation	NRG CSRV CO	182	Χ	Χ
Enterprise Zone Hiring & Sales or Use Tax	EZ HIRE/USE	176	Χ	X
Environmental Tax	<b>ENVRMNTL TAX</b>	218	Χ	Χ
Farmworker Housing:				
New Construction/Rehabilitation	F/W HS CONST	207	Χ	Χ
Local Agency Military Base Recovery Area Sales or Use Tax	LAMBRA HR/US	198	Χ	X
Low-Emission Vehicles	LOW-EMS VHCL	160	Χ	Χ
Main Street Small Business Tax	MAIN STR CR	240	Χ	Χ
Main Street Small Business Tax II	MAIN ST II	241	Χ	Χ
Manufacturing Enhancement Area (MEA) Hiring	MEA HIRE	211	Χ	X
New Jobs	NEW JOBS	220	Χ	X
Orphan Drug	ORPHN DRG CO	185	Χ	Χ
Political Contributions	POLTCL CTB	184	Χ	
Recycling Equipment	RCYCL EQUIP	174	Χ	X
Residential Rental & Farm Sales	RES RNT/FARM	186	Χ	
Ridesharing	R/S CO	171	Χ	X
Salmon & Steelhead Trout Habitat Restoration	SALMON/TROUT	200	Χ	X
Solar Energy	SLR NRG CO	180	Χ	X
Solar Pump	SLR PUMP CO	179	Χ	X
Targeted Tax Area Hiring	TTA HIRE/USE	210	Χ	X
Targeted Tax Area Sales or Use Tax	TTA HIRE/USE	210	Χ	X
Technological Property Contributions	TECHPROP CTB	201		Χ
Water Conservation	WATRCSRV CO	178	Χ	
Young Infant	YNG INFNT CO	161	Χ	

# SUBSTITUTE TAX FORMS

# **Monetary Amounts**

FTB prefers vendor forms to be designed exactly like the official forms. If FTB forms are using hard coded zeroes, or penny lines, please do so as well. To avoid any processing errors the decimals and cents need to be away from the data and must be dollars only with no decimals or other punctuation, including present keying symbols. If the vendor is unable to program their software to match the official form, be sure to indicate this fact in every cover letter that accompanies each substitute forms review package.

All monetary amounts entered on the form must follow a consistent format. We strongly urge software companies to round all figures to whole dollar amounts. This follows the official tax return instructions.

Where most of FTB tax forms' monetary amounts are whole dollar amounts, there are a few exceptions to the rule. For Forms 589, 592, 592B, 592F, 592-PTE, and 593, the monetary amounts have dollars and cents requirements.

Unless a specific line instruction requires a zero (-0-), leave the line blank when there is no entry. **Do not** print the word "**NONE**."

# **Negative Amounts**

When printing negative monetary amounts, CTPs must use the following format:

-549

CTPs that design substitute forms for customers to complete by hand **must** submit those forms to the FTB for review and approval before releasing them for use by their customers.

#### Layout

The layout of any substitute tax form must follow the official form layout. This includes the title, space for the taxpayer name(s) and identification number(s), tax year, captions, line numbers, and line descriptions. See "Submitting Forms to the FTB for Approval" for more information.

Each tax form has a unique document ID string (see DOC ID LIST for the correct 'Doc ID Number' to use). If a company wants to combine any forms, they must notify the FTB first.

Software companies may include an explanation next to entries shown on a substitute form or use a supporting statement to explain an entry. If using a supporting statement, it must refer to the entry on the substitute form it supports. In turn, the entry on the substitute form must refer to the supporting statement.

Software companies may modify substitute tax forms that do not require FTB approval, to make them suitable for computer preparation; however, the form must include the bottom line registration marks and document ID string in the bottom margin. **Do not** make changes that would impair the FTB's ability to process, review, or store the forms. Call your assigned account agent, or send email to **substituteforms@ftb.ca.gov** with questions about a proposed design change.

Tax software programs may use copies of federal tax forms in place of separate California forms. However, the software must reconcile any California differences. For more information, get FTB Pub. 1006, California Tax Forms and Related Federal Forms at **ftb.ca.gov**. (This publication is updated annually).

# **Keying Symbols**

Keying symbols are codes that the FTB's key data operators use to identify quickly the correct information they need to data capture from a taxpayer's tax return.

**Note:** When keying symbols are present, DO NOT use decimal points.

Keying symbols on substitute forms must **exactly duplicate** the keying symbols on official forms. The FTB will not approve substitute or scannable forms if the keying symbols are not exact. For a list of forms that contain keying symbols see "Forms That Require the FTB Approval". See an example of the keying symbol's shape and size in the graphic that follows.



The actual symbols and their placement may change from year to year. Example of the keying symbols:

nle Tax Rate Schedule	
00 • FTB 3803	. 00
ne 11. If your federal AGI is more than	. 00
o, enter -0	.00
● Schedule G-1 ● FTB 5870A ● <b>34</b>	.00
• 35	.00
penses Credit. See instructions	<b>.</b> 00
code ● and amount ● 43	. 00
code ● and amount ● 44	.00

#### SUBSTITUTE TAX FORMS

## **Source Codes**

Use source code "4" in the document ID string on all substitute forms. (Use source code "6" in the document ID string on all scannable forms.)

#### Final Forms on the FTB Website

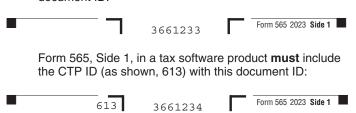
The FTB will post final proofs of tax forms to two different areas:

- The State Exchange System (SES) (August through mid-December each year)
- The FTB public access forms locator web page (beginning mid-December each year)

When companies download and print tax forms from the public access forms locator web page, the forms will contain source code "3." It is the company's responsibility to change the source code from "3" to "4" at the time the company adds its three-digit CTP ID. The following example contains all of the components that make up the document ID string for Form 565, Side 1. **The "613" is a fictitious CTP ID.** 

# For example:

Form 565, Side 1, on **ftb.ca.gov** will have this document ID:



# **Shading Requirements**

The FTB shades specific areas on some California tax forms. Substitute forms must include shading in the same areas shown on official forms. The FTB will not approve substitute forms that do not include shading.

#### How to Gain Additional Room on a Form

CTPs may limit captions and line descriptions from the official form to one print line on their substitute form. To do this, use abbreviations and contractions and omit articles and prepositions. Retain key words that make identification of the caption or line description clear. If you need assistance in this area, contact your assigned account agent, or send an email to substituteforms@ftb.ca.gov.

# Guidelines for Printing Taxpayer Entity Information for Substitute Forms 100, 100S, 100W, 100X, 565, and 568 and Schedules K-1 (100S), K-1 (565), and K-1 (568)

Use the substitute form specifications to program the entity data (taxpayer's name and address area, including codes to program in the "RP" box) for substitute Forms 100, 100S, 100W, 100X, 565, and 568 and Schedules K-1 (100S), K-1 (565), and K-1 (568). The FTB will not approve the substitute version of these forms without an entity area example.

## Use the following:

- "Business Entity Entry Instructions"
- BE scannable payment form approval checklist.
- See "Substitute Forms 100, 100S, 100W, and 100X Entity Entry Record Layout"
- See "Substitute Forms 565 and 568 Entity Entry Record Layout"
- See "Substitute Schedule K-1 (100S) Entity Entry Area Record Layout"
- See "Substitute Schedule K-1 (565 and 568) Entity Entry Area Record Layout"
- Anchor Marks must be on each side on Forms 100, 100S, 100W, 100X, 565, and 568 and Schedules K-1 (100S), K-1 (565), and K-1 (568)

# Guidelines for Developing Substitute Schedules K-1 (565 and 568)

All companies (i.e., tax software developers, professional tax preparers, transfer agents, and others) are required to complete and return a Letter of Intent (LOI) to develop substitute Schedules K-1 (565 and 568). All companies must conform annually to the provisions of Senate Bill 1724 signed into law on September 30, 2000.

# **ABSOLUTE POSITIONING TAX FORMS**

## Introduction

Absolute Positioning is the computer-prepared format of Forms, 540, 540 2EZ, 540NR, 3514, 5805, Schedule W-2, Schedule CA(540) and Schedule X, California Income Tax Returns and schedules.

For tax year 2023, it is mandatory for CTPs who are developing Form 540, 540 2EZ, 540NR, 3514, 5805 and Schedule CA(540), Schedule W-2 and Schedule X to use the Absolute Positioning format.

Absolute positions are used when any type of data field must be placed in an exact row/column position on the 10 characters per inch by 6 rows per inch grid.

# **Guidelines for Preparing Absolute Positioning Forms**

These guidelines are subject to change due to legislative changes, equipment innovations, and/or procedural improvements.

Taxpayer's Last Name and Social Security Number (SSN or ITIN).

For absolute positioning forms and schedules, print primary taxpayer's last name and SSN or ITIN in top margin on sides 2, and after.

# **Monetary Amounts**

Monetary amounts in the conventional area of the Absolute Positioning forms and schedules must be dollars only with no decimal points or other punctuation.

We strongly urge software companies to round all figures to whole dollar amounts in the conventional area. This follows the official return instructions.

Companies may program their software to print a "15 position" dollar amount in the conventional area of the Absolute Positioning forms and schedules.

Unless a specific line instruction requires a zero (-0-), leave the conventional line blank when there is no entry. Do not print the word "NONE" in the conventional area of the Absolute Positioning forms and schedules.

# **Negative Amounts**

Program negative monetary amounts to print in the conventional area as shown below. Do not use brackets in the conventional area.

Example: -549

# Layout

See the specifications for **Absolute Positioning 540**, 540 2EZ, 540NR, 3514, 5805, Schedule CA(540) Schedule W-2 and Schedule X.

# **Keying Symbols**

The conventional area of Absolute Positioning Form 540NR must include the current year's keying symbols.

# Paper Filing Survey Code

One character numeric field in footer, under the right "L" bracket, print line 63, print position 53.

Print Reason Codes:

"1"= I believe there is an extra cost to e-file

"2"= I believe e-filing is not secure

"3"= I do not want 3rd party software to have my data

"4"= I do not want Franchise Tax Board to have my data

"5" = My Federal e-file return was rejected

"6"= I have no Internet connection

Or blank

#### Font

Use Courier New, 12-point font for taxpayer entity information, (alpha characters must print in upper case), the conventional area, and the Doc ID, and CTP ID on print line 63.

# **Printing**

All printing must be:

- Laser (inkjet and desk jet are acceptable).
- Courier New, (12-point), standard OCR-A font, or "standard print" font. Do not use bold font (Print all alpha characters in upper case).
- Original printed output (no corrections). If corrections are necessary, reprint entire tax return (All Sides) to ensure changes made are accurately printed on the tax return.
- On one side of the paper (Do not duplex print i.e., do not duplex print Absolute Positioning Forms, Side 1 and Side 2 back-to- back). Although it is preferred that all sides print on separate sheets of paper, it is acceptable to duplex print only Sides after page 1.
   Page 1 should be on a separate sheet back-to-back.
- 6 lines per inch.
- Upper case for alpha characters.

# **Document ID String**

The document ID string is required on the absolute positioning forms and schedules. See "Bottom Margin Registration Marks, Anchor Marks, Document ID, and CTP ID" and "Samples of Internal Control Number (ICN) Placement, Bottom Line Registration Marks, and Document ID Placement" for more information.

# Guidelines for Printing Taxpayer Entity Information for the Absolute Positioning Forms

Use the following guidelines to print entity data (taxpayer's name and address area) on the Absolute Positioning Forms and Schedules. The FTB will not approve forms that fail to follow these guidelines.

**Taxpayer Entity Information Examples:** 

111-11-1111 LEE 23 PBA 123456 SARAH E LEE 1234 STATE ST CROWN CA 12345 111-11-1111 TAXP 222-22-2222 2.3 JORDAN A TAXPAYER JR KAITLYNN G TAXPAYER 12345 ½ SHORT ST ANYPLACE CA 12345 06-13-1948 02-04-1957 111-11-1111 TEXA AUSTIN M TEXAN HOMESTYLE NURSING HOME 1234 BEAUTIFUL DR WELCOME CA 54321 111-11-1111 BEEH 222-22-2222 MICKEY J BEEHAPPY LYNN S BEEHAPPY 9876 LONGNAME WY STE 141 PMB 12 WALLACE CA 12345-6789 111-11-1111 SMTT 222-22-2222 23 ROBERT J SMITH 03-12-2018 KIMBERLY SMITH 3452 BUSY DR UN 5 BORDERTOWN CA 12345 111-11-1111 MISS 23 ELIJAH M MISSION PO BOX 888 APO AE 09876 111-11-1111 JACK 222-22-2222 2.3 CHRIS A JACKSON G JACKSON 9876 LONG NAME WAY LONDON UK NOTTING HILL W11 2BQ

If there is no spouse/RDP name, leave the line blank. If there is no additional address or executor/guardian name, leave the line blank.

To minimize instances where a user may hear from a client about processing problems, your manual or other product reading material should include:

- "PIT Entity Entry Instructions"
- "Mailing and Assembly Instructions for the absolute positioning forms

# **PIT Entity Entry Instructions**

- Alpha characters must be in upper case, Courier New, 12-point font.
- Other than the hyphen (-) and slash (/), use no punctuation or symbols in the Street Address field.

See Taxpayer Entity Information Examples: JORDAN A TAXPAYER JR and AUSTIN M TEXAN.

 Do not use commas or periods to separate address information.

- Monetary amounts. See "Monetary Amounts" for specific details on how to enter monetary amounts in the conventional area.
- Do not use spaces or punctuation in the Name Control (first four letters of the taxpayer's last name) field.
- Use the Suffix field to enter generational name suffixes, such as "SR", "JR", "III", "IV". Use Roman numerals (alpha characters) for numeric suffixes.
- Do not include titles or ranks such as DR, MD, ENSIGN, SGT, etc.
- Do not use a space, punctuation, or symbols in name field(s).

# **Examples:**

First Name: JoAnne Enter: JOANNE

Last Name: Von Wodtke Enter: VONWODTKE

- · Last Name: Lee-Smith Enter: LEESMITH
- The taxpayer and spouse/RDP SSN must be 11 digits (includes "-"). Enter "000-00-0000" in the SSN field if an individual has applied for or does not have an SSN. See next bullet.
- Individual Taxpayer Identification Number (ITIN): If a taxpayer has an "ITIN," it should be entered in the SSN field.
- Enter Principal Business Activity (PBA) code, if applicable. **Do not** hardcode "PBA." "PBA" must print only with the code number (6-digit numeric). Otherwise, leave this field blank.

See Taxpayer Entity Information Example:

SARAH E. LEE.

 Enter deceased date of death for taxpayer or spouse/ RDP, if any, in appropriate field. Format is "MM-DD-YYYY." No punctuation other than the "-."

See Taxpayer Entity Information Example: ROBERT J SMITH.

 Enter last name only of taxpayer and spouse/RDP, if different, in the Prior Name fields (Example: Marriage in the current tax year changes spouse's/RDP's maiden name).

See Taxpayer Entity Information Example: JORDAN A. TAXPAYER and KAITLYNN

G. TAXPAYER.

Use standard abbreviations for the suffix of the street name. See "Standard Abbreviations."

- Do not enter apartment and apartment number/letter in the Street Address field. Enter in the designated "Apartment" and "Apartment Number" fields. These fields are on the same line as the "Street Address" field. Use these abbreviations in the "Apartment" field: APT, BLDG, SP, STE, RM, FL, and UN.
- Enter Private Mailbox (PMB) and PMB number/letter in the "PMB" and "PMB number/letter" fields. These fields are on the same line as the "Street Address" field.
- Do not hardcode "PMB." "PMB" must print with a "PMB number/letter." If no "PMB," leave both fields blank.
   See Taxpayer Entity Information Example: MICKEY J BEEHAPPY and LYNN S BEEHAPPY.

- Additional Information field is a supplemental field used only for: "in-care- of" name and additional address information. Other than slash (/) use no punctuation or symbols in this field. See Taxpayer Entity Information Example: AUSTIN M TEXAN.
- Military "APO" or "FPO" addresses:
- Enter "APO" or "FPO" in the first three positions of the City field.

Do not enter the name of the city for "APO" and "FPO" addresses.

Enter two-digit state code in the State field:

City Field	State Code	ZIP Code Range
APO	AA	34000-34099
APO	AE	09000-09999
FPO	AP	96200-96699

See *Taxpayer Entity Information Example:* ELIJAH M MISSION.

- In the State field, use the standard two-digit abbreviation for the state or United States possession. See "State or U.S. Possessions."
- If using a foreign address enter the city, foreign country name, foreign province/state/county name, and foreign postal code in the appropriate boxes. Follow the country's practice for entering the province/state/ county name and foreign postal code. You may also use the 2 digit Country Abbreviation from the list.

See Taxpayer Entity Information Example:

CHRIS A JACKSON and PAT G JACKSON.

- The ZIP Code can be 10 digits (includes hyphen "-").
- Enter date of birth (DOB) for taxpayer and spouse/ RDP in appropriate field. Format is "MM-DD-YYYY." No punctuation other than the "-."

See Taxpayer Entity Information Example:

JORDAN A. TAXPAYER and KAITLYNN G. TAXPAYER.

 Apply these guidelines, then truncate if the information exceeds the field length.

To help eliminate those instances when the City, State, and ZIP Code are entered into the City field, add an error check at the end of the City field for numeric characters.

# Mailing and Assembly Instructions for absolute positioning forms

# **Preparer Responsibilities**

Preparers should review their clients' tax returns for printer font problems and to ensure all of the following client information prints according to the specifications in this guide:

- Name(s), social security number(s) (or ITIN(s), address, and tax data.
- · Direct deposit refund banking information.
- Tax data problems in the conventional area (that could delay processing).

# Assembly and Mailing Instructions for absolute positioning forms

- Original tax return. Do not duplex print (Side 1, and Side 2 back-to-back.) Although it is preferred that all sides print on separate sheets of paper, it is acceptable for your customers and clients to duplex print only after Side 1.
- Do not make corrections on the original tax return without reprinting. (If something is incorrect, make the correction and reprint the entire tax return.)
- Sign the tax return in the space provided. If a joint tax return, spouse's/RDP's signature is required.
- Attach Schedule W-2, Wage and Tax Statement, directly behind last side (on top of Schedule CA (540NR), if applicable).
- When required, attach California supporting forms and schedules behind Schedule W-2. And, only if required, the supporting federal forms behind the California tax return package.
- Attach forms FTB 5805 and FTB 5805F, to the back of the completed California tax return package.
- Leave tax return, forms, and schedules loose. Do not staple.
- Using black or blue ink, make check or money order payable to the "Franchise Tax Board" for the full amount. Write the taxpayer's social security number or ITIN, if applicable (Make all checks or money orders payable in U.S. dollars and drawn against a U.S. financial institution).
- Enclose, but do not staple, any payment with the computer-generated absolute positioning forms.
- Mail original tax return (Do not mail a photocopy of the original).

We ask that you help us by encouraging your customers to read and review FTB Pub.1095D, Tax Practitioner Guidelines for Computer-Prepared Returns. We update this publication yearly with details on how practitioners can prepare their clients' returns accurately, using your tax software products.

# Return Mailing Addresses for Absolute Positioning Forms

Mail **REFUND or NO PAYMENT INCLUDED** tax returns to:

FRANCHISE TAX BOARD PO BOX 942840 SACRAMENTO CA 94240-0001

Mail **BALANCE DUE WITH PAYMENT INCLUDED** tax returns to:

FRANCHISE TAX BOARD PO BOX 942867 SACRAMENTO CA 94267-0001

# ABSOLUTE POSITIONING TAX FORMS

# **Absolute Positioning Form Approval Checklist**

Entity Data Placement To get entity data placement approval, submit tax returns that:
□ Have all fields in the correct location (see "Absolute Positioning Form Specifications" beginning).
☐ Follow "PIT Entity Entry Instructions."
□ Print an example of "Attach Federal Return."
☐ Print an example of "Do Not Attach Federal Return."
☐ Print an example entering taxpayer's Suffix (4 characters).
☐ Print an example entering spouse's Suffix (4 characters).
☐ Print an example with the Additional Information field.
☐ Print an example with the Executor/Guardian field.
☐ Print an example with Private Mailbox (PMB) and number/letter. Left align number (Do not hardcode "PMB").
☐ Print an example <b>without</b> a PMB and number/letter.
☐ Print an example with Foreign Address using the two-digit county abbreviation. (Leave State and ZIP Code blank.)
$\Box$ Print an example with Principal Business Activity (PBA) Code. <b>Left align</b> . If less than 6 characters, do not populate with
"0." (Do not hardcode "PBA.")
☐ Print an example with taxpayer Date of Birth (DOB) and spouse/RDP DOB (Use format: "MM-DD-YYYY").
□ Print an example <b>without</b> taxpayer and/or spouse/RDP DOB.
$\square$ Print an example with Prior Name field taxpayer and/or spouse/RDP last name only (Your choice).
□ Print an example <b>without</b> taxpayer and/or spouse/RDP Prior Name.
☐ Print an example with both "Taxpayer Deceased Date" code "D" AND "Spouse/RDP Deceased Date" code "C" in the
ARRP "RP" area.
☐ Print an example with "Taxpayer Side 1, Deceased Date" code "D" OR "Spouse/RDP Deceased Date" code "C" in the
ARRP "RP" area.
☐ Print an example <b>without</b> "Taxpayer Deceased Date" code "D" AND "Spouse/RDP Deceased Date" code "C" in the
ARRP "RP".
☐ Print an example with both Disaster code "9", Outside the USA code "O", AND Military code "U" in the ARRP "RP" area.☐ Print an example with Disaster code "9", Outside the USA code "O", OR Military code "U" in the ARRP "RP" area.
<ul> <li>□ Print an example with disaster code '9, Outside the USA code '0, OR Military code '0 in the ARRP 'RP' area.</li> <li>□ Print an example without Disaster code "9," Outside the USA code "0," AND Military code "U" in the ARRP "RP" area.</li> </ul>
☐ Print an example with IRC 965 code "E" in the ARRP "RP" area.
<ul> <li>□ Print an example with the 965 code 'E' in the ARRP "RP" area.</li> <li>□ Print an example without IRC 965 code "E" in the ARRP "RP" area.</li> </ul>
□ Have a fiscal year filer.*
☐ Have a calendar year filer.
☐ Have an original return with Amended as "blank".
☐ Have an amended return with Amended as "1".
Conventional Form  ☐ Print a "X" for the check box 5805 ( <b>5805 attached</b> ).
□ Print a "X" for the check box 5805F ( <b>5805F attached</b> ).
☐ Print a X lor the check box 38031 (3803) attached). ☐ Print an example of tax preparer ID Number (PTIN). <b>Mandatory</b> , professional products only.
<ul> <li>□ Print an example of tax preparer ID Number (FEIN). Mandatory, professional products only.</li> </ul>
<ul> <li>□ Print an example of the tax preparer ID Number (FEIN). Mandatory, professional products only.</li> </ul>
<ul> <li>□ Print an example of the tax preparer is Number (Fig. Mandatory), professional products only.</li> <li>□ Print an example of taxpayer email address and phone number.</li> </ul>
☐ Print an example of taxpayer email address and phone number. ☐ Print an example of one dependent that includes "Dependent 1 First Name," "Dependent 1 Last Name," "Dependent 1
Relationship," and "Dependent SSN" (Side 1, print lines 52, 54, 56 and 58). and include "SEE ATTACHED" (Side 1, print
line 58).
☐ Print an example <b>without</b> dependents.
☐ Print an example of one Direct Deposit of Refund (DDR) "includes: Label (DDR1) and Routing number, Account
number, and Account type".
☐ Print an example of two DDRs including label (DDR1 and DDR 2) and routing numbers, account number, and account
type – populate.
☐ Print an example of DDR Account Number, with less than 17 characters. Right align number.
□ Print an example without DDR.
☐ Hard coded Zeroes – If forms and schedules have hard coded zeroes, DO NOT allow your software to print zeroes in
the fields affected.
$\square$ Print Taxpayer's Last Name and SSN (or ITIN, if applicable) on and after in top margin.
□ Follow "Guidelines for Preparing Absolute Positioning Forms".

letter
Line Geometry – Follow "Samples of Internal Control Number (ICN) Placement, Bottom Line Registration Marks, and Document ID Placement".
☐ Bottom registration mark (1-point rule) line at horizontal position (print positions 6-28; 58-80 at print line 62).
□ Bottom registration mark (2-point rule) line at horizontal position (print positions 31-35 and 51-55) and vertical positions 35/36 and 50/51 at print line 62; end at print line 63.
Anchor Marks
$\square$ Print three anchor marks on each side. Solid, black square that is 3/16 of an inch square.
☐ Allow 1/4 of an inch of white space around the anchor marks ( <b>Exception</b> : Registration marks on print line 62 can touch the bottom anchor marks).
☐ Top anchor mark on print line 4, at print positions 59-60.
☐ Bottom left anchor mark on print line 63, at print positions 6-7.
☐ Bottom right anchor mark on print line 63, at print positions 79-80.
CTP ID
☐ Print 3-digit CTP ID (Courier New, 12-point font) in print positions 32, 33, and 34 on print line 63.
Document ID String
□ Doc. ID (Courier New 12-point font) is 7-digits in and must print in positions 40 through 46 on print line 63 (Must have four blank spaces before and after string).
$\square$ Doc. ID is correct (i.e., contains correct assigned form number, side/page number, tax year, and source code).
Paper Filing Survey Code
☐ One character numeric field in footer, under the right "L" bracket, print line 63, print position 53.
Print Reason Codes:
"1"= I believe there is an extra cost to e-file
"2"= I believe e-filing is not secure
"3"= I do not want 3rd party software to have my data
"4"= I do not want Franchise Tax Board to have my data
"5"= My Federal e-file return was rejected
"6"= I have no Internet connection
Or blank
Keying Symbols and Source Code
☐ Follow "Guidelines for Preparing Absolute Positioning Forms.

\* If your software does not support the specific fields on this list, please be sure to indicate that information in your company's review package cover

# Guidelines for Personal Income Tax (PIT) Scannable Payment Forms/Vouchers

Submitting PIT Scannable Payment	Line Geometry	
Forms/vouchers 540-ES, 541-ES, FTB 3519, 3563, 3582, 3582X, and 3843 Approval Checklist	□ Bold line at print line 49, prints at position 6 through position 80.	
All taxpayer data (print lines 51-58 ) are in Courier New 12-point font, not bold.	☐ Bottom registration mark .25-line weight rule at print line 62, prints at position 6 through position 28 and at position 58 through position 80.²	
Entity Data Placement	☐ Bottom registration mark 2-point rule at print line 62,	
To get entity data placement approval, submit vouchers that:	prints at position 31 through position 35 and at position 51 through position 55.	
☐ Print all alpha characters in upper case.	☐ Bottom registration mark 2-point vertical rule at print	
☐ Have all fields in the correct location.	line 62, end at print line 63, at print position 35/36 and	
☐ Follow "PIT Entity Entry Instructions" for absolute positioning Form 540.	position 50/51. <b>Anchor Marks</b> (Forms 540-ES, 541-ES, 3582, and	
☐ DO NOT FILL FIELDS WITH "X's." If your software	3582X only)	
does not support the maximum entity field size,	Print three anchor marks on each page.	
indicate the supported field size in your software	$\square$ Solid, black square that is 3/16 of an inch square.	
company's review package cover letter.  □ Print an example with the taxpayer's Last Name field.	☐ Allow 1/4 of an inch of white space around the anchor marks ( <b>Exception</b> : Registration marks on print line 62	
☐ Print an example with the spouse's Last Name field.	can touch the bottom anchor marks).	
<ul><li>□ Print an example entering taxpayer's Suffix (4 characters).</li></ul>	□ Top anchor mark on print line 4, at print positions 59-60.	
☐ Print an example entering spouse's Suffix (4 characters).	□ Bottom left anchor mark on print line 63, at print positions 6-7.	
☐ Print an example with the Additional Information field.	☐ Bottom right anchor mark on print line 63, at print	
☐ Print an example with the Executor/Guardian field.	positions 79-80.	
☐ Print an example with the Street Address field.	CTP ID	
☐ Print an example with Foreign Address using the two-digit country abbreviation. (Leave State and ZIP	☐ Print 3-digit CTP ID (Courier New 12-point font) in print positions 32, 33, and 34 on print line 63.	
Code blank).	Document ID String	
☐ Print example with Private Mailbox (PMB) and number. Left align the number/letter if less than 6 digits. <b>Do not hardcode "PMB."</b>	<ul> <li>□ Document ID (Courier New 12-point font) is 7-digits in and must print in positions 40 through 46 on print line 63 (Must have four blank spaces before and</li> </ul>	
☐ Print example without Private Mailbox (PMB) and number.	after string).  □ Document ID is correct (i.e., contains correct assigned	
☐ Give example of a fiscal year filer (APE).¹ (Applies to Forms 540-ES, 541-ES, FTB 3563, and FTB 3843 only).	form number, side/page number, tax year, and source code).	
☐ Give example of a calendar year filer (Place single	Fiduciary Name Control Guidelines	
"0" in print position 77). (Applies to Forms 540-ES, 541-ES, FTB 3563, and FTB 3843 only).	On Forms 541-ES, FTB 3563, and FTB 3843, all estates use "ESTA" and all trusts use "TRUS." Name control follows the estate's or trust's FEIN.	
☐ Exception for Form 540-ES and 541-ES only: When estimate payment amount is unknown, leave "Amount of payment" area blank.	ionowa the estates of trusts FEIN.	

<sup>&</sup>lt;sup>1</sup>If your software does not support fiscal year filers, indicate this in your software company's review package cover letter.

<sup>&</sup>lt;sup>2</sup>If your software cannot support the .25-line weight rule, use a 1-point rule. Indicate the use of the 1-point rule in your software company's review package cover letter.

# Guidelines for Business Entity (BE) Scannable Payment Forms/Vouchers

# **Business Entity Entry Instructions**

- All taxpayer data must print in Courier New 12-point font, not bold.
- · Alpha characters must be in upper case.
- Entity ID Number field must be one of the following:
  - O Forms 100-ES, FTB 3539, 3586 and 3893
    - Corporation number Numeric, 7 or 12 digits, no preceding alpha character or dashes, spaces, or punctuation; includes leading zeros (e.g., "1234567" or "202212345678").
    - SOS File Number If an LLC elects to be taxed as a corporation, enter SOS number. Numeric, 12 digits. If less than 12 digits, proceed with zeros. If not available, zero fill (e.g., "00000000000").
  - Forms FTB 3538 and 3587
    - FEIN Numeric, 10 digits, includes hyphen (-) (e.g., "12-3456789" or "00-0000000").
  - O Forms FTB 3522, 3536, 3537 and 3588
    - SOS File Number Numeric, 12 digits. If less than 12 digits, proceed with zeros. If not available, zero fill (e.g., "00000000000").
  - When the entity has applied for or does not have an Entity ID Number, enter the appropriate number of zeros in the Entity ID Number field. When entering zeros for the FEIN, include the hyphen (i.e., "00-0000000").
- Entity Name Control field must contain the first 4 characters of the corporation, exempt organization, partnership, or LLC name with these exceptions:
  - Spell out ampersand (&) as "AND" if (&) is contained in the first 4 characters of the Entity's name (See Business Entity Information Example 1).
  - Do not space or use symbols or any punctuation, including hyphens (-) and slashes (/) (See Business Entity Information Example 2).
  - Do not use "The" when it is the first word in the Entity's name (See Business Entity Information Example 4).
- Enter Form Type Indicator as:
  - O Forms 100, 100S, and 100W = 1
  - Form 109 = 2
  - $\bigcirc$  Form 199 = 3
  - $\bigcirc$  If more than one form, or no form indicated = 0

**Note:** Refer to the specifications for each business entity form to confirm the applicable Form Type Indicator to program for that form.

- Entity Tax Year Beginning and Ending
  - To help eliminate those instances when a user enters a taxable year ending (TYE) date that is earlier than the taxable year beginning (TYB) date, add an error check that allows user to re-enter the correct TYE.

- Enter Business Entity Name Use business name, as is:
  - The corporation, partnership, or LLC name may contain embedded spaces, hyphens (-), slashes (/), and ampersands (&) (See Business Entity Information Examples 1, 2, and 3).
  - Do not use any other symbols or punctuation in the Business Entity Name field.
- · Address Data:
  - Other than the hyphen (-) and slash (/), use no punctuation or symbols in the Street Address field.
  - Do not use commas or periods to separate address information.
  - Use standard abbreviations for the suffix of the street name. See "Standard Abbreviations."
  - Do not enter suite and suite number/letter in the Street Address field. Enter in the designated "Suite" and "Suite Number" fields. These fields are on the same line as the "Street Address" field. Note: Use these abbreviations in the "Suite" field: STE, RM, FL, BLDG, and UN.
  - Enter Private Mailbox (PMB) and PMB number/letter in the "PMB" and "PMB number/letter" fields. These fields are on the same line as the "Street Address" field. **Do not** hardcode "PMB." "PMB" must print **only** when a user enters a "PMB number/letter." If no "PMB." leave both fields blank.
  - Use the Additional Information field for "Doing Business As" (DBA), "Owner/Representative/ Attention" name, and other supplemental address information only. Other than the slash (/), use no punctuation or symbols in this field.
  - O Military "APO" or "FPO" addresses:
    - Enter "APO" or "FPO" in the first three positions of the City field.
    - Do not enter the name of the city for "APO" and "FPO" addresses. Enter the two-character alpha state code in the State field:

City field	State Code	ZIP Code Range
APO	AA	34000-34099
APO	AE	09000-09999
FPO	AP	96200-96699

- In the State field, use the standard two-character alpha abbreviation for the state or United States possession. See "State or U.S. Possessions."
- The ZIP Code can be 10 digits (includes hyphen "-").

- O If using a foreign address enter the city, foreign country name, foreign province/state/county name, and foreign postal code in the appropriate boxes. Follow the country's practice for entering the province/state/county name and foreign postal code. You may also use the 2-digit Country Abbreviation (See Business Entity Information Example 5).
  Note: Do not combine a United States address together with a foreign address.
- Apply these guidelines, then truncate if the information exceeds the field length.

**Note:** To help eliminate those instances when the City, State, and ZIP Code are entered into the City field, add an error check at the end of the City field for numeric characters.

<b>Business Entity Information Examples:</b>				
Example 1 Corporation:				
202212345678 LPAN 44-1234567 TYB 01-01-2023 TYE 12-31-2023 LP & T CONSULTING SERVICES INCORPORATED B GANGLER 9646 BUTTERFIELD WY RANCHO CORDOVA CA 95670-3720	200412345678	23	FORM 1	
RANCHO CORDOVA CA 95670-3720 (123) 456-7890				
Example 2 Partnership:				
· ·	(123)456-7890	23	FORM 0	
5800 SANTA ANITA AV EL MONTE CA 92102-1230	STE 2			
Example 3 LLC:				
200387654321 GRIM 95-8654321 TYB 00-00-0000 TYE 00-00-0000 GRIMES LLC	(123) 456-7890	23	FORM 0	
4900 W CAMBRIDGE ATLANTA GA 30303				
Example 4 Exempt Organization:				
7777888 LTPL 99-777777 TYB 01-01-2023 TYE 12-31-2023 THE LTP LLC C VEGA	200412345678	23	FORM 0	
4545 BUTTERFLY LN SACRAMENTO CA 95823	PMB 16			
(123) 456-7890				
Example 5 Foreign Address Corporation:				
202212345678 ALLE 98-7654321 TYB 01-01-2023 TYE 12-31-2023 ALL ENGLAND ENTERTAINMENT	199912345678	23	FORM 0	
1963 ABBEY LANE LONDON UK NOTTING HILL (123) 987-6541	W11 2BQ			

# **GUIDELINES FOR BUSINESS ENTITY (BE) SCANNABLE PAYMENT FORMS**

Submitting BE Scannable Payment Forms 100-ES, FTB 3522, 3536, 3537, 3538, 3539, 3586, 3587, 3588 , and 3893 Approval Checklist

All taxpayer data (print lines 51-59) and CTP ID and Document ID (print line 63) are in Courier New 12-point font, not bold.

Entity Data Placement
To get entity data placement approval, submit vouchers that:
<ul> <li>☐ Have all fields in the correct location.</li> <li>☐ Follow "Business Entity Entry Instructions" for BE scannable vouchers.</li> <li>☐ Entity ID Number:</li> </ul>
☐ Give an example of corporation number (Forms 100-ES, FTB 3539, FTB 3586, and FTB 3893). A corporation number is seven or 12 digits (e.g., "1234567" or "202212345678").
☐ Give an example of FEIN (Forms FTB 3538 and FTB 3588). A FEIN is 10 digits including the hypen (e.g., "12-3456789" or "00-0000000").
☐ Give an example of SOS file number, <b>MUST</b> be 12 digits. If less than 12 digits proceed with zeros. <b>IF</b> not available, zero fill. (e.g., "00000000000"). Forms100-ES, FTB 3522, FTB 3536, FTB 3537, FTB 3539, FTB 3586, FTB 3587, and FTB 3893. (e.g., "210412345678").
$\square$ Print an example with the Additional Information field.
☐ Print an example with Foreign Address using the two-digit county abbreviation. (Leave State and ZIP Code blank).
☐ Give an example of Form Type Indicator (i.e., "0," "1," "2," or "3"). (Refer to the specifications for each form to verify the applicable Form Type Indicator to program.)
☐ Give an example of a fiscal year filer [Taxable Year Beginning (TYB) and Taxable Year Ending (TYE)]¹
(e.g., "TYB 02-01-2023" "TYE 01-31-2024").  ☐ Give an example of calendar year filer [Taxable Year Beginning (TYB) and Taxable Year Ending (TYE)]  (e.g., "TYB 01-01-2023" "TYE 12-31-2023").
Print an example with Private Mailbox (PMB) and letter/number. Left align the number/letter if less than 6 characters. <b>Do not hardcode "PMB."</b>
☐ Print an example without Private Mailbox (PMB) and letter/number.
Line Geometry
<ul> <li>□ Bold line at print line 49, prints at position 6 through position 80.</li> <li>□ Bottom registration mark .25-line weight rule at print line 62, prints at position 6 through position 28 and at position 58 through position 80.²</li> </ul>
<ul> <li>☐ Bottom registration mark 2-point rule at print line 62, prints at position 31 through position 35 and at position 51 through position 55.</li> </ul>
☐ Bottom registration mark 2-point vertical rule at print line 62, end at print line 63 at print position 35 (between 35/36) and position 50 (between 50/51).
Anchor Marks
Print three anchor marks on each page.
<ul> <li>☐ Solid, black square that is 3/16 of an inch square.</li> <li>☐ Allow 1/4 of an inch of white space around the anchor marks (Exception: Registration marks on print line 62 can touch</li> </ul>
the bottom anchor marks). □ Top anchor mark on print line 4, at print positions 59-60.
☐ Bottom left anchor mark on print line 63, at print positions 6-7. ☐ Bottom right anchor mark on print line 63, at print positions 79-80.
CTP ID
$\square$ CTP ID prints in print positions 32, 33, and 34 on print line 63.
Document ID String
□ Document ID (Courier New 12-point font) is 7-digits and prints in print positions 40 through 46 on print line 63 (must have four blank spaces before and after the Document ID).
☐ Document ID is correct (i.e., contains correct assigned form number, side/page number, tax year, and source code).

<sup>1</sup>lf your software does not support fiscal year filers, indicate this in your software company's review package cover letter.

<sup>2</sup>lf your software company cannot support the .25-line weight rule, use a 1-point rule. Indicate the use of the 1-point rule in your software company's review package cover letter.