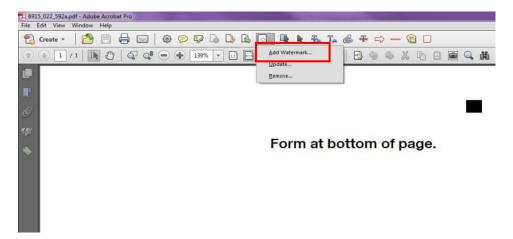
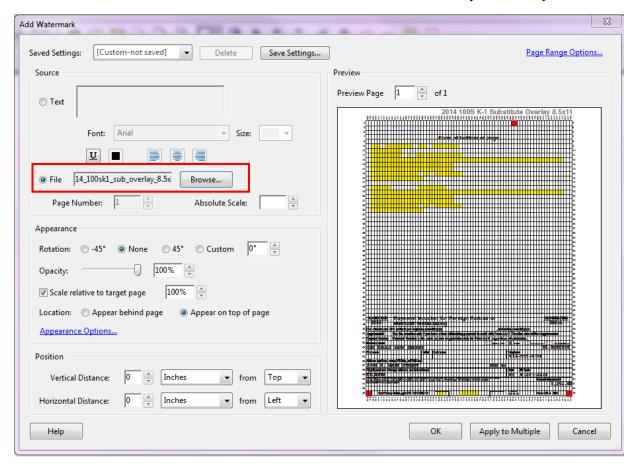
Steps for Placing Transparency Grids on Forms in Acrobat

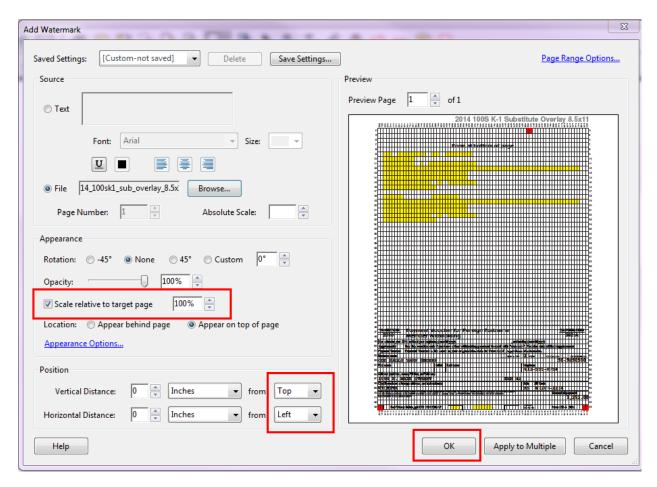
- Open PDF file
- To apply the electronic overlay on the form(s).
 - While in the form click on the Edit Watermark icon (below).
 - Click on Add Watermark



• Under Source, click on from File and Browse, then locate where your overlays are stored.



- Under Appearance, Scale relative to target page: select 100%
- Vertical Alignment: Click drop down box to select: Top
- Horizontal Alignment: Click drop down box to select: Left
- Click OK



- To remove overlay grid:
 - Edit
 - Undo Watermark

